

# SCHEDULED CASTES SUB PLAN 2019-20

GOVERNMENT OF PUNJAB DEPARTMENT OF SOCIAL JUSTICE, EMPOWERMENT AND MINORITIES DIRECTORATE OF SCHEDULED CASTES SUB PLAN

(FOR OFFICAL USE ONLY)

## SCHEDULED CASTES SUB PLAN 2019-20



### GOVERNMENT OF PUNJAB DEPARTMENT OF SOCIAL JUSTICE, EMPOWERMENT AND MINORITIES DIRECTORATE OF SCHEDULED CASTES SUB PLAN

(Website: www.welfarepunjab.gov.in)

#### SCHEDULED CASTES SUB PLAN 2019-20

#### PART-I

#### WRITE UP

	Contents	Page
Chapter - I	Introduction	1-13
Chapter - II	Scheduled Castes Sub Plan	14-28
Chapter - III	Exclusive schemes for Scheduled Castes	29-41
Chapter - IV	Special Central Assistance (SCA) Programme	42-57
Chapter - V	20 Point Programme (SC Families Assisted)	58-60
Chapter - VI	Empowerment of Scheduled Caste Women/Girls	61-63
	SCSP at a Glance	64
	PART-II	
	STATEMENTS	
	Contents	
Statement - I	Subhead-wise Estimates and Expenditure	65
Statement-II	Scheme-wise Estimates and Expenditure	66-96
Statement-III	Physical Targets and Achievements	
Statement-IV	Subhead-wise Allocation, Expenditure, Achievements and Physical Targets (SCA)	
Statement-V	Scheme-wise Allocation and Expenditure (SCA)	102-104
Statement-VI	Physical Targets and Achievements (SCA)	105-106
Statement-VII	20 Point Programme (SC families assisted)	107-109
Statement- VIII	Scheme-wise Estimates and Expenditure (Women Component)	110-113
Statement- IX	Schemes Having SCSP Component from 50% to less than 100%	114-120
Statement- X	Exclusive schemes meant for benefit of Scheduled Castes	121-122
	PART-III	
	BASIC DATA FOR SCs IN PUNJAB	123-140
	PART-IV	
	GUIDELINES AND NOTIFICATIONS	141-168

# PART – I WRITE UP

#### CHAPTER – I

#### INTRODUCTION

As per Census-2011, the State of Punjab, has the highest percentage of SC population amongst all the States of the Country. The SC population in the State is 88.60 lac which is 31.94% of the total population (277.43 lac) of the State as against 16.6% SC population of the Country. Punjab accounts for 2.3% of total population and 4.3% of SC population of the Country. The decennial growth rate of SC population in the State during the period (2001-2011) was 26.06% as compared to 13.89% for the State as a whole.

**1.2** The SC population in the State is predominantly rural by residence. As per Census 2011, 73.33% SC people live in the rural area, whereas, 26.67% SC people reside in the urban area of the State. Out of the 22 districts, 14 districts in Punjab have 30% or more SC population. These districts are Saheed Bhagat Singh Nagar (42.51%), Sri Muktsar Sahib (42.31%), Firozpur including Fazilka (42.17%), Jalandhar (38.95%), Faridkot (38.92%), Moga (36.50%), Hoshiarpur (35.14%), Kapurthala (33.94%), Tarn Taran (33.71%), Mansa (33.63%), Bathinda (32.44%), Barnala (32.24%), Fatehgarh Sahib (32.07%) and Amritsar (30.95%).

**1.3** As per Census-2011, literacy rate among SCs is 64.81% as compared to total literacy rate of 75.84% of the State and 73.00% of the Country as a whole. The female literacy rate of SCs at 58.39% of the State also lags behind that of total 70.73% of the State. However, it is better than the SC female literacy rate at 56.46% of the Country. The SC male literacy rate at 70.66% of the State is also lower than the total male literacy rate of 80.44% of the State.

**1.4** The Gross Enrolment Ratio (GER) (2015-16) for SC students in Punjab Schools is higher upto Elementary Level (103.28%) but lower at Secondary (86.74%) and Higher Secondary (60.51%) levels than the GER (2015-16) for total students vis-à-vis respective levels. As regards Annual Average Drop-out Rate (2014-15) for SC students in Punjab Schools, the

situation is entirely reverse as this rate is lower upto Elementary Level (1.70) but higher at Secondary (12.88) and Class XI-XII (9.96) levels than the Annual Average Drop-out Rate (2014-15) for total students vis-à-vis respective levels.

**1.5** The Gross Enrolment Ratio (GER): 2017-18 in higher education (18-23 years population) in the State for SC students is lower than the state GER for all students and also the national GER for SC students. As per 'All India Survey on Higher Education (2017-18)', published in 2018 by Department of Higher Education, Ministry of Human Resource Development, Gol, the GER in higher education in the State for all students is 30.3% and for Scheduled Caste students is 21.4% as compared to the national GER of 25.8% for all students and national GER of 21.8% for SC students.

**1.6** Out of total SC population, SC labour force constitutes 35.88%, comprising 79.20% and 20.80% main and marginal workers respectively. The majority of these are agricultural labourers or are engaged in low wage and arduous occupation. Out of total 31,79,438 SC workers (main and marginal), 25,03,875 (79%) are male workers and 6,75,563 (21%) are female workers.

**1.7** Out of total 12,168 inhabited villages in the State, 57 villages have 100% SC population and 4,799 (39.44%) villages have 40% or more SC population. 2800 (23.01%) villages have 50% or more SC population. The detail regarding these villages/towns is available on the Website <u>www.welfarepunjab.gov.in</u> under link 'Directorate of SCSP'.

**1.8** As per Census-2011, SC households are 18.67 lac which is 34.51% of total households (54.10 lac) in Punjab State and 4.22% of total 442.27 lac SC households in the Country. Out of total households (54.10 lac), 3.60 lac (6.65%) households are residing in dilapidated houses, including 2.13 lac SC households (59.27%).

**1.9** There are 39 castes in the list of Scheduled Castes (under Article 341 of the Constitution) in the State. As per Census-2011, the caste-wise

population and literacy data of SC community is available at Table-12 and Table-13 respectively, at Part-III of this document.

**1.10** As per Census-2011, there are 6.54 lac disabled persons in the State, out of which 2.33 lac (35.63%) persons belong to SC community that forms 2.63% of the total SC population.

**1.11** As per National Family Health Survey (NFHS-4, 2015-16), the infant mortality rate in Punjab is 29 deaths before the age of one year per 1000 live births, whereas it is 40 deaths per 1000 live births for Scheduled Castes. The infant mortality rate for Scheduled Castes is almost twice as compared with the infant mortality rate for other backward class children (21 deaths per 1000 live births) and for those children who are not from Scheduled Castes or other backward classes (22 deaths per 1000 live births). The prevalence of anaemia (low levels of haemoglobin in the blood) has been found quite high amongst all population groups in Punjab. More than half of women (53.5%) aged between 15-49 years have anaemia and 56.6% children aged between 6-59 months are anaemic, whereas 56.9% Scheduled Caste women and 60% Scheduled Caste children from the same age groups are anaemic.

1.12 As per survey conducted by the Department of Rural Development and Panchayats for rural areas in 2002 and the State Urban Development Agency (SUDA) in urban areas in 2004, out of total 5.23 lac families living below the poverty line, 3.21 lac families (61.38%) belong to Scheduled Castes. Since the lists of these SC BPL families have almost exhausted, after a decade period, the concerned departments/agencies are finding it very difficult to utilize the funds received from GOI/State Govt. for BPL SC families. On the other hand, the Ministry of Rural Development & Panchayats, GOI has not released the list of BPL SCs for the States on the basis of Socio Economic and Caste Census (SECC)-2011 as yet. State Government, on the advice of the Ministry of Social Justice & Empowerment (MoSJE), GoI, has enhanced annual income limit for BPL families covered under SCA Programme from ₹20,000/- to ₹67,649 for rural area and from ₹27,500 to ₹88,756

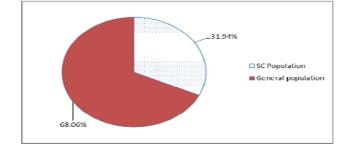
for urban area (for bankable and non bankable schemes), on the basis of the figures regarding per capita income of the States released by the erstwhile Planning Commission in June, 2014.

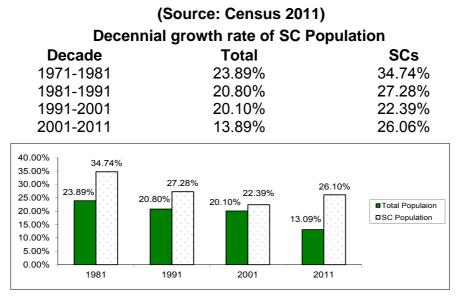
**1.13** As per Agricultural Census 2010-11, number of operational holdings with SCs are 63,480 spreading over an area of 1,26,966 hectares comprising 6.02% and 3.20% of the total land holdings and area of the State, respectively. Major bulk (85.54%) of these holdings are unviable being less than the size of 4 hectares.

**1.14** The comparative demographic detail of SCs is given below:-

#### **Scheduled Castes Population**

<b>Total Population :</b>	277.43 lac
SC Population :	88.60 lac (31.94%)
General Population :	188.83 lac (68.06%)

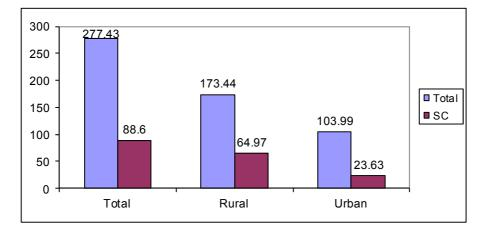




(Source: Census 2011)

Total, F	Rural	and	Urban	SC	population
----------	-------	-----	-------	----	------------

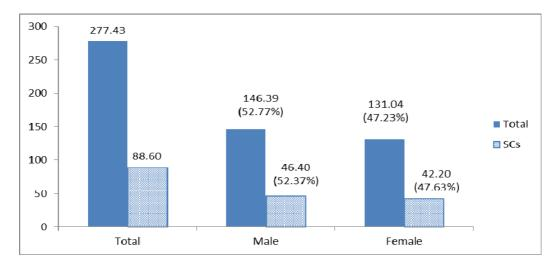
	Total	SCs
Total	277.43 lac	88.60 lac
Rural	173.44 (62.52%)	64.97 (73.33%)
Urban	103.99 (37.48%)	23.63 (26.67%)



(Source: Census 2011)

#### Total and sex-wise SC population

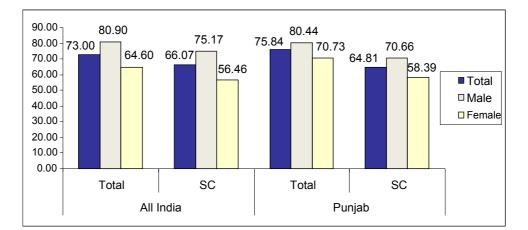
	Total	SCs
Total	277.43 lac	88.60 lac
Male	146.39 (52.77%)	46.40 (52.37%)
Female	131.04 (47.23%)	42.20 (47.63%)



(Source: Census 2011)

	All India		Pur	njab
	Total	SCs	Total	SCs
Total	73.00	66.07	75.84	64.81
Male	80.90	75.17	80.44	70.66
Female	64.60	56.46	70.73	58.39

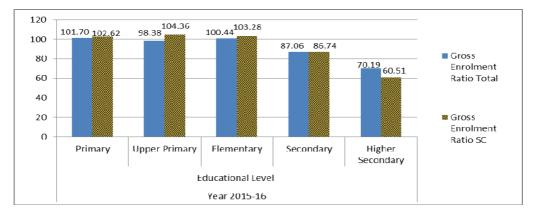
Total and sex-wise literacy rate of SC Population (in %age)



(Source: Census 2011)

Gross Enrolment Ratio: (2015-16) by Educational Level (School Education) in Punjab (in %age)

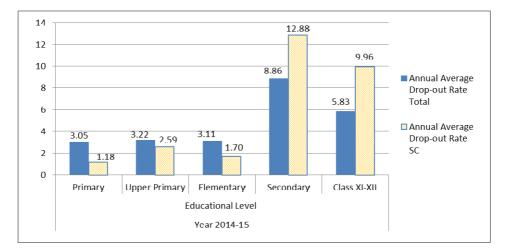
Students	Éducational Level				
	Primary	Upper Primary	Elementary	Secondary	Higher Secondary
Total	101.70	98.38	100.44	87.06	70.19
SC	102.62	104.36	103.28	86.74	60.51



{Source: Educational Statistics At A Glance - 2018, Department of School Education and Literacy, Ministry of Human Resource Development, Gol}

Students	Educational Level				
	Primary Upper Elementary Secondary Class XI-XII Primary				
Total	3.05	3.22	3.11	8.86	5.83
SC	1.18	2.59	1.70	12.88	9.96

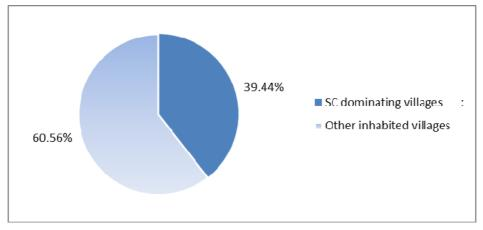
Annual Average Dropout Rate by Educational Level (School Education) in Punjab



#### {Source: School Education in India (Flash Statistics), District Information System for Education (DISE) 2015-16}

#### **SC** Dominating Villages

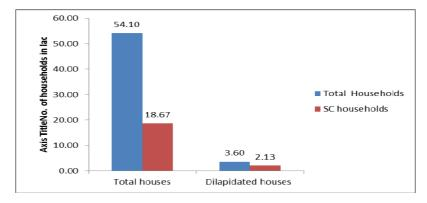
Total inhabited villages :	12168
SC dominating villages :	4799 (39.44%)
(with 40% and more SC population )	
Other inhabited villages :	7369 (60.56%)



(Source: Census 2011)

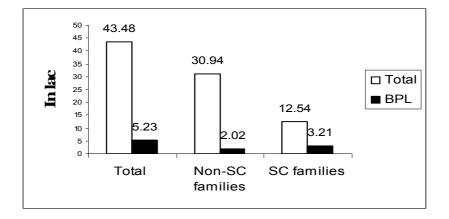
#### Total households vis-à-vis SC households (In lac)

	Total Households	SC households
Total houses	54.10	18.67 (34.51%)
<b>Dilapidated houses</b>	3.60	2.13 (59.27%)



(Source: Census 2011)

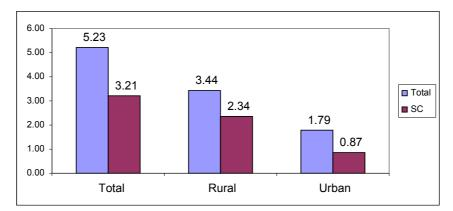
	Total *	BPL <sup>@</sup>
Total	43.48*	5.23 <sup>@</sup>
SC families	12.54	3.21 (61.38%)
Non-SC families	30.94	2.02 (38.62%)



(Source: \*Census 2001, <sup>@</sup> Rural Development Department 2002 and SUDA 2004, Punjab)

	Total	SCs
Total	5.23	3.21
Rural	3.44	2.34
Urban	1.79	0.87

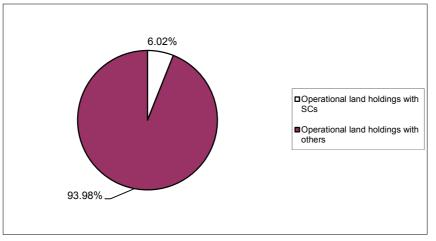




(Source: Rural Development Department 2002 and SUDA 2004, Punjab)

#### **Operational land holdings with SCs**

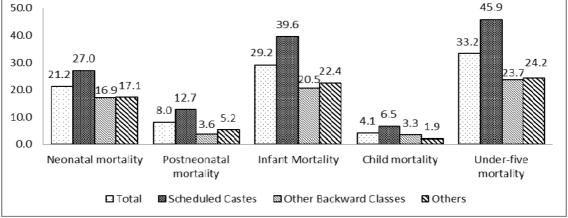
Total Operational land holdings	10,53,000
Operational land holdings with SCs	63,480 (6.02%)
Operational land holdings with others	9,89,520 (93.98%)



(Source: Agricultural Census 2010-11)

Background Characteristics	Neonatal mortality	Postneonatal mortality	Infant Mortality	Child mortality	Under-five mortality
1	2	3	4	5	6
Total	21.2	8.0	29.2	4.1	33.2
Scheduled Castes	27.0	12.7	39.6	6.5	45.9
Other Backward Classes	16.9	3.6	20.5	3.3	23.7
Others	17.1	5.2	22.4	1.9	24.2



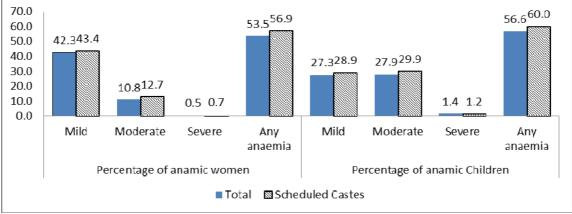


<sup>(</sup>Source: NFHS-4, 2015-16, Punjab)



	Percentage of anamic women (age 15-49 years)			Percentage of anamic Children (Age 6-59 months)				
Background characteristics			Mild (10.0- 10.9 g/dl)	Moderate (7.0-9.9 g/dl)	Severe (<7.0 g/dl)	Any anaemia (<11.0 g/dl)		
1	2	3	4	5	6	7	8	9
Total	42.3	10.8	0.5	53.5	27.3	27.9	1.4	56.6
Scheduled Castes	43.4	12.7	0.7	56.9	28.9	29.9	1.2	60.0

(Haemoglobin Level in g/dl: grams/deciliter)



(Source: NFHS-4, 2015-16, Punjab)

#### **Initiatives for Development of Scheduled Castes**

**1.15** Scheduled Castes are the disadvantaged section of the society due to socio-economic exploitation and isolation since a long time. Article 46 of our Constitution describes that "the State shall promote with special care, the education and economic interests of the weaker sections of the people, and in particular of the Scheduled Castes and Scheduled Tribes and shall protect them from social injustice and all forms of exploitation". Protection of Civil Rights (PCR) Act, 1955 & Prevention of Atrocities (POA) Act, 1989 – have been enacted for protection of SCs from social discrimination like untouchability, exploitation and atrocities. There is a statutory Commission viz. National Commission for Scheduled Castes that has an important role in safeguarding the rights and interests of the SCs. Punjab State Commission for Scheduled Castes was also constituted on 16.2.2004 under 'The Punjab State Commission for Scheduled Castes in the State of Punjab.

**1.16** During the first four Five Year Plans the strategy followed for the development of SCs was removal of untouchability (PCR Act, 1955), improving social status by providing them educational and economic opportunities, subsidised housing, various agricultural programmes, financial assistance through Finance Corporations, 20-Point Programme to improve their living conditions which was mainly welfare oriented. In spite of constitutional safeguards, directives and a number of legislative and executive measures taken by the Ministry of Social Justice and Empowerment, Govt. of India and the State Governments, the condition of Scheduled Castes did not improve much during the period prior to Sixth Five Year Plan (1980-85) mainly due to lack of economic support. The SC population, therefore, was deprived off the benefits and could not get its due share out of development made under various plan programmes launched by Govt. of India both under the Macro and Micro Plans. In Sixth Five Year Plan (1980-85), a new approach aiming at Rapid Socio-Economic

Development of Scheduled Castes, in consonance with the Directive Principles, was evolved to ensure flow of benefits from the general sectors to these people at least in proportion to the percentage of SC population of the State. Seventh (1985-90) and Eighth Five Year (1992-97) Plans put emphasis on economic development for individual families and groups of families of SCs, liberation of scavengers and provision of employment to the sanitation workers, enactment of the Prevention of Atrocities (POA) Act, 1989 (amended in 2015) and promotion of Voluntary Organizations for training and mobilizing community resources. The Ninth (1997-02) and Tenth Five Year (2002-07) Plans emphasized 'SCs Participation' in the development process through Panchayati Raj Institutions and the strategies adopted are Social Empowerment; Economic Empowerment; Social Justice to accelerate the on-going process of improving the socioeconomic status of the SCs. The Eleventh Five Year (2007-12) Plan brought in the concept of "Inclusive growth" coupled with the benefits of economic reforms to provide benefits to the Scheduled Castes in terms of education, standard of living, health and nutrition. The Twelfth Five Year (2012-17) Plan aimed at reducing vulnerability of the marginal societies and envisaged the effective implementation of Scheduled Castes Sub Plan (SCSP). The 12th Five Year Plan was the last of these plans. NITI Aayog, Gol has chalked out a 'Three Year Action Agenda' (2017-18 to 2019-20) and this period constitutes the last three years of the Fourteenth Finance Commission. The Action Agenda is a part of a longer-term Fifteen-year Vision document and Seven-year Strategy paper. The Action Agenda proposes a path to achieve all-round development of India and its people.

#### Strategy for Development of SCs

**1.17** The strategy was evolved with the broad objective to bring about comprehensive socio-economic and educational development of Scheduled Caste people who are the most marginalized, oppressed and deprived section of our society and constitute nearly one-third of the total population of the State.

Poverty, malnutrition, mortality, unskilled jobs coupled with lack of daily employment are the main areas of concern for the development of SCs. Improvement in the condition of SCs is feasible through increased industrialization by linking the activity/occupation of SC population by providing them technical skills for vocational jobs. This strategy is a combination of the following two important instruments :-

#### I. Scheduled Castes Sub Plan (SCSP)

Scheduled Castes Sub Plan is a flow of funds from the overall Plan Outlay of the State at least in proportion to the percentage of SC population of the State. These funds are utilized for socio, economic and educational development of SC people in the State. To implement the SCSP in a more effective manner, State Cabinet in its meeting held on 20.01.2014 had taken many policy decisions, the detail of which is being explained in para 2.5 and para 2.6 of Chapter-II. The State Government is also making efforts for introduction of new schemes exclusively for SCs and restructuring the existing schemes on the basis of actual needs of Scheduled Castes. The State Government is also in the process of strengthening the Directorate of SCSP so that the work relating to formulation, review, evaluation and monitoring of implementation of SCSP programmes/schemes is done in a more effective manner.

#### II. Special Central Assistance (SCA) to the Scheduled Castes Sub Plan

Special Central Assistance (SCA) to the Scheduled Castes Sub Plan is a 100% grant provided by the Ministry of Social Justice and Empowerment, Govt. of India to the State in lump sum for the economic development of Scheduled Castes families living below the poverty line in the State.

\*\*

#### CHAPTER – II

#### SCHEDULED CASTES SUB PLAN

#### Concept

The concept of Scheduled Castes Sub Plan was envisaged by the erstwhile Planning Commission of India (now NITI Aayog) at the time of formulation of Sixth Five Year Plan (1980-85) with the objective to ensure adequate benefits under SCSP for socio-economic and educational development of Scheduled Castes both in physical and financial terms by providing funds, out of total allocation of the State Plan, at least in proportion to the percentage of SC population in the State. The Commission emphasized that developmental needs and priorities of SCs, because of their historic deprivation, would require even larger proportion of plan outlays than their population percentage. This plan is envisaged to help the poor Scheduled Caste families through composite income generating programmes/schemes by covering all the major occupational groups such as agricultural labourers, small and marginal farmers, share-croppers, fishermen, sweepers and scavengers, unorganised urban labourers living below the poverty line etc. The Scheduled Castes Sub Plan also seeks to improve the living conditions of the Scheduled Castes through provision of drinking water supply, link roads, house-sites, housing improvements, basic minimum services such as primary schools, health centres, veterinary centres, panchayat ghars, community halls, nutrition centres, extension of electricity and common work places/ facility centres, etc in the Scheduled Caste basties under the Minimum Needs Programme to improve their access to social, educational and other community services. Accordingly, efforts are being made by the State Govt. for the socio-economic and educational development of SCs under the Scheduled Castes Sub Plan by introducing new schemes and restructuring the existing schemes on the basis of their felt needs.

#### **Broad Objectives and Strategy**

**2.2** The scope of land based activities for Scheduled Castes in the State is very limited due to small size land holdings. Land being a scarce commodity has a very high price. Therefore, there is hardly any scope to increase the size of holdings of Scheduled Castes. Since, major bulk of these holdings is un-economical, un-viable and also spread over the State and interspersed with the non-SC holdings, the main thrust for the development of Scheduled Castes is, therefore, economic development through education, training, skill development, providing necessary linkages and basic infrastructure development facilities on priority basis in the areas predominantly inhabited by the Scheduled Castes to enable them to settle in employment/self employment ventures. Broad objectives for the socio-economic development of SCs are as follows :-

#### **Objectives**

- i) Conservation of whatever assets, the Scheduled Castes have;
- Updating and/or providing of new skills to improve their employability or productivity;
- iii) Enabling them to acquire special education/technical qualifications and avail existing as well as the newly emerging opportunities etc;
- iv) Economic development through comprehensive and integrated beneficiary oriented programmes for individual/families/group of families for raising their income;
- v) Ensuring minimum wages of agricultural labour, preventing their exploitation by others in any way;
- vi) Basti/cluster oriented schemes to bring about significant and tangible improvement in the working and living conditions in SC inhabitations;
- vii) Substantial reduction in poverty and un-employment;
- viii) Human Resources Development of Scheduled Castes by providing adequate educational and health Services;
- ix) Diversification of occupation, up-gradation of skills and promotion of occupational mobilities to remove disproportionate burden on them in

occupations like agriculture labour and other unpleasant and strenuous works so that human resources are optimally developed and utilized;

- Elimination of layer of exploitive middlemen by providing marketing facilities to ensure better prices of products for artisans and other occupational group;
- xi) Provision of physical and financial security against all types of exploitation and oppression; and
- xii) Doing all what is necessary to tackle and eradicate the social problem i.e. atrocities against the Scheduled Castes.

#### Strategy

- i) Pursuing the indicated objectives, ensuring adequate thrust on economic and educational development of Scheduled Castes;.
- ii) The Scheduled Castes Sub Plan of the State should provide for fully meeting the minimum needs/basic amenities of all the Scheduled Castes habitations with a view to improve their standard of life;
- iii) The Scheduled Castes Sub Plan should also provide for a judicious mix of beneficiary oriented programmes and human resource development for SCs;.
- iv) The schemes taken up should be viable and as far as necessary innovative in a way to diversify Scheduled Castes into newer areas of economic activities;
- v) There should be provision for meeting the backward and forward infrastructure needs;
- vi) The delivery systems have to be effective;
- vii) The organization and association of the beneficiary groups should be given the preference;
- viii) One of the identified gaps has been the need for inculcation a sense of commitment and urgency in the policy making and implementing machinery to fulfilling the objective of development of Scheduled Castes on the desired lines and their integration with the main stream; and
- ix) The Voluntary Agencies/Registered Societies should be suitably associated to supplement the efforts of the State Govt. for the development/upliftment of SCs in the State.

#### **Policy Decisions**

- A separate Directorate i.e. Directorate of Scheduled Castes Sub Plan will be set up under the administrative control of the Welfare Department and made the nodal department for formulation, monitoring and implementation of SCSP/SCA schemes;
- ii) The size of the Scheduled Castes Sub Plan will be determined by the Directorate of SCSP on the basis of scheme-wise SCSP outlays determined in consultation with the concerned Administrative Departments as soon as the scheme wise outlays and size of the State Annual Plan is determined by the Planning Department.
- iii) The Scheduled Castes Sub Plan document will be placed in the legislature along with other budget documents. State budget will be presented after incorporating the SCSP outlays therein.
- iv) SCSP budgeted allocation will be booked under a separate minor head –789-"SCP for SCs" to avoid diversion of SCSP funds to the general sectors;
- A separate sub-head will be opened under the Receipt Head of the State Govt. to avoid diversion of SCA funds and to maintain the accountability of these funds;
- vi) To have the desired impact under the programmes for the Welfare of SCs, cluster-cum-saturation approach will be adopted as far as possible. Thus, the coverage of families should not be in small number spread over large areas in reference to the existing opportunities. The development package offered should be made more comprehensive and viable by covering benefits and facilities available under other schemes also to the identified beneficiaries. This will enable the SC families to consolidate their position and ward off any threat to their security in an effective manner. This will also ensure better provision of common facilities and services and their effective implementation, supervision, monitoring and feed back.
- vii) Setting up and upgradation of educational/health/veterinary institutions, adult education centres, anganwari centres under ICDS, opening of offices of co-operative milk producers society and milk collection centres should be located in or near the vicinity of SC mohallas/ localities. Similarly, basic facilities for the community such as water supply, sewerage, sanitation etc. should be located in the mohalla/villages/towns/blocks predominantly inhabited by SC population

(40% or more) and the entire expenditure on this account should be booked under SCSP although the general population of these areas will also avail these facilities.

- viii) The ADC (Development) in each district will be the Nodal Officer under the overall control of Deputy Commissioner of the concerned district for formulation, implementation, monitoring/review and co-ordination of programmes and schemes falling under the district level SCSP/SCA. The concerned District Welfare Officer will provide necessary secretariat assistance to the ADC (D) as is being done by Deputy E.S.A. in case of district plan schemes.
- ix) The Concerned District Head/ District Welfare Officer will intimate the Welfare Department, the physical targets to be achieved under each SCSP scheme and also specify the area of operation and beneficiaries/families to be covered to enable the Welfare Department to have on the spot checking of the working and implementation of the schemes to see as to whether these schemes are being implemented in the right spirit and beneficiaries covered are genuine.
- x) The District Head of the concerned departments/ District Welfare Officer will supply the monthly, quarterly and annual physical and financial achievements under SCSP/SCA to ADC (Dev.) who in turn will supply the scheme-wise/department-wise consolidated statement for the district in the prescribed proforma to the Director (SCSP)-cum-Joint Secretary, Welfare Department.
- xi) The Heads of Departments concerned with the Decentralised Planning are also required to monitor, supervise and guide the implementation of the district level schemes of their respective departments and to take appropriate measures to ensure that the target fixed for each scheme is achieved.

### Scheduled Castes Sub Plan-Formulation Process and Budgetary Mechanism

#### **Formulation Process**

2.3 As per the detailed guidelines issued by the erstwhile Planning Commission of India (Annexure-I, Annexure-II, Annexure-III and Annexure-IV - available at GOI guidelines link under the section 'Directorate of SCSP' of the departmental website <u>www.welfarepunjab.gov.in</u>) regarding the Scheduled

Castes Sub Plan, the objective of SCSP is to channelize the flow of outlays and benefits from the general sectors of the State Plan for the development of Scheduled Castes at least in proportion to their population both in physical and financial terms. Further, SCSP should be an integral part of the State Annual Plan as well as Five Year Plan by making non-divertible provisions, therein, with the clear objective of bridging the gap in socio-economic and educational development of Scheduled Castes. To fulfill these objectives, Govt. of India has recommended the Action Plan as under:-

- Earmarking of funds for Scheduled Castes Sub Plan from the total State Plan Outlay at least in proportion to SC population to the total population of the State/UT.
- ii) Making the Social Welfare Department/the Department concerned with the welfare and development of SCs as the nodal department for formulation and implementation of SCSP.
- Placing the funds earmarked for SCSP at the disposal of the nodal department concerned which in turn will reallocate these funds to the sectoral departments for implementing the schemes directly relevant to SC development.
- iv) Placing the funds earmarked for SCSP under a separate budget head/sub-head for each development department implementing SCSP. In this connection, it may be noted that the List of Major and Minor Heads of Accounts of States provides that for Scheduled Castes Sub Plan, 789 may be opened as a Minor Head below the functional Major Head/Sub Major Head, wherever necessary.
- v) Secretary Welfare will work as nodal officer with planning powers to reallocate the earmarked SCSP funds to various line departments and implementing agencies.
- vi) Scheduled Castes Sub Plan funds should be non-divertible and nonlapsable.
- vii) Special Central Assistance (SCA) for the SCSP is provided by the Ministry of Social Justice and Empowerment, Govt. of India to the States as a 100% grant to fill up the critical gaps and missing inputs for family-oriented income-generating schemes and supporting infrastructure development with a special focus on BPL SC families. Guidelines issued in this connection should be strictly followed.

#### **Budgetary Mechanism**

**2.4** To implement the Scheduled Castes Sub Plan in a more effective manner in line with the guidelines of the erstwhile Planning Commission of India and the recommendations of the National Commission for Scheduled Castes, implementation of 'Maharashtra Model' for SCSP (Annexure II - available at State Notifications link under the section 'Directorate of SCSP' of the departmental website www.welfarepunjab.gov.in) was approved by the Council of Ministers on 6-3-2003.

**2.5** The Council of Ministers in its meeting held on 20-1-2014 while reviewing the decision of CMM dated 6.3.2003 regarding implementation of 'Maharashtra Model' in the State has taken some policy decisions to implement the SCSP in the State in a more effective manner. A notification in this regard was issued on 10-2-2014 (Annexure-A).To implement the revised guidelines dated 18.06.2014 of Planning Commission (now NITI Ayog) regarding SCSP, partial amendment is made vide Notification dated 04-01-2017(Annexure-B) in the notification dated 10-02-2014.

**2.6** As per notification dated 10.2.2014, the following decisions were taken:-

- i) The SCSP size will be made proportionate to the percentage of SC population of the State out of the total Annual Plan allocation including the non-budgeted allocation on the pattern of the State Annual Plan.
- (ii) (a) The SCSP funds will not be divertible. The funds booked under SCSP can only be diverted by a committee under the Chairmanship of Secretary Welfare with one representative each from the finance and the planning department. No diversion of SCSP funds will be made to the general sector.

(b) SCSP funds will be lapsable on the pattern of the State Annual Plan funds. However, the shortfall in the release of SCSP schemes/ components in any financial year shall be kept in consultation with the ADs after a gap of one financial year and this allocation will be over and above the normal allocation under such schemes/ component (amendment vide notification dated 04-01-2017).

- iii) The department of welfare will be the nodal department for formulation and monitoring of the implementation of SCSP. In case of schemes exclusively meant for SCs, the implementing departments will formulate the schemes in consultation with the welfare department. However, in case of general plan schemes, the implementing departments will consult the welfare department only regarding the SCSP components of those schemes.
- iv) The concerned implementing departments will be fully responsible for proper implementation of SCSP schemes/ components, audit and reconciliation of accounts for these schemes/components from the Accountant General (Audit), Punjab and replies to the Punjab Vidhan Sabha/Public Accounts Committee and any other function which is required to be performed as a head of the department for implementation of plan schemes including the SCSP schemes/ components.
- v) The allocation under SCSP schemes/components included in the SCSP budgeted allocation will continue to be booked in the Minor Head-789-"SCP for SCs" below the major/sub-major head under the respective demand of the concerned implementing departments.
  - a) In case of non beneficiary oriented schemes, a portion equal to SC population (~32%) will be booked under SCSP.
  - b) In case of irrigation and agriculture departments, where SC beneficiaries are substantially less, only half of the portion equal to SC population (~16%) will be booked under SCSP.
  - c) The beneficiary oriented schemes will be further put under two categories. One, where the percentage of SCSP is less than portion equal to SC population (<32%) and the other, where the percentage will be equal or more than the portion equal to SC population (≥32%).
  - d) As per the guidelines of the Planning Commission, the expenditure incurred on the infrastructure created in the villages having 40% or more SC population, can be fully booked under SCSP expenditure. Therefore, under such schemes, 40% allocation will be booked under SCSP.
  - e) The percentages under SCSP schemes/components will be worked out by the welfare department in consultation with the departments based on historical data and future trend within the overall SCSP component determined on the basis of resources finalised by the Planning Commission, GOI/ Finance Department, Punjab.

- vi) The concerned administrative departments will seek the concurrence of the welfare department in accordance with the instructions issued for the clearance of plan schemes by the planning department from time to regarding beneficiary oriented SCSP time the schemes/components, wherein, the direct benefit accrues to the individual or the families belonging to the Scheduled Castes. The identification of beneficiaries oriented schemes/components will be done by the welfare department in consultation with the implementing departments. However, the approval of both the general and Special Component Plan (now SCSP) will be accorded by the Punjab State Planning Board through the usual process being followed for the approval of Five Year/Annual Plans.
- vii) The department of welfare will prepare as many schemes as possible directly benefitting the SC population. The planning department will endeavor to include as many schemes as possible in the Annual Plan with the requisite allocation.
- viii) The department of welfare will enhance/reduce the schemewise/component-wise SCSP allocation in consultation with the departments within the revised plan size indicated by the finance department, Punjab at the time of finalisation of revised estimates/supplementary for the Plan Budget.
- ix) The inclusion/deletion of SCSP schemes/components will be done by the welfare department in consultation with the departments within the revised plan size indicated by the finance department, Punjab at the time of finalisation of revised estimates/supplementary for the Plan Budget.
- x) The prior approval, if required, for any issue relating to formulation of SCSP which is within the purview of the finance department as per Allocation of Business Rules will be obtained.
- xi) The department of welfare, being the nodal department, in case faces any problem in formulation and monitoring the implementation of SCSP, will take necessary action in consultation with the department of planning and the department of finance.

#### Steps taken by the State Government

**2.7** The State Govt. has taken the following steps for effective implementation of SCSP:-

- A separate Directorate i.e. Directorate of Scheduled Castes Sub Plan has been set up under the administrative control of the Welfare Department (now: Department of Social Justice, Empowerment and Minorities) and made the nodal department for formulation and monitoring the implementation of SCSP/SCA schemes;
- ii) The size of the Scheduled Castes Sub Plan is determined by the Directorate of SCSP on the basis of scheme-wise SCSP outlays determined in consultation with the concerned Administrative Departments as soon as the scheme wise outlays and size of the State Annual Plan is determined by the Planning Department.
- iii) The Scheduled Castes Sub Plan document is being placed in the legislature along with other budget documents. State Plan budget is presented after incorporating the SCSP outlays therein.
- iv) SCSP budgeted allocation is being booked under a separate minor head –789-"SCP for SCs" to avoid diversion of SCSP funds to the general sectors;
- A separate sub-head has been opened under the Receipt Head of the State Govt. to avoid diversion of SCA funds and to maintain the accountability of these funds;
- vi) The ADC (Development) in each district has been declared the Nodal Officer under the overall control of Deputy Commissioner of the concerned district for formulation, implementation, monitoring/review and co-ordination of programmes and schemes falling under the district level SCSP/SCA for the respective districts. The concerned District Welfare Officer will provide necessary secretariat assistance to the ADC (D) as is being done by Deputy E.S.A. in case of district plan schemes.
- vii) The Concerned District Head/ District Welfare Officer will intimate the Welfare Department, the physical targets to be achieved under each SCSP scheme and also specify the area of operation and beneficiaries/families to be covered to enable the Welfare Department to have on the spot checking of the working and

implementation of the schemes to see as to whether these schemes are being implemented in the right spirit and beneficiaries covered are genuine.

- viii) Out of total 12,168 inhabited villages in the State, 4799 villages (39.44%) with 40% or more SC population (on the basis of Census 2011) have been identified to provide infrastructure facilities to the SC inhabitations on priority basis;
- ix) State Level, District level and Block level Vigilance and Monitoring Committees have been constituted for review/monitoring of SCSP/SCA schemes at the grass root level (Annexure-C, Annexure-D and Annexure-E)
- x) A Monitoring Cell has been established in the Directorate of SCSP to evaluate the SCSP/SCA schemes on regular basis. This Cell has already done evaluation of SCA schemes implemented during the years 2008-09 to 2013-14 and yearly reports in this regard have already been submitted to the Ministry of Social Justice and Empowerment, GOI. The survey and data compilation work has been completed for preparation of evaluation report of the SCA schemes implemented during the year 2014-15. The report will be sent to the Ministry shortly.

### Size and Performance under the Scheduled Castes Sub Plan since 8<sup>th</sup> Five Year Plan (1992-97)

**2.8** As per guidelines of the erstwhile Planning Commission of India, the size of Scheduled Castes Sub Plan out of the total State Plan outlay should be at least in proportion to the percentage of SC population of the State. However, the size of SCSP remained lower than the percentage of Scheduled Castes population in the State up to 9<sup>th</sup> Five Year Plan period (1997-02). Since 2003-04, the size of SCSP is being made at least in proportionate to the percentage of SC population of the State. The financial performance under the Scheduled Castes Sub Plan during 8<sup>th</sup>, 9<sup>th</sup> and 10<sup>th</sup> Five Year Plan period remained between 46% and 66%. The performance during 11<sup>th</sup> Five Year Plan remained between 52% and 71%. The performance during 12<sup>th</sup> Five Year Plan remained between 67% and 113%. The year-wise detail of performance under

SCSP as compared to the State Plan Outlay since 10<sup>th</sup> Five Year Plan is given as under:-

Year		State Plan			(₹ Cror Scheduled Castes Sub Plan				
Teal	Outlay	Exp.	%age performance	Outlay	%age of SCSP outlay to Annual Plan outlay	Exp.	%age Performance		
1	2	3	4	5	6	7	8		
10 <sup>th</sup> Plan (2002-07)	18657.00	13619.42	73.00	2883.60	15.46	1636.44	56.74		
2002-2003	2793.00	1768.45	63.32	392.33	14.05	172.39	43.94		
2003-2004	2822.00	1587.33	56.25	819.95	29.06	132.30	16.14		
2004-2005	3479.80	1960.93	56.35	886.00	25.46	155.21	17.50		
2005-2006	3550.00	3754.67	105.77	934.62	26.33	444.52	47.56		
2006-2007	4000.00	5751.83	143.80	1154.00	28.85	732.02	63.43		
11 <sup>th</sup> Plan (2007-12)	28923.00	-	-	8718.00	30.14	-	-		
2007-2008	5111.00	5023.96	98.30	1330.00	26.02	749.73	56.37		
2008-2009	6210.00	6925.00	111.51	1792.00	28.86	1235.87	69.00		
2009-2010	8625.00	4974.00	57.66	2488.31	28.85	1316.08	52.89		
2010-2011	9150.00	8325.28	91.00	2640.00	28.85	2319.87	87.87		
2011-2012	11520.00	7457.45	64.73	3323.52	28.85	2095.04	63.03		
12 <sup>th</sup> Plan (2012-17)	92100.00			26570.00	28.85				
2012-13	14000.00	9895.71	70.68	4039.00	28.85	2725.65	67.48		
2013-14	16125.00	11807.88	73.23	4653.00	28.85	3371.74	72.46		
2014-15	20099.82	15030.00	74.78	6432.00	32.00	4320.68	67.17		
2015-16	21173.90	24375.15	115.12	6764.10	31.95	7655.30	113.17		
2016-17	18774.94 (Budgetary)	16006.04 (Budgetary)	85.25	6314.08 (Budgetary)	33.63	4692.29 (Budgetary)	74.31		

**2.9** From the year 2014-15, SCSP has been formulated/implemented as per the following criterion and decision of the CMM dated 20.01.2014, to the

extent possible. While determining the SCSP outlay under various schemes, the following factors/criterion have been taken into account :-

- Actual flow of beneficiaries under the beneficiary oriented
- SC population of the State,
- Enrolment of SC students in the Educational Institutes,
- Reservation policy in Admissions/Services,
- SC dominated villages having 40% or more SC population and
- Agricultural land holding owned by Scheduled Castes.

**2.10** Efforts are being made to further rationalize the SCSP schemes to formulate the new schemes and restructure the existing schemes to the extent possible, as per the felt needs of SC people in consultation with the implementing departments.

#### Scheduled Castes Sub Plan since 2017-18

**2.11** The 12<sup>th</sup> Five Year Plan was the last Five Year Plan. Ministry of Finance, Government of India had issued guidelines on 23.08.2016 to the states for merger of Plan and Non-Plan outlays. Para 66-68 **(Annexure-F)** of the these guidelines relates to "Earmarking of funds for Scheduled Castes Sub Plan (SCSP) and Tribal Sub Plan (TSP)." With the merger of plan and non-plan allocations, the quantum of allocation for schemes will be higher in those cases where non-plan provisions also form part of a scheme or in case where separate non-plan schemes are in existence. To take care of such potential imbalance and ameliorate the problem of unrealistic earmarking of funds for SCSP/TSP, the followings are suggested in the guidelines dated 23-8-2016:-

 the percentage share of SC/ST components of scheme, allocations should not be lower than the level provisioned in Budget estimates of 2015-16 and 2016-17 (average of absolute level of expenditures on SC/ST to the total plan allocation at BE stage) would be considered;

- The exclusion of demands related to complete Department, or specific schemes, therein from such mandatory provision would be specifically spelt out;
- (iii) For the existing schemes, percentage allocation may be reviewed. The percentage earmarking for the allocation may be worked out considering the scope of each of their schemes for such earmarking.
- (iv) With the removal of distinction between Plan and Non Plan, the allocation for SCSP/TSP will need to be based as a certain % of scheme allocations in the identified Demands for Grants. With non plan component inflating the denominator, the actual SC/ST earmarking would need to equal at least average of absolute level of expenditures on SC/ST to the total Plan allocation at BE stage in those years and
- (v) After deciding the list of exclusions, the allocations for SC/ST components will be earmarked from the eligible provisions.

**2.12** In view of the position explained in para 2.11 above and the provisions of the notification dated 10.02.2014, the size of the Scheduled Castes Sub Plan (SCSP) from the year 2017-18 onwards is being determined out of the eligible portion of the development budget segment of the State Budget's Estimates of Expenditure of the relevant year. The detail is as under:-

					( ₹ Crore)		
Year	Estimates of Expenditure	Sch	Scheduled Castes Sub Plan				
	(Eligible portion)	Estimates of SCSP Expenditure (out of Col. 2)	%age of Col.3 to Col. 2	Expenditure	%age Performance Col. 5 to Col. 3		
1	2	3	4	5	6		
2017-18	15133.47	5524.10	36.50	2185.47	39.56		
2018-19	18362.05	5998.79	32.67	4970.38	82.85		
				(Anticipated)	(Anticipated)		

2.13 The size of SCSP for 2019-20 has been pegged at ₹ 6259.94 Crore which is 35.19% of the State Budget's Estimates of Expenditure (eligible portion) of ₹ 17789.47 Crore for 2019-20. The detail is as given below:-

Sr. No.	Particulars	Amount (₹ Crore)
1	State Budget's Estimates of Expenditure 2019-20	20905.14
	for Development Budget segment.	
2	Estimates of Expenditure 2019-20 (Eligible Portion)	17789.47
	for determining SCSP. (Out of 1 above)	
3	Estimates of SCSP Expenditure 2019-20	6259.94
4	Percentage of SCSP (Sr. No. 3 to Sr. No. 2)	35.19

The programme wise break up of estimates of SCSP expenditure for the years 2017-18 to 2019-20, is given below:-

					(₹ Crore)
Sr. No	Programme	SCSP 2017-18	SCSP 2018-19		SCSP 2019-20
		Actual Expenditure		Anticipated Expenditure	
	-		Expenditure		Expenditure
1	2	3	4	5	6
1	Health, Housing & Environmental improvement and other community development Programme.	716.85	2085.89	1446.44	2156.57
2	Social Security Programme	615.93	1045.37	1077.10	1058.68
3	Education, Training and Skill Development Programme	535.95	1324.89	1242.02	1400.57
4	Economic Development Programme	316.74	1542.64	1204.82	1644.12
	Total	2185.47	5998.79	4970.38	6259.94

2.14 During 2019-20, out of SCSP allocation of ₹ 6259.94 crore, the funds amounting to ₹ 2611.12 Crore are likely to be spent as Centre Share under various Centrally Sponsored Schemes. In addition, Special Central Assistance of ₹ 40.00 crore is likely to be utilized under the Central Sector Scheme "Special Central Assistance (SCA) to Scheduled Castes Sub Plan (SCSP)" during 2019-20. Accordingly, total expenditure of ₹ 6299.94 Crore is likely to be incurred under SCSP during 2019-20, including ₹ 845.23 Crore to assist 2.99 lac Scheduled Caste families under Point No. 11(i) of 20 Point Programme.

\*\*

#### **CHAPTER-III**

#### **EXCLUSIVE SCHEMES FOR SCHEDULED CASTES**

State Government is committed for the socio-economic and educational development of SCs in the State. To implement SCSP in a more effective manner, the Council of Ministers in its meeting held on 20.1.2014 had taken many policy decisions. Based on these policy decisions, the Welfare Department vide notification dated 10.02.2014 issued guidelines regarding implementation of SCSP in the State and the point no. (vii) of these guidelines provides that 'the department of Welfare will prepare as many schemes as possible directly benefitting the SC population. The Planning department will endeavor to include as many schemes as possible in the Annual Plan with the requisite allocation'. In view of these guidelines efforts are being made to prepare exclusive schemes for SCs and monitor their proper implementation.

3.2 During the year 2018-19, ₹ 1042.62 crore were allocated for exclusive schemes for Scheduled Castes, out of total size of SCSP ₹ 5998.79 crore. An expenditure of ₹ 623.99 crore is likely to be incurred on such schemes during the year 2018-19.

**3.3** For the year 2019-20, ₹ 1040.94 crore have been allocated for exclusive schemes for Scheduled Castes, out of total size of SCSP ₹ 6259.94 crore. Write up of these schemes is as under :-

#### DAIRY DEVELOPMENT

#### DD-05 Promotion of Dairy Farming as Livelihood for SC Beneficiaries.

#### Approved Outlay-₹100.00 Lac

**3.4** The major chunk of milk comes from backyard dairy units where a few dairy animals are kept mainly by the scheduled castes. They are constrained to increase their income (due to various impediments). The objective of this scheme is to provide technical knowhow and financial assistance to SCs

for setting up dairy units. Under the scheme, two weeks training in dairy techniques is imparted to the target group. In the second stage, a unit of two animals is set up with a loan from banks and subsidy by State Govt. Subsidy @50% of unit cost, subject to ceiling of ₹30,000/- per animal is provided. In addition, ₹ 9000/- (₹4500/-one animal) is spent for the insurance of these animals.

3.5 An expenditure of ₹ 50.00 lac is likely to be incurred during the year 2018-19. An outlay of ₹100.00 lac has been earmarked during 2019-20 to cover 2400 SC persons.

#### **INDUSTRY & MINERAL**

### VSI-23 State scheme for awareness and entrepreneurship development to promote SC/STs under Stand-up India Project.

Approved Outlay – ₹50.00 Lac

3.6 This new scheme has been introduced in the year 2017-18. Entrepreneurship Development is a mean to harness the human and natural resource potential of the State by developing soft as well as hard skills through systematic training. Though over the years education has proved to be the best means for their development, it has not reached the majority of the SC population. Therefore, it has been decided to create awareness about entrepreneurship by conducting Entrepreneurship Awareness Programmes across the State. The objective of the scheme is to build awareness amongst SC youth about alternative options and to increase familiarity with the availability of various support systems, their roles, functions, schemes and incentives and other facilities to the youth to start own Micro Small Medium Enterprises. This programme will also provide knowledge regarding viable projects available in various sectors and will motivate SC youth to consider self employment as their career option. Each programme will be of two days duration and 100 participants will be provided awareness. During the year 2018-19, 150 awareness programmes are likely be organized to provide awareness to 700 SC youth in all districts of the State at an anticipated expenditure of ₹ 25.00 lac. The motivated

candidates can further join Entrepreneurship Development Programme technology based witch will primarily focus training in specific trades like leather, phulkari, sports goods, beauty culture, mobile repair, screen printing, electrician, plumber, tie & dye technology, tractor repair, welding, printing etc.

**3.7** A budget provision of ₹ 50.00 lac has been made during 2019-20 to motivate 15000 SC youths.

#### SOCIAL JUSTICE AND EMPOWERMENT (WELFARE OF SCs)

#### WSC-05(i) Attendance Scholarship to SC Primary Girl Students

Approved Outlay- ₹916.65 Lac

**3.8** With the objective to check the dropout rate among SC girls, at primary level, attendance scholarship  $@ \notin 50/-$  p.m., per student for 10 months in a year is awarded to domicile scheduled caste girls of Punjab subject to the following condition:-

- i) The parents should not have more than five acres of land;
- ii) Their parents /guardians should not be income tax payees and
- iii) Minimum 75% class attendance is required for award of scholarship.

**3.9** An outlay of ₹916.65 lac has been earmarked under the scheme for the year 2019-20 to cover 1.83 lac students.

### WSC-9(i) Ashirwad to SC Girls/widows/divorcee and the daughters of widows at the time of their marriages.

Approved Outlay-₹10000.00 Lac

**3.10** Under this scheme, financial assistance of ₹15,000/- was given to Scheduled Caste girls, daughters of widows of any caste at the time of their marriage and Scheduled Caste widows/divorcees at the time of their re-marriage subject to the following conditions:-

- i. The girls should be 18 years old or above.
- ii. The annual income of the family from all sources should not exceed ₹32,790/-.

- iii. The applicant shall have to submit application for getting financial assistance in the prescribed proforma before or after the 30 days of the marriage of the girl.
- iv. The parents/guardians of the girl should be domicile of Punjab.
- v. The amount of shagun is limited upto two girls of the concerned family under shagun scheme.

**3.11** State Govt. has decided to rename the scheme as Ashirwad. The Ashirwad amount has been enhanced to Rs. 21,000/- w.e.f. July,2017. It has also been decided to transfer the amount of ₹ 21,000/- directly in the Bank Account of the beneficiary through DBT. An expenditure of ₹ 8500.00 lac is likely to be incurred under the scheme during 2018-19 to cover 40,475 beneficiaries. An outlay of ₹10,000.00 lac has been earmarked under the scheme for the year 2019-20 to cover 47,619 SC beneficiaries.

### WSC-12 Construction of building for the Welfare Department at the State Headquarter.

#### Approved Outlay- ₹ 0.02 Lac

**3.12** At present, various wings of the Welfare Department (now: Department of Social Justice, Empowerment and Minorities) i.e. Directorate of Social Justice, Empowerment and Minorities, Directorate of Scheduled Castes Sub Plan, Punjab State Scheduled Castes Finance and Land Development Corporation, Punjab State Commission for Scheduled Castes and Punjab State Backward Classes Commission are housed in the rented buildings and are located at distant Places/ different sectors in Chandigarh and SAS Nagar, Mohali. This causes a lot of inconvenience to the SCs, BCs and minorities communities in approaching the different offices resulting in wastage of time and making them incur unnecessary expenditure which they can't afford. The Department has decided to construct a department Head Quarter building at S.A.S. Nagar (Mohali) near Chandigarh to house all the above said officers in one complex to create a single window system for the services being rendered to these sections of the society. One acre is available with the Punjab Scheduled

Castes Finance and Land Development Corporation in Phase-9 at S.A.S. Nagar, Mohali. The estimated cost for construction of the building is ₹22.00 crore. Modalities of the scheme like funding pattern and requirement of space are being worked out for different wings of the Welfare Department and other departments etc. Nil expenditure is likely to be incurred during 2018-19. A token Provision of ₹ 0.02 lac has been earmarked under the scheme for 2019-20.

#### CS(WSC)-05/01-34 Scholarship for Post Matric Students for Scheduled Castes (100% Gol, over and above committed liability of State Government) (Shifted from Non Plan)

Approved Outlay ₹80,000.00 Lac 3.13 The objective of the Scheme is to provide financial assistance to the scheduled Caste students studying in Post Matriculation or Post Secondary stage to enable them to complete their education. These scholarships are available for students in India. Scholarship is paid to the students whose parents/guardians income from all sources does not exceed ₹ 2.50 per annum. The value of scholarship includes maintenance allowance, provision for students with disabilities, re-imbursement of compulsory non refundable fees, study tour charges, thesis typing/printing charges and book allowance for students pursuing correspondence charges, for complete duration of the course. The rate of scholarship varied from ₹ 230/- to ₹1200/- depending upon the class and course of study. The Govt. of India has merged Book Bank Scheme to SC students studying in Medical. Engineering, Veterinary, Agriculture and Polytechnics etc. in the Post Matric Scholarship to SC Students from year 2003-04. Scholarship is directly transferred by GOI in the bank accounts of the claimant student through DBT system.

An expenditure of ₹ 38818.00 lac is likely to be incurred during
2018-19. An outlay of ₹ 80,000.00 lac has been earmarked under the scheme for
2019-20 to cover approximately 3.41 lac SC students.

#### CS(WSC)-02 Babu Jagjivan Ram Chhatrawas Yojana- Construction of Hostels for SC Girls in Schools & Colleges (100% Gol)

Approved Outlay-₹ 1.00 Lac

**3.15** The objective of the scheme is to provide hostel facilities to SC girl students studying in middle/higher secondary schools, colleges and universities. The maximum number of girls to whom the accommodation is to be provided in each hostel under the scheme should not exceed 100.

#### 3.16 Funding Pattern:

- (i) 100% Central assistance would be provided to the State Governments,
- 90% Central assistance would be provided to NGOs and deemed universities in the private sector, only for expansion of the existing hostel facilities.

**3.17** An expenditure of ₹1.00 lac is likely to be incurred under the scheme during 2018-19. During 2019-20 a token provision of ₹1.00 lac has been earmarked under the scheme.

#### CS(WSC)- Babu Jagjivan Ram Chhatrawas Hostels for SC Boys & Girls in 05/03 Schools & Colleges (50:50) (Gol:GoP Shifted from Non Plan)

#### Approved Outlay - ₹1.00 Lac

**3.18** The objective of the scheme is to attract the implementing agencies for undertaking hostel construction especially for SC girls in order to reduce their drop out rate. Under the scheme, financial assistance is provided both for fresh construction of hostel buildings and for expansion of the existing hostel facilities. The Non-Government Organization (NGOs) and deemed universities in the private sector having good track record will also be eligible for the central assistance under the scheme only for expansion of their existing hostel facilities.

#### 3.19 Funding Pattern

- i) 50% central assistance to State Government on matching share basis.
- ii) 90% central assistance to Central Universities/institutions (remaining 10% cost to be borne by the university/institution

concerned) while for State Universities /Institutions, the central assistance would be 45%, the remaining 55% cost to be borne by the University/institution concerned and the State Government in the ratio of 10:45.

45% central assistance to Non-Government Organisations (NGOs) and deemed universities in the private sector for expansion of their existing hostels (remaining 55% cost to be borne by the agency concerned and the State Government in the ratio of 10:45)

**3.20** An expenditure of ₹1.00 lac is likely to be incurred under the scheme during 2018-19. During 2019-20 a token provision of ₹1.00 lac has been earmarked under the scheme.

#### CS(WSC)-06/10-50 Implementation of Protection of Civil Rights Act-1955 and the Scheduled Castes & the Scheduled Tribes (Prevention of Atrocities Act 1989) (Shifted from Non Plan) (50:50)

Approved Outlay-₹1000.00 lac

3.21 As per 2011 Census, the percentage of Scheduled Castes population (31.94%) is highest in the Country. "Protection of Civil Rights Act, 1955 andthe "The Scheduled Castes and the Scheduled Tribes (Prevention of Atrocities) Act 1989"; have been enacted as Central Act, applicable in all States including the State of Punjab. This scheme was introduced in the year 1986-87 with the aim to remove the untouchability from the grass root level. Under this scheme, encouragement award of ₹50,000/- is given to inter- caste married couples (Wherein one of the spouse belongs to Scheduled Caste), Panchayats/ Voluntary Organizations who work for the overall development of Scheduled Caste are given assistance of ₹25,000/- . Besides, seminars, debates and Mass Lunch are also organized at Block level. Wide publicity of Welfare Schemes including this scheme is also done through advertisement in various news papers and by distribution of Pamphlets/folders etc.

**3.22** Similarly, efforts have been made to minimize atrocities on Scheduled Castes in the State. With the enactment of Prevention of Atrocities

Act, 1989 & Prevention of Atrocity Rules, 1995, the State Govt. has taken effective measures for the prevention of atrocities and to cope with any offence under this Act. An expenditure of ₹730.00 lac is likely to be incurred under the scheme during the year 2018-19. An outlay of ₹1000.00 lac has been earmarked under the scheme for the year 2019-20.

### WSC-01 Share Capital Contribution to PSCFC (State Share 51% &Gol 49%).

Approved Outlay - ₹1889.00 lac

**3.23** Under the scheme, direct loaning is done by Punjab Scheduled Castes Land Development & Finance Corporation (PSCFC) out of its share capital provided by the State Government and Government of India in the ratio of 51.49. The corporation is implementing direct lending scheme, economic venture scheme and the schemes pertaining to the liberation and rehabilitation of scavengers. Besides, the corporation is also utilizing its share capital in varying proportions in various schemes viz, karyana shop, electric shop, handloom, transport vehicles scheme, cloth shop, cycle/scooter repair shop, goat rearing scheme and shoe making being run in collaboration with National Safai Karmcharies Finance and Development Corporation (NSFKDC) and National Handicapped Finance and Development Corporation (NHFDC),

**3.24** An expenditure of ₹1889.00 lac is likely to be incurred under the scheme during 2018-19. During 2019-20, an outlay of 1889.00 lac has been earmarked under the scheme.

### CS(WSC)-04 Pre-Matric scholarship for Scheduled Caste Students Studying in class IXth & Xth (100% GOI)

#### Approved Outlay-₹6484.44lac

**3.25** The objective of the Scheme is to support parents of SC children for education of their wards studying in classes IXth and Xth so that the incidence of dropout, especially in the transition from the elementary to the secondary stage is minimized and to improve participation of SC children in IXth and Xth

classes at the pre-matric stage. This scheme was introduced in the year 2012-13 w.e.f. 1.7.2012.

**3.26** The financial assistance under the scheme is admissible only for study in India and the student will be awarded by the State Government /Union Territory to which the applicant belongs i.e. where he is domiciled.

#### 3.27 Conditions of Eligibility

- I. Student should belong to Scheduled Caste.
- II. His/her Parent/Guardian's income should not exceed ₹2.00 lakh per annum
- III. She/he should not be getting scholarship from any other Centrally funded pre matric scholarship
- IV. She/he should be a regular, full time student studying in a Government School or in a School recognized by Govt. or Central/State Board of Secondary Education.

**3.28** The value of scholarship includes the following for the duration of the course:-

Item	Day Scholars(₹)	Hostellers(₹)
Scholarship for 10 months	150 P.M.	350 P.M
Books and Adhoc Grant	750 P.M	1000 P.M

3.29 An expenditure of ₹6484.44 lac is likely to be incurred during 2018-19. An outlay of ₹6484.44 lac has been earmarked under the scheme for 2019-20.

### CS(WSC)53 Pradhan Mantri Adarash Gram Yojana (PMAGY) in SC villages (50:50) (Gol-GoP) (GOI share includes incentive grant)

Approved Outlay-₹3000.00 lac

**3.30** This programme was launched by Government of India during 2009-10 for integrated development of 1000 villages having more than 50% SC population. The Pilot scheme was taken up in 5 states, which has been extended

to 1500 new SC majority villages in the Country including Punjab. Punjab State has been included in the scheme during 2014-15. There are 2800 villages in Punjab having more that 50% scheduled Caste population. PMAGY aims at to ensure all round integrated development of SC majority villages into model villages. These villages should, interalia, satisfy the following norms:-

- (i) They have all requisite physical and social infrastructure for their socio economic development.
- Disparity between SC and non SC population in terms of common socio economic indicators (e.g. literacy rate, completion rate of elementary education, IMR/MMR, ownership of productive assets, etc.) is eliminated, the indicators are raised to at least the level of the national average and;
  - a) All BPL families, especially those belonging to SCs, have food and livelihood security, and are enabled to cross the poverty line and earn an adequate livelihood.
  - b) All children complete at least eight years of education, and
  - c) Incidence of malnutrition, especially among children and women, is eliminated.
- iii) Untouchability, discrimination, segregation, and atrocities against SCs are eliminated, as are other social evils like discrimination against girls/women, alcoholism and substance (drugs) abuse etc. and all sections of society are able to live with dignity and equality, and in harmony with others.

3.31 Integrated Development of selected villages will be primarily achieved through implementation of existing schemes of central and state governments in a convergent manner. Gap filling funding @ ₹20.00 lac per village will be provided by Government of India (with expectation of a matching grant from State Government ) for meeting special requirements of villages which cannot be met from existing schemes. Besides, incentive grant will also be provided by Central Government. Efforts will also be made to rope in Public Sector undertakings (PSUs) and also private corporate sector in the development

of selected villages and to dovetail their initiatives under Corporate Social Responsibility (CSR) with PMAGY).

**3.32** In the first stage, total 100 villages (50 villages each of Sri Mukatsar Sahib district and Hoshiarpur district) were selected during 2015-16 and the development works in these villages are complete. The development works in these villages have been carried out as per the actual need of the village.

An expenditure of ₹2660.00 Lac is likely to incurred during 2018-19.A budget provision of ₹3000.00 Lac has been made during 2019-20.

#### WSC(D)-01 Construction of Dr.B.R.Ambedkar Bhawans and their operation

Approved Outlay -₹26.00 lac

**3.34** The scheme was started in 1990-91 to commensurate the memory of Dr.B.R. Ambedkar. The state government is setting up Ambedkar Bhawans at each district headquarter. These Bhawans consists of an auditorium hall with seating capacity of 500 seats approximately, meeting hall with seating capacity of 500 seats and a library-cum-research centre. The district wise status of Ambedkar Bhawans is as under:-

- Completed and functional -14 Districts (Fatehgarh Sahib, Sri Muktsar sahib, Faridkot, Gurdaspur, Kapurthala, Roopnagar, Sangrur, Mansa, Bathinda, Moga, Firozpur, Patiala, Shaheed Bhagat Singh Nagar and Ludhiana).
- ii. Incomplete- 3 Districts- (Hoshiarpur, Jalandhar, and Amritsar)
- iii. Work yet to be started in 5 districts- (S.A.S. Nagar, Tarn Taran, Barnala, Fazilka and Pathankot). Land is being acquired in these districts.

**3.35** An expenditure of ₹15.00 lac is likely to be incurred under the scheme during 2018-19. During 2019-20, an outlay of ₹26.00 lac has been earmarked under the scheme.

#### WSC (D)-02 Award to SC Sports Students (6-12 Classes)

Approved Outlay-₹25.00 Lac **3.36** The objective of the scheme is to inculcate the spirit of competition amongst scheduled caste students in the field of sports. The SC students who stand 1<sup>st</sup>, 2<sup>nd</sup> and 3<sup>rd</sup> from 6<sup>th</sup> to 12<sup>th</sup> classes were given awards at the rate of ₹25/- p.m. per students in each educational block. This amount has been enhanced w.e.f. 21-3-2014, as per detail given below :-

Primary Level	₹500 per year for 3 years
Middle Level	₹750 per year for 2 years
Higher secondary Level	₹1000 per year for 2 years

**3.37** Award money is directly transferred in the bank accounts of the claimant student through DBT system.

**3.38** An expenditure of ₹25.00 lac is likely to be incurred under the scheme during 2018-19. During 2018-19, an outlay of ₹25.00 lac has been earmarked under the scheme.

#### WSC-50 Loan waiver scheme for PSCFC

#### Approved Outlay-₹1.00 Lac

**3.39** There are many SC people who are unable to pay back the loan taken from Punjab Scheduled Castes Land Development and Finance Corporation due to various reasons like failure of the venture, death of the borrower or natural calamity etc. It has been decided to waive of the loan of those borrowers whose loan is upto 50,000 (lumpsum) including interest/penalty etc. as on 31.3.2017. The benefit will be given to those borrower who have been declared defaulter on 31.3.2017. The cut off date for calculation of

interest/penalty will be 31.3.2017. Punjab Govt. will reimburse the waived off money to the Corporation and No Objection Certificate will be issued to the borrower only when Punjab Govt. will reimburse the waived off money to the Corporation. In case of those borrowers who have filed any case in Civil Courts against Corporation, the benefit will be given only after he has withdrawn the case. Executive Director of the Corporation will be the final authority if there is any dispute regarding loan waiving and legal jurisdiction will be Chandigarh. An expenditure of ₹2774.80 lac is likely to be incurred under the scheme during 2018-19. During 2019-20, a token provision of ₹1.00 lac has been earmarked under the scheme.

#### INDUSTRIAL TRAINING

### ITI-07 Provision of Free Text Books and Tool Kits to the Scheduled Castes

Approved Outlay -₹ 100.00 Lac

**3.40** Under this scheme, students belonging to scheduled castes are provided theory books and tool kits at the time of admission. After the completion of training, they will keep the theory books and tool kits with them so that they are able to set up their own venture.

**3.41** An expenditure of ₹100.00 lac is likely to be incurred under the scheme during 2018-19. During 2019-20, an outlay of ₹100.00 lac has been earmarked under the scheme.

**3.42** The detail of various schemes/programmes to be implemented exclusively for SCs in the year 2019-20 is given at Statement X.

\*\*

41

#### **CHAPTER IV**

#### SPECIAL CENTRAL ASSISTANCE (SCA) PROGRAMME

#### Concept

The Ministry of Social Justice and Empowerment, Government of India had launched a Central Sector Scheme "Special Central Assistance (SCA) to Scheduled Castes Sub Plan (SCSP)" in the year 1979-80. Special Central Assistance is an additive to the Scheduled Castes Sub Plan of the State and is not linked to any particular programme or scheme. Under this programme, a lumpsum amount is released to the States and formulation of schemes and schematic allocation is done by the States. State Governments have been given full flexibility to formulate the SCA schemes and schematic allocation at their own level keeping in view the felt needs of SC people which may vary from State to State and even from District to District within the State. SCA should be used in an integrated, optimal and cost effective manner in conjunction with the flow of outlays/ benefits from various sources of the State or to be in conjunction with the Scheduled Castes Sub Plan of the State mainly for income generating schemes for SCs living below the poverty line.

#### Criteria for allocation of SCA to the States

**4.2** The criteria for allocation of Special Central Assistance to the States is as under:-

i)	On the basis of SC population of the State	40%
ii)	On the basis of Relative backwardness of the State (Inverse of State's per capita domestic product)	10%
iii)	On the basis of the percentage of SC families in the State covered by the composite economic development programmes in the Plan to enable them to cross the poverty line.	25%
iv)	On the basis of Scheduled Castes Sub Plan to the Annual Plan as compared to the SC population percentage in the State.	25%

**4.3** As per guidelines, out of the total SCA released to the States, upto 10% can be utilized for infrastructure development programmes in the villages having 50% or more SC population, at least 10% on skill development training programmes for SCs and 3% for supervision, monitoring and evaluation of economic development schemes implemented with the support of SCA funds. Rest of the amount can be utilized for self employment ventures for which subsidy to the extent of ₹ 10,000/- is permissible. However in case of Skill Development the training fee will be charged on basis of per hour rates notified and amended from time to time by Ministry of Skill Development and Entrepreneurship, Govt. of India.

**4.4** The detailed guidelines issued by the Ministry of Social Justice and Empowerment from time to time regarding utilisation of Special Central Assistance and guidelines for Skill Development Programmes are available at the website of the Department of Social Justice, Empowerment and Minorities i.e. www.welfarepunjab.gov.in under section "Directorate of SCSP" and link "GOI guidelines".

Year	Opening balance	SCA released by GOI	Total SCA available (Col 2+Col 3)	SCA utilized (out of Col 4)	Un-spent balance (Col 4 - Col 5)	Physical achievement (Beneficiaries) (against Col. 5)
1	2	3	4	5	6	7
11 <sup>th</sup> Five Ye	ear Plan (2007	/-12)				
2007-08	1328.92	375.85	1704.77	1003.25	701.52	12,006
2008-09	701.52	1004.07	1705.59	717.62	987.97	6,996
2009-10	987.97	1075.88	2063.85	555.67	1508.18	5688
2010-11	1508.18	1362.33	2870.51	1057.13	1813.38	11273
2011-12	1813.38	-	1813.38	473.36	1340.02	7075
12 <sup>th</sup> Five Ye	ear Plan (2012	-17)				
2012-13	1340.02	-	1340.02	425.41	914.61	10416
2013-14	914.61	-	914.61	440.48	474.13	7841
2014-15	474.13		474.13	474.13	-	7274
2015-16	-	2708.95	2708.95	1313.13	1395.82	14863
2016-17	1395.82	5239.94	6635.76	1224.57	5411.19	12185

Status of SCA received from GOI and utilised by the State Govt. since 11<sup>th</sup> Five Year Plan (2007-2012)

(₹ lac)

Year	Opening balance	SCA released by GOI	Total SCA available (Col 2+Col 3)	SCA utilized (out of Col 4)	Un-spent balance (Col 4 - Col 5)	Physical achievement (Beneficiaries) (against Col. 5)
1	2	3	4	5	6	7
2017-18	5411.19	-	5411.19	553.33	4857.86	6995
2018-19	4857.86	-	4857.86	4857.86 (anticipated)	3987.74	6229

4.5 An allocation of ₹ 40.00 Crore has been earmarked during 2019-20 to cover 38,426 beneficiaries under various Skill Development/ Subsidy Schemes and 50 SC dominated villages having 50% or more SC population for infrastructure development. Also 1000 awareness camps in dairy development activities will be organized in the villages having 50% or more SC population.

**4.6** The department wise and scheme wise detail regarding financial and physical achievements during 2017-18 and 2018-19 and financial and physical Action Plan for 2019-20 is given in the Statements IV, V & VI.

## 4.7 Steps Taken for effective implementation of SCA programme(i) Constitution of District Level Scrutiny Committee

State Govt. has constituted a District Level Scrutiny Committee on 15-05-2015 for scrutinizing the proposals received from Non Government Organisations (NGOs) under Special Central Assistance & Plan scheme PM 06-"Assistance to NGOs". This committee has been constituted under the Chairmanship of the Additional Deputy Commissioner (Dev.) of the concerned district. The concerned District Welfare Officer is the member secretary of the Committee. The members of the committee are District Head of the concerned department (in case of PM 06 scheme), representatives of the mother NGO of the District/SOSVA and the concerned NGO whose proposal is to be considered. The constitution of the committee is given in the **Annexure-G**.

#### (ii) Raising of income limit for training schemes under SCA

Although State Govt. has enhanced the annual income limit for Below Poverty Line families to be covered under SCA (from ₹20,000/- to ₹67649/- for rural areas and from ₹ 27500/- to ₹ 88756/- for urban areas) on

08-10-2015 (**Annexure-H**), yet keeping in view the possibility of less admission in the training schemes, State Govt. has enhanced the income limit for BPL SCs candidates seeking admission in training courses implemented under Special Central Assistance Programme. As per the new criteria, preference will be given to those BPL SC candidates whose family income is ₹67649/- for rural areas and ₹ 88756/- for urban areas. However, if the seats remain vacant under training programmes, the admission will be given to those SC candidates whose family income is ₹ 2.50 lac per annum. The notification issued by the State Govt. is at **Annexure-I**.

Department-wise write up of schemes to be implemented under SCA Programme during 2019-20.

#### I. WELFARE OF SCHEDULED CASTES

#### SCA(SC)-1 Setting up of institutes for training in typing & stenography to below poverty line SCs Approved Outlay -₹ 123.70 Lac

**4.8** Under the Scheme, training in Stenography (Punjabi and English) is being imparted at Stenography Institute at SAS Nagar, (Seating capacity 80) since 1984-1985 to the unemployed below the poverty line SC graduates. Two more training institutes at Firozpur and Patiala were set up in the year 1999 and one training institute at Amritsar in 2002 on the pattern of SAS Nagar Institute. The sanctioned seats in the training institutes set up at Firozpur, Patiala and Amritsar is 50 seats each (25 English and 25 Punjabi). These training Institutes provide shorthand and typing training (Punjabi and English language) to the unemployed BPL SC graduates. These institutes have also been equipped with the facility of computers. The duration of the training is one year. In addition to the free coaching, stipend @ ₹ 1500 per month is paid to each trainee during the training.

**4.9** An amount of ₹ 138.93 lac is likely to be spent to impart training to 150 SC beneficiaries during 2018-19. An allocation of ₹ 123.70 lac has been earmarked for the year 2019-20 to provide training to 180 beneficiaries under the scheme.

#### SCA(SC)-3 Providing of equipment /raw material in 24 Training-cum-Production Centres of Welfare Department

Approved Outlay-₹ 10.00 Lac

4.10 The objective of the scheme is to train SC widows/women and girls living below the poverty line in technical trades so as to enable them to supplement their family income. 24 Training-Cum-Production Centres of different trades were sanctioned in the year 1977-78 i.e. Readymade garments-10, Handloom-5, Canning-3, Plastic goods-1, Leather goods-4, Carpet making-1 are sanctioned. These centres are being supplemented under SCA programme from the year 1994-95. At present only 3 centres are functioning in the State (Readymade garments-2, Handloom-1). 25 trainees are trained in each training centre every year. Duration of the training is one year. Stipend of ₹ 500/- P.M. is provided to the trainees. The items prepared by the trainees during the training period are sold in the market at 10% profit by holding exhibitions on different occasions. The profit money is used as revolving fund for purchase of raw material of the concerned trade. After completion of training, trainees are also provided assistance to take up self-employment in the respective trades. After completion of one batch, the training centres are shifted to other villages preferably SC dominated villages having 50% or more SC population. The concerned village panchayat provides rent free building and also pays the electricity and water charges of the centre running in the village.

An amount of ₹ 7.28 lac is likely to be spent to give stipend to 100SC beneficiaries during 2018-19. An allocation of ₹ 10.00 lac has been earmarked for the year 2019-20.

46

### SCA(SC)-4 Strengthening of 108 Community Centres - providing equipment and raw material

Approved Outlay-₹ 31.50 Lac

**4.12** Under the scheme, one year training in cutting, tailoring and embroidery is provided to the below poverty line women/girls to enable them to be self employed/self dependent. The expenditure on the staff is met from the non-plan budget. Funds required for raw material, repair and maintenance of machinery, free sewing machines to the successful trainee etc. are provided from SCA to strengthen the existing Community Centres opened in the State. At present only 45 community centres are functioning.

**4.13** In each centre 20 BPL SC women/girls are trained every year. A free sewing machine is given to the trained girls after completion of the training so that they are self-employed. The items prepared by the trainees during the training are sold in the market at 10% profit by holding exhibitions on different occasions. The profit money is used as revolving fund for purchase of raw material for the concerned trade. After completion of one batch, the training centres are shifted to other villages preferably SC dominated villages having 50% or more SC population. The concerned village panchayat provides rent free building and also pays the electricity and water charges of the centre running in the village.

An amount of ₹ 31.50 lac is likely to be spent during 2018-19 to provide free sewing machines to trained 760 SC women/girls. An allocation of ₹31.50 lac has been earmarked for the year 2019-20.

### SCA(SC)-10 Creation of infrastructure facilities in the villages having 50% or more SC population.

Approved Outlay-₹ 700.00 Lac

**4.15** As per the guidelines of the Ministry of Social Justice & Empowerment, Govt. of India, 10% of the total SCA released to the States can

be utilized on creating infrastructure in the villages having 50% or more SC population. Under the scheme, infrastructure facilities such as pucca streets, drinking water, drainage, streets lights, community centres, toilets etc. in the villages having 50% or more SC population of the State can be provided.

4.16 An amount of ₹ 500.00 lac is likely to be spent during 2018-19 to provide basic infrastructure facilities in the villages having 50% or more SC population. An allocation of ₹ 700.00 lac has been earmarked for the year 2019-20.

### SCA(SC)-12 Capital Subsidy to PSCFC under bank tie-up loaning programme

Approved Outlay-₹ 500.00 Lac

**4.17** The objective of the scheme is to provide loan through commercial banks to the SC families living below the poverty line for self-employment / ventures. Capital Subsidy @ 50% of the loan amount subject to the maximum of ₹.10,000/- is provided out of SCA. ₹ 500.00 lac are likely to be spent during 2018-19 to provide self employment to 5000 BPL SCs. An allocation of ₹ 500.00 lac has been earmarked under the scheme for the year 2019-20 to cover 5000 SC beneficiaries.

#### SCA(SC)-18 Backend Subsidy incentive for loaning schemes of PSCFC.

Approved Outlay-₹ 21.00 Lac

**4.18** This scheme has been introduced under SCA programme during 2017-18. Under this scheme, subsidy of ₹ 10,000/- will be paid to BPL SCs beneficiaries for loaning schemes of PSCFC. The objective of the scheme is to encourage the BPL SCs for taking loans available under direct lending schemes of PSCFC. Also, the beneficiaries will come out of debt trap. The scheme will also encourage the beneficiaries to timely repay the loan. The backend subsidy

will be paid only if the beneficiary has timely repaid the loan alongwith interest. The scheme will be applicable for the loans taken during the year 2015-16 and afterwards.

**4.19** An amount of ₹ 100.50 Lac is likely to be spent during 2018-19 to provide backend subsidy to 1005 BPL SC beneficiaries. An amount of ₹ 21.00 lac has been earmarked for the year 2019-20 to provide backend subsidy to 210 beneficiaries.

#### II. SCHEDULED CASTES SUB PLAN SCA(SCSP)-1 Formulation/Monitoring/Review and Implementation of SCSP

Approved Outlay-₹ 15.40 Lac

**4.20** The Directorate of Scheduled Castes Sub Plan was set up by the State Govt. in the year 1994 for formulation/monitoring/review and implementation of SCSP/SCA in an effective manner. This Directorate is maintaining the data base of Scheduled Castes in Punjab. For this purpose, a Computer Centre has been set up in the Directorate of SCSP. The basic data of SCs is being uploaded regularly on the website www.welfarepunjab.gov.in. of the Welfare Department. Besides, study tours/training of the officers of the Directorate are proposed to be organized with the objective to update their knowledge and skill in the field of economic planning and SCSP/SCA.

**4.21** An amount of ₹ 14.50 lac is likely to be spent during 2018-19. An allocation of ₹ 15.40 lac has been earmarked under this scheme for the year 2019-20 as per the following details:-

		(₹ lac)
(i)	Computerisation of Directorate of SCSP	14.40
.,		
(ii)	Strengthening of Data Base, Study Tours, Training etc.	1.00
	Total	15.40

### SCA(SCSP)-2 Placing of SCA funds at the disposal of district authorities – (i) Deputy Commissioners.

Approved Outlay-₹ 1927.63 Lac

4.22 It has been observed that the development programmes being implemented for the below poverty line Scheduled Castes in the districts tend to get slow down either because a particular input is not available under the approved schemes or certain sanctions/formalities take a long time due to procedural constraints and the matter is referred to the State Headquarters for final approvals. To expedite the implementation of the programme for economic development of SCs some SCA funds are provided to the Deputy Commissioners on adhoc basis keeping in view the performance of the district(s) and the genuine proposals. This is a demand driven scheme. Deputy Commissioners formulate the schemes for the economic development of below poverty line Scheduled Castes with reference to their occupational pattern as per the felt needs of the concerned district which increases productivity and income from their limited resources. Deputy Commissioners send these proposals to the Directorate of Scheduled Castes Sub Plan for approval and Directorate of SCSP accords necessary sanctions. All the Additional Deputy Commissioners(Dev.) have been declared Drawing and Disbursing Officers of the scheme. The funds are drawn by them from the concerned District Treasury on the basis of the sanction issued by Directorate of SCSP. The funds earmarked under this scheme can also be utilized by Directorate of SCSP at State Level.

**4.23** Presently, District Authorities are providing subsidy items to BPL SCs to make them self employed. The items include power operated spray pumps with safety kits, air compressors and puncture tool kits, rickshaw/rehris, cycle/rickshaws, mobile tea shops, multipurpose rehris etc. Also various training programmes are being run like training in cutting tailoring, phulkari, hand embroidery, beauty parlor, fashion designing, fancy bag manufacturing, welding, AC and fridge repair, two wheeler mechanic, electrician, motor winding, maintenance of invertors and stabilizers, tie and die technology etc. Also as per the guidelines of MoSJE, Gol upto 10% SCA funds are being utilized to provide

50

infrastructure facilities like providing RO water purifier, sports tool kits and furniture in schools situated in villages having 50% and more SC population.

**4.24** From the year 2017-18 all the training programmes have been compulsorily made National Skill Qualification Frame Work (NSQF) compliance as per the guidelines of Ministry of Skill Development, Gol conveyed to the State Government by MoSJE, Gol.

4.25 An amount of ₹ 1965.58 lac is likely to be spent during 2018-19 under the scheme to provide benefit to 19656 beneficiaries. An allocation of ₹1927.63 Lac has been earmarked for the year 2019-20 to provide benefit to 19276 beneficiaries.

### SCA(SCSP)-4 Setting up of a Monitoring Cell in the Directorate of SCSP for the purpose of surveys/studies and evaluation

Approved Outlay-₹ 42.77 Lac

4.26 As per the guidelines of Ministry of Social Justice and Empowerment, Govt. of India with regard to implementation of SCA programme, 3% of the total SCA funds received from Govt. of India can be utilized on staff and infrastructure for proper monitoring of SCA schemes. To know the impact of the Special Central Assistance Programme, the Ministry seeks the information every year about the number of beneficiaries who have crossed the poverty line after availing the benefit of SCA. The survey and evaluation of SCA schemes is conducted after 2-3 years of their implementation. To meet the requirement of the Ministry on year to year basis, a Monitoring Cell was established in the Directorate of Scheduled Castes Sub Plan during 2010-11. The evaluation reports prepared by this Cell for SCA schemes implemented during 2007-08 to 2013-14 have already been sent to the Ministry. The evaluation report for the year 2014-15 has been finalized and is being sent to the Ministry, shortly. During 2019-20, this cell will also start work for monitoring & evaluation of SCA schemes implemented during 2015-16.

4.27 An amount of ₹ 35.60 lac is likely to be spent during 201819. An amount of ₹ 42.77 lac has been earmarked during 2019-20.

#### III. ANIMAL HUSBANDRY

#### SCA(AH)-1 Female buffalo calf rearing

#### Approved Outlay-₹ 51.00 Lac

**4.28** The objective of the scheme is to improve the economic status of the BPL Scheduled Caste landless labourers involved in the Animal Husbandry practices by providing them two young buffalo/cow female calves (about 6 months old) for rearing. When the calves are fully developed, the beneficiaries can sell it in the market or can keep the same for milk production. This would help them to generate additional family income to cross the poverty line. The calves will be selected from the dairy farms around the cities where buffalo/cows of superior genetical potential are available in abundance.

**4.29** Under the scheme, each beneficiary is given one female buffalo/cow calf costing ₹10,000/. De-worming of this calf is done by the Animal Husbandry Department free of cost. An amount of ₹ 51.00 lac is likely to be spent during 2018-19 to provide calves to 500 BPL SC families. An allocation of ₹ 51.00 lac has been earmarked to provide calves to 500 BPL SC beneficiaries under the scheme during 2019-20.

#### SCA(AH)-2 Setting up of Goat/Sheep rearing units

#### Approved Outlay-₹ 50.00 Lac

**4.30** Under the scheme, each identified family will be provided a unit of four goats/sheep kids upto 6 months of age (approximately  $\gtrless$  2500/- per kid). A subsidy @ 50% of total cost of the unit subject to a maximum limit of  $\gtrless$  10,000/- will be provided to each BPL SC family. Deworming of the goats/sheep would be done by the Animal Husbandry Department free of cost.

**4.31** An amount of ₹ 50.00 lac is likely to be spent to provide goat/sheep units to 500 BPL SC families during 2018-19. An allocation of ₹ 50.00 lac has been earmarked under the scheme during 2019-20 to establish 500 goat/sheep rearing units.

### SCA(AH)-6 Supply of Hand Driven Chaff Cutter (Toka Machine) to landless/marginal Scheduled Castes families

Approved Outlay-₹ 40.00 Lac

**4.32** This scheme was introduced during 2013-14 on trial basis. The objective of the scheme is to facilitate the landless and marginal below poverty line Scheduled Caste families by providing them a hand driven chaff cutter at their door step so that they can feed their milch animals properly and easily.

**4.33** The landless agriculture labourers and marginal SC farmers who keep with them milch animals and other livestock for their domestic need collect the green fodder from the fields but have no fodder cutter of their own. They have to go to the land owners/large farmers for cutting their fodder. Under this scheme, each beneficiary will be given a good quality hand driven chaff cutter at a cost of ₹ 6000/-.

**4.34** An amount of ₹ 40.00 lac is likely to be spent during 2018-19 to provide Hand Driven Chaff Cutters (Toka Machine) to 500 BPL SC beneficiaries. During 2019-20, a budget provision of ₹ 40.00 lac has been made to provide chaff cutter to 500 BPL SC beneficiaries.

#### IV. DAIRY DEVELOPMENT

SCA(DD)-3 Capacity building programme for Scheduled Castes milk producers.

Approved Outlay-₹ 68.00 Lac

**4.35** Scheduled Castes people engaged in dairy activities lack the knowledge of latest milk animal management techniques and information about

the different schemes being implemented by the State Govt. for improvement of milk production. Therefore, there is need to reach out to them and help them to provide knowledge at their door steps. This scheme was included during 2016-17 to organize awareness camps in the SC dominated villages (villages having 50% or more SC population) under the supervision of district head of the Dairy Development Department. Expert faculty will be hired for each camp and people will be educated about the latest management practices and govt. schemes for dairy farming/milk production. Printed literature will also be distributed for ready reference of the public.

**4.36** An amount of ₹ 68.00 lac is likely to be spent during 2018-19 to organize 972 awareness camps. An allocation of ₹ 68.00 lac has been earmarked during 2019-20 to organize 1000 awareness camps.

#### V. INDUSTRIES (PUNJAB INFOTECH)

### SCA(INFO)-2 Advanced Diploma in Computer Application, Accounting and Publishing-(Level-4) (New scheme).

#### Approved Outlay- Nil

**4.37** Under this scheme training will be imparted to BPL SCs in Computer Application, Accounting and Publishing etc. The training will be focused on the concepts of computer fundamental, identifying concepts of operating system, use of office automation software, preparation of financial accounting, preparation of account books through accounting package and advance skills on page maker, photo-shop and coral draw. Duration of the course will be 200 hrs.(2 months). The minimum qualification will be intermediate with knowledge of basic computer and internet concepts. Training will be provided in CAL-C centres across the State. Punjab INFOTECH will charge a fee of ₹ 5,000/- per candidate including study material. The detail of the broad syllabus and assessment criteria is as under:-

54

S. No.	Syllabus/Assessment criteria	Total marks	Written	Practical	Viva-voce
1	Knowledge of computer fundamentals and office automation	125	50	50	25
2	Concepts of Financial accounting	125	50	50	25
3	Preparation of account books using accounting package	125	50	50	25
4	Concept of desktop publishing software	125	50	50	25
	Total	500	200	200	100

An amount of ₹ 176.00 lac is likely to be spent during 2018-19 to impart training and provide tablets to 2200 candidates in all the districts of the State. As per proposal of the implementing department, the scheme has been dropped during 2019-20.

### SCA(INFO)-3 Certificate course in office automation (Level-3) (New scheme).

#### Approved Outlay- Nil

**4.38** Under this scheme training will be given to BPL SCs in office automation. Duration of the course will be 80 hrs.(1 months). The minimum qualification will be 12th pass. Training will be provided in CAL-C centres across the State. Training will be imparted in basics of computer, windows, MS Office, Spread sheets, Usage of Internet, Web Browser, Communication & collaboration and making small presentations. Punjab INFOTECH will charge a fee of ₹ 3,000/- per candidate including study material.

**4.39** An amount of ₹ 55.00 lac is likely to be spent during 2018-19 to impart training and provide tablets to 1100 candidates in all the districts of the State. As per proposal of the implementing department, the scheme has been dropped during 2019-20.

### SCA(INFO)-4 Certificate course in Data Entry and Office Automation (Level-IV) (New scheme).

Approved Outlay- ₹198.00 Lac

**4.40** This is new scheme included in SCA programme from the year 2019-20. Under this scheme certificate course in Data Entry and Office Automation will be provided to the BPL SC candidates in CAL-C centres in all the districts of the State. The minimum qualification for admission will be 10+2 in any stream with minimum 50% marks or ITI certificate (1 year) after class 10th with minimum 50% marks in ITI certificate. The training course will be NSQF compliance. The training duration will be 135 hrs. (3 hrs per day) and the same will be completed in two months. The syllabus of the course will be as approved by National Institute of Electronics and Information Technology (NIELIT). The examination and certification will be done by NIELIT. Punjab INFOTECH will charge Rs. 5000/- as training fee per student. As per NSQF guidelines stipend will be paid to the successful candidates @ Rs. 1000/- per month within the district and Rs. 1500/- per month outside the district. Examination fee of Rs. 1000/- per student will also be paid to NIELIT.

An amount of ₹ 198.00 lac has been earmarked during 2019-20 to provide training to 2200 BPL SC candidates across the State.

#### SCA(INFO)-5 Certified Graphic Designer (Level-V) (New scheme).

Approved Outlay- ₹121.00 Lac

**4.41** This is new scheme included in SCA programme from the year 2019-20. Under this scheme Certified Graphic Designer course will be provided to the BPL SC candidates in CAL-C centres in all the districts of the State. The minimum qualification for admission will be 10+2 in any stream. The training course will be NSQF compliance. The training duration will be 80 hrs. (4 hrs per day) and the same will be completed in one month. The syllabus of the course will be as approved by National Institute of Electronics and Information Technology (NIELIT). The examination and certification will be done by NIELIT.

Punjab INFOTECH will charge Rs. 3000/- as training fee per student. As per NSQF guidelines stipend will be paid to the successful candidates @ Rs. 1000/- per month within the district and Rs. 1500/- per month outside the district. Examination fee of Rs. 1000/- per student will also be paid to NIELIT.

An amount of ₹ 121.00 lac has been earmarked during 2019-20 to provide training to 2200 BPL SC candidates across the State.

#### VI. NEW AND RENEWABLE SOURCES OF ENERGY

### SCA(PEDA)-1 Providing LED based solar photovoltaic street lights in villages having 50% or more SC population.

#### Approved Outlay-₹ 100.00 Lac

**4.42** As per the guidelines of the Ministry, upto 10% of the total SCA released to the States can be utilized on creating infrastructure in the villages having 50% or more SC population. The infrastructure includes pucca streets, drinking water, drainage, streets lights, community centres, toilets etc. in the villages having 50% or more SC population.

**4.43** Under this scheme solar photovoltaic street lights will be installed in SC dominated villages. The number of street lights to be installed in each village depends upon the size of the village. These lights will be installed inside the houses of the people. It will be social responsibility of the house owner to operate these lights and inform the department in case of any fault.

4.44 An amount of ₹ 100.00 lac is likely to be spent during 2018-19 to install solar street lights in 38 villages having 100% SC population. An allocation of ₹ 100.00 lacs has been earmarked during 2019-20 under this scheme to provide solar street lights in 50 villages having 50% or more SC population.

\*\*\*\*\*\*

#### CHAPTER - V

#### 20 POINT PROGRAMME (SC Families Assisted)

The 20 Point Programme (TPP) was launched by Government of India in the year 1975. The programme was first revised in 1982 and again in 1986. It was further restructured in 2006, keeping in view the challenges of 21<sup>st</sup> Century with particular reference to the ongoing process of economic reforms, liberalization and globalization of Indian Economy. The programmes /schemes under the TPP-2006 are in harmony with the priorities contained in the National Common Minimum Programme (NCMP). The thrust of TPP-2006 is towards programmes for eradicating of poverty and improving the quality of life of the poor and the under-privileged people all over the country. The programme covers various socio economic aspects like poverty, employment, education, housing, health, agriculture, land reforms, irrigation, drinking water, protection and empowerment of weaker sections, consumer protection, environment, egovernance, etc. This programme is being monitored by the Ministry of Statistics and Programme Implementation, Government of India on the basis of performance report received from the State Governments/UTs and the Central Nodal Ministries.

5.2 The 20 Points further comprises 65 monitorable items which are synonymous with the programmes/schemes being administered by various Ministries/Departments of Government of India and implemented by the State Governments and UTs. The monitoring mechanism became operational w.e.f. April. 2007. The point No. 10 of this programme relates to 'Social Justice, Empowerment and Minorities'. This point consists of 10 items from item No. 33 to item No. 42. The item No. 33 relates to "SC Families Assisted" and is monitored on quarterly basis by the Ministry of Social Justice and Empowerment, Government of India being the concerned Administrative/Nodal Ministry for this item.

58

**5.3** The Ministry of Statistics and Programme Implementation, Government of India in consultation with the Nodal Ministry modified the scope of item No. 33 from the year 2012-13. Under the modified scope, the targets for item No.33 relate to the following two sub-parameters:-

#### Sub-parameter (i)

SC students benefitted under the Post Matric Scholarship Scheme.

#### Sub-parameter (ii)

SC families assisted for income generating activities under:-

- (a) Special Central Assistance (SCA) to Scheduled Castes Sub Plan (SCSP).
- (b) Concessional loan scheme of National Scheduled Castes Finance and Development Corporation (NSFDC).

**5.4** In Punjab State, the Directorate of Scheduled Castes Sub Plan, Department of Social Justice, Empowerment and Minorities, is the nodal department for reporting quarterly progress report regarding item No. 33 -"SC Families Assisted". The sub-parameter wise detail of targets and achievements during the year 2017-18 and Targets and Anticipated Achievements during the year 2018-19 is given as below:-

Sr.	Sub-Parameter	201	17-18	2	2018-19
No.		Targets (No. of SC families assisted)	Achievements (No. of SC families assisted)	Targets (No. of SC families assisted)	Anticipated Achievements (No. of SC families assisted)
1	SC students benefitted under the Post Matric Scholarship Scheme.	3,41,000 (demand driven)	3,96,169	3,41,000	3,41,000
II (a)	SpecialCentralAssistance(SCA)toScheduledCastesSubPlan(SCSP).	44,786	6,749	43,086	36,471
ll (b)	ConcessionalIoanschemeofNationalScheduledCastesFinanceandDevelopmentCorporation (NSFDC).	500	24	500	500
	Total	3,86,286	4,02,942	3,84,566	3,77,971

**5.5** The Ministry of Social Justice & Empowerment, Govt. of India has informed that no targets will be fixed by the Ministry for the parameter (i) i.e. "SC students assisted under post matric scholarship" because this parameter is demand driven. Therefore, the targets for this parameter for the year 2017-18, 2018-19 & 2019-20 have been fixed on the basis of Action Plan of the State Govt. for these years.

**5.6** The sub-parameter-wise detail of targets fixed by the State for item No. 33- "SC Families assisted" under the Point No. 10 of the 20-Point programme for the year 2019-20, is as given below:-

Sr. No.	Sub-Parameter	Physical Targets (No. of SC families assisted)
i	SC students benefitted under the Post	2,60,000
	Matric Scholarship Scheme	(as per action plan)
ii (a)	Special Central Assistance (SCA) to	38,426
	Scheduled Castes Sub Plan (SCSP)	00,120
ii (b)	Concessional loan scheme of National	500
	Scheduled Castes Finance and	
	Development Corporation (NSFDC)	
	Total	2,98,926

**5.7** The scheme-wise outlay and anticipated achievement for the year 2018-19 and targets for the year 2019-20 for item No.33 under the Point No. 10 of the 20-Point programme is given in the STATEMENT-VII.

\*\*\*\*\*

#### **CHAPTER –VI**

#### **EMPOWERMENT OF SCHEDULED CASTE WOMEN/GIRLS**

#### Status of Women in Punjab

The status of women varies from State to State across the Country. Punjab State is acknowledged as one of the States where women's status is quite satisfactory. The State is influenced by the preachings of Gurus and Saints, who had particularly stressed upon the equality of women and preached against child marriages, female foeticide, sati pratha and illiteracy among the women. To empower the Schedule Caste girls/women in the State, various programmes are being implemented/initiated by the State Govt. to uplift their educational, social and economic status.

#### **Educational Status**

**6.2** At present, the State Govt. is implementing various schemes exclusively meant for the upliftment of educational status of SC women/girls like Attendance scholarship to SC primary girl students to encourage them to attend the schools regularly and to minimize the drop-out rate among them. Other schemes for girls are strengthening of girls senior secondary schools and opening of meritorious schools, construction and running of girls hostels in secondary and higher secondary schools, toilets for girls in all schools, attendance scholarships to SC primary girl students, handicapped girl students in rural area. Other programmes, where about 50% allocation is kept to promote educational status of women are Digital education in government schools, Rashtriya Madhyamik Shiksha Abhiyan (RMSA) for universalization of secondary education, Dr. Hargobind Khurana scholarships for brilliant poor students, Sarv Shiksha Abhiyan, Mid Day Meal and coaching of stenography etc.

**6.3** With the result, literacy rate has improved considerably and dropout rate of SC girls has decreased. However, the dropout rate among SC girls as compared to SC boys is still higher upto 5<sup>th</sup> standard, whereas, the dropout rate of boys is higher than girls upto 10<sup>th</sup> standard.

Population- Census 2011	Total	Male	Female
SC Population	88.60 lac	46.40 lac	42.20 lac
SC Literacy rate	64.81%	70.66%	58.39%

Sex wise SC Population and Literacy Rate in the State

Dropout rate of total (boys and girls) vis-a-vis SCs (boys and girls) in the State of Punjab 2010-11 (as on 30-9-2010)

Standard	Total				SCs	
	Total	Boys	Girls	Total	Boys	Girls
Upto 5 <sup>th</sup> class (Class I-V)	9.4	4.4	14.9	22.3	21.7	23.0
Upto 8 <sup>th</sup> class (Class I-VIII)	9.2	5.2	13.7	-	-	-
Upto 10 <sup>th</sup> class (Class I-X)	30.5	30.2	30.7	55.7	57.3	54.0

(Source:- Statistics of School Education, 2010-11 Ministry of HRD, Gol-2014)

#### **Economic Status**

6.4 The data regarding economic status of SC women is not presently available in the State. However, major chunk of SC women workers are engaged in agriculture as labourers and look after their livestock at their home and engaged as household workers. State Govt. is running exclusive training institute for girls "Mai Bhago Armed Forces Preparatory Institute at Mohali" to impart preparatory training to enter in the armed forces. Another state scheme to promote women entrepreneurship under standup India (WISH) is likely to provide impetus to the efforts of the Government for economic development of women in the state. There are some other schemes like National Rural Livelihood Mission, Mahatma Gandhi National Rural Employment Guarantee scheme etc. where more than 50% women are engaged. The State Govt. is also implementing various exclusive programmes for SC women/girls like Fabric painting, Tie & die technology, beauty Parlour, cutting & tailoring, stitching, embroidery, fashion designing etc. for the economic development of SC women. The priority is also given to SC women under various beneficiary oriented economic development programmes such as 'Bank tie-up loaning' and placing of funds at the disposal of District Authorities etc. which are being implemented with the assistance from the State Government and Central Government.

#### **Social Security**

**6.5** In order to inculcate the sense of Social Security among the SC girls/women, the exclusive programmes for SC women/girls like Mai Bhago Vidya Scheme, Scheme for adolescent girls, National Mission for empowerment of women including Pradhan Mantri Matru Vandana Yojana, Ashirwad scheme to SC girls/women/divorcee and daughters of widows at the time of their marriage, Kishori Shakti Yojna, financial assistance to widows and destitute women, women helpline etc. are being implemented by the State Govt.

**6.6** During 2018-19, an amount of ₹ 1393.46 crore is likely to be utilized for the socio-economic and educational development of SC women/girls under SCSP schemes having considerable women component. The estimates of SCSP expenditure 2019-20 include ₹1631.18 crore as women component under significant schemes for the benefit of SC women/girls. The detail of various schemes/programmes for the empowerment of SC women/girls proposed to be implemented in the year 2019-20 is given at Statement - VIII.

\*\*

63

#### SCSP at a Glance

#### SCSP 2018-19

$\triangleright$	Estimates of SCSP Expenditure	₹ 5998.79	Crore
	Anticipated Expenditure	₹ 4970.38	Crore
	Estimates of SCSP Expenditure for schemes exclusively meant for SCs	₹1042.62	Crore
	<ul> <li>Percentage with Estimates of SCSP Expenditure</li> </ul>	17.38%	
$\mathbf{A}$	Anticipated Expenditure on schemes exclusively meant for SCs	₹ 623.99	Crore

#### SCSP 2019-20

۶	Estimates of SCSP Expenditure	₹ 6259.94	Crore
	Estimates of SCSP Expenditure for schemes exclusively meant for SCs	₹ 1040.94	Crore
	<ul> <li>Percentage with Estimates of SCSP Expenditure</li> </ul>	16.63%	
	Women Component	₹1631.18	Crore
	SCSP Consists of :-		
	State Share	₹ 3648.82	Crore
	Centre Share	₹ 2611.12	Crore
	Allocation for assisting SC families (BPL+ Non BPL)	₹ 845.24	Crore
	SC families (BPL+Non BPL) likely to be assisted	2.99	Lac No.
	Allocation for Special Central Assistance	₹ 40.00	Crore
	BPL SC families likely to be assisted	38,426	No.

# PART – II STATEMENTS

#### STATEMENT - I SCHEDULED CASTES SUB PLAN 2019-20 Subhead-wise Estimates and Expenditure

Subnead-wise Estimates and Expenditure (₹Lac)															
Sr.	Sub-head SCSP 2017-18 SCSP 2018-19 Estimates of Expenditure SCSP 201												2019-20		
No.		Actu	ial Expendi	ture	Antici	pated Expen	diture	2019-2	0 (Eligible F	ortion)	Estimates of SCSP Expenditure			Capital Content out	
		CS	SS	Total	CS	SS	Total	CS	SS	Total	CS	SS	Total	of Col.14	
1	2	3	4	5	6	7	8	9	10	11	12	13	14	15	
I	ELIGIBLE ESTIMATES														
1	Agriculture & Horticulture	2675.70	2913.68	5589.38	5999.13	37369.35	43368.48	26339.40	317725.60	344065.00	6146.40	22445.01	28591.41	66.00	
2	Soil & Water Conservation	20.56	114.80	135.36	111.99	405.04	517.03	540.00	6062.00	6602.00	124.95	406.05	531.00	0.00	
3	Animal Husbandry	197.89	129.98	327.87	352.41	359.23	711.64	1088.43	882.97	1971.40	385.25	283.19	668.44	337.07	
4	Dairy Development	0.00	4.48	4.48	0.00	86.75	86.75	0.00	272.00	272.00	0.00	145.50	145.50	0.00	
5	Rural Development	9259.08	2974.94	12234.02	23201.97	8486.37	31688.34	56930.68	82707.78	139638.46	36680.50	36859.59	73540.09	26021.00	
6	Rural Housing	2422.50	0.00	2422.50	6308.37	2640.00	8948.37	7488.00	4992.00	12480.00	5990.40	3993.60	9984.00	0.00	
7	NRI Affairs	0.00	0.00	0.00	0.00	40.00	40.00	0.00	100.00	100.00	0.00		40.00	40.00	
8	Water Resources	0.00	96.84	96.84	581.51	2696.85	3278.36	37162.49	36973.99	74136.48	1926.08	5604.34	7530.42	7530.42	
9	Non Conventional Sources of Energy	0.00	0.00	0.00	0.00	1683.20	1683.20	0.00	10780.00	10780.00	0.00	1134.00	1134.00	1122.00	
10	Industry and Minerals	0.00	0.00	0.00	0.00	81.96	81.96	0.00	701.00	701.00	0.00	258.32	258.32	8.32	
11	Roads and Bridges	0.00	0.00	0.00	3235.00	1330.00	4565.00	39105.00	42336.00	81441.00	2500.00	3800.00	6300.00	6300.00	
12	Science Technology and Environment	0.00	0.00	0.00	0.00	0.50	0.50	0.00	1.00	1.00	0.00	0.50	0.50	0.00	
13	Ecology & Environment	0.00	0.00	0.00	92.48	94.08	186.56	289.00	149.08	438.08	92.16	46.08	138.24	138.24	
14	Secretariat Economic Services	838.97	642.46	1481.43	1177.00	3055.65	4232.65	3560.00	23706.93	27266.93	1139.60	7482.25	8621.85	8042.85	
15	Census Survey & Statistics	0.00	19.08	19.08	0.00	19.40	19.40	0.00	93.87	93.87	0.00	20.37	20.37	0.00	
16	Civil Supplies	0.00	3900.00	3900.00	0.00	2800.00	2800.00	9600.00	6400.00	16000.00	2400.00	3400.00	5800.00	3000.00	
17	General Education	29425.12	34071.49	63496.61	48331.60	84716.64	133048.24	82338.15	195787.92	278126.07	46377.63	86823.40	133201.03	1565.51	
18	Technical Education	714.78	358.35	1073.13	97.28	545.00	642.28	2393.00	692.80	3085.80	765.76	352.32	1118.08	798.08	
19	Sports and Youth Services	0.00	0.00	0.00	0.00	1600.00	1600.00	0.00	6000.00	6000.00	0.00	1920.00	1920.00	320.00	
20	Medical and Public Health	9290.49	12041.77	21332.26		22582.67	41597.99	81629.08	108731.41	190360.49	25460.01	30353.01	55813.02	10804.16	
21	Water Supply & Sanitation	10463.71	13557.79	24021.50	9200.00	12034.36	21234.36	37762.00	57693.00	95455.00	15104.40	23076.40	38180.80	38180.80	
22	Housing	0.00	0.00	0.00	1105.60	265.30	1370.90	158.40	398.20	556.60	158.40	397.70	556.10	0.00	
23	Urban Development	1655.00	0.00	1655.00	19669.28	9408.00	29077.28	75380.00	65127.00	140507.00	16957.40		26416.61	20586.56	
24	Information and Publicity	0.00	229.48	229.48	0.00	1024.01	1024.01	0.00	3500.40	3500.40	0.00	1120.13	1120.13	0.00	
25	Social Justice & Empowerment (Welfare of SCs)	12120.45	10456.75	22577.20	37906.00	24318.16	62224.16	80612.01	23232.10	103844.11	80612.01	23232.10	103844.11	3003.02	
26	Social Security & Welfare	1037.85	52687.39	53725.24	539.90	92878.31	93418.21	9012.60	183122.73	192135.33	4974.40	90855.26	95829.66	640.28	
27	Nutrition	1420.16	1509.48	2929.64	4109.05	4081.88	8190.93	15984.92	9760.94	25745.86	11189.44	6832.66	18022.10	176.40	
28	Labour & Labour Welfare	563.40	699.00	1262.40	722.30	639.32	1361.62	8516.14	14905.94	23422.08	2127.11	4486.50	6613.61	1433.71	
29	Defence Services Welfare	0.00	33.44	33.44	0.00	40.00	40.00	0.00	170.67	170.67	0.00	42.67	42.67	0.00	
30	Home Affairs and Justice	0.00	0.00	0.00	0.00	0.00	0.00	0.00	50.00	50.00	0.00	12.50	12.50	0.00	
	Total - I	82105.66	136441.20	218546.86	181756.19	315282.03	497038.22	575889.30	1203057.33	1778946.63	261111.90	364882.66	625994.56	130114.42	

#### STATEMENT - II SCHEDULED CASTES SUB PLAN 2019-20 Scheme-wise Estimates and Expenditure

Scheme	Sub-head/Scheme	50	CSP 2017-1	•		CSP 2018-1	0	Ectima	tos of Expon	dituro	(₹ Lac) SCSP 2019-20				
Code	Sub-head/scheme	Actual Expenditure				pated Exper	-	Estimates of Expenditure 2019-20 (Eligible Portion)			Estimates of SCSP Expenditure			Capital Content	
ooue		CS	SS	Total	CS	SS	Total	CS	SS	Total	CS	SS SS	Total	out of Col.14	
1	2	3	4	5	6	7	8	9	10	11	12	13	14	15	
· ·				•	•	•		•							
	CROP HUSBANDRY														
	Agriculture														
	CSS-Flagship Scheme														
AGR-06	Rashtriya Krishi Vikas Yojna (RKVY) (60:40)	1492.00	678.68	2170.68	2038.00	1675.00	3713.00	12000.00	8000.00	20000.00	2000.00	1200.00	3200.00	0.00	
	CSS- other Schemes														
AGR-03	Support to State Extension Programme (60:40) (NMAET) (Submission on Agriculture Extension)	348.00	15.00	363.00	670.00	441.00	1111.00	3000.00	2000.00	5000.00	870.00	580.00	1450.00	0.00	
AGR-17	Upgradation of Soil Health Labs under the National Project on Management of Soil Health and Fertility (60:40) (NMSA)	0.00	0.00	0.00	48.80	32.53	81.33	750.00	500.00	1250.00	120.00	90.00	210.00	66.00	
CS(AGR)- 10	National Food Security Mission (NFSM) (60:40)	296.02	0.00	296.02	200.00	160.00	360.00	600.00	400.00	1000.00	150.00	294.00	444.00	0.00	
CS(AGR)- 11	Sub-mission on Agriculture Mechanization (60:40) (NMAET)	240.00	0.00	240.00	1894.00	1422.66	3316.66	6000.00	4000.00	10000.00	1894.00	1422.66	3316.66	0.00	
CS(AGR)- 28	Parampragat Krishi Vikas Yojna (60:40) (NMSA)	0.00	0.00	0.00	191.33	0.00	191.33	360.00	240.00	600.00	60.00	127.55	187.55	0.00	
CS(AGR)- 31	Implementation of Seed Village Programme under National Mission on Agricultural Extension and Technology–NMAET (60:40)	0.00	0.00	0.00	0.00	0.00	0.00	0.00	66.00	66.00	0.00	13.20	13.20	0.00	
AGR-31	Scheme for providing Debt relief to the distressed farmers in the State.	0.00	2220.00	2220.00	0.00	33000.00	33000.00	0.00	300000.00	300000.00	0.00	18000.00	18000.00	0.00	
	Horticulture														
HORT-17	Scheme for development of Mushroom Cultivation	0.00	0.00	0.00	0.00	0.16	0.16	0.00	100.00	100.00	0.00	16.00	16.00	0.00	
	CSS- other Scheme														
HORT-01	National Horticulture Mission (60:40) (MIDH)	299.68	0.00	299.68	957.00	638.00	1595.00	3629.40	2419.60	6049.00	1052.40	701.60	1754.00	0.00	
	Total	2675.70	2913.68	5589.38	5999.13	37369.35	43368.48	26339.40	317725.60	344065.00	6146.40	22445.01	28591.41	66.00	

(₹Lac)

#### STATEMENT - II SCHEDULED CASTES SUB PLAN 2019-20 Scheme-wise Estimates and Expenditure

Scheme	Sub-head/Scheme	SC	CSP 2017-1	8	SCSP 2018-19			Estimat	tes of Exper	nditure	(₹Lac) SCSP 2019-20				
Code		Actual Expenditure			Anticipated Expenditure			2019-20 (Eligible Portion)			Estimates of SCSP Expenditure			Capital Content	
		CS	SS	Total	CS	SS	Total	CS	SS	Total	CS	SS	Total	out of Col.14	
1	2	3	4	5	6	7	8	9	10	11	12	13	14	15	
	SOIL AND WATER CONSERVATION														
SWC-10	Project for judicious use of available water and harvesting of rain water for enhancing irrigation potential in Punjab State (RIDF-XVII) (NABARD) (95:5)	0.00	26.72	26.72	0.00	101.11	101.11	0.00	1.00	1.00	0.00	0.00	0.00	0.00	
SWC-12	Project for laying of Underground Pipeline for irrigation from Sewage Treatment Plants of various Towns/Cities (NABARD-RIDF- XVIII) (95:5)	0.00	9.83	9.83	0.00	6.00	6.00	0.00	1.00	1.00	0.00	0.00	0.00	0.00	
SWC-16	Project for promotion of Micro Irrigation in Punjab (NABARD-RIDF- 20) (95:5)	0.00	25.00	25.00	0.00	90.00	90.00	0.00	1500.00	1500.00	0.00	90.00	90.00	0.00	
SWC-17	Scheme for providing assured irrigation water to the waterlogged areas in the south western districts (NABARD-RIDF-XXI) (95:5)	0.00	42.00	42.00	0.00	92.40	92.40	0.00	2000.00	2000.00	0.00	120.00	120.00	0.00	
SWC-19	Project for laying of Underground Pipeline for irrigation water in canal commands in 11 districts of Punjab (NABARD-RIDF-XXII) (95:5)	0.00	0.00	0.00	0.00	60.00	60.00	0.00	2000.00	2000.00	0.00	120.00	120.00	0.00	
SWC-29	Project for Utilization of treated water from sewerage treatment plant in Punjab (NABARD-RIDF- XXIV) 95.5	0.00	0.00	0.00	0.00	0.12	0.12	0.00	200.00	200.00	0.00	12.00	12.00	0.00	
	CSS- Flagship scheme														
SWC-02	National Mission on Micro Irrigation (60:40) (PMKSY) (per drop more crop)	20.56	11.25	31.81	110.55	54.45	165.00	300.00	200.00	500.00	110.55	54.45	165.00	0.00	

Scheme	Sub-head/Scheme		CSP 2017-18	-		CSP 2018-1			tes of Exper				2019-20	(₹Lac)
Code		Actu	al Expendit	ure	Anticip	pated Expen	diture	2019-20	) (Eligible P	ortion)	Estimates	of SCSP Ex	penditure	Capital Content
		CS	SS	Total	CS	SS	Total	CS	SS	Total	CS	SS	Total	out of Col.14
1	2	3	4	5	6	7	8	9	10	11	12	13	14	15
	Centrally Sponsored Scheme- optional/others													
CS(SWC) 31	Pradhan Mantri Krishi sinchai Yozana for Soil and Water Conservation (60:40) {Clubbed Scheme of CS(SWC) 20, 21, 22 and 23 schemes of SCSP 2017-18}	0.00	0.00	0.00	1.44	0.96	2.40	240.00	160.00	400.00	14.40	9.60	24.00	0.00
	Total	20.56	114.80	135.36	111.99	405.04	517.03	540.00	6062.00	6602.00	124.95	406.05	531.00	0.00
	ANIMAL HUSBANDRY													
AH-07	Upgradation of Veterinary institutions in the State under RIDF- XVII(NABARD) (95:5)	0.00	0.00	0.00	0.00	10.26	10.26	0.00	13.96	13.96	0.00	9.46	9.46	9.46
AH-08	Construction of Civil Infrastructure for Guru Angad Dev Vety. Animal Sciences University (GADVASU) (NABARD) (95:05)	0.00	0.00	0.00	0.00	79.92	79.92	0.00	1.00	1.00	0.00	0.32	0.32	2 0.32
AH-09	Setting up of new Polyclinics and Strengthening of Vety. Institutions in the State under RIDF-XIV Project (NABARD) (90:10)	0.00	0.00	0.00	0.00	0.32	0.32	0.00	1.00	1.00	0.00	0.32	0.32	2 0.32
AH-18	Construction of buildings of tehsil and block level Veterinary Hospitals and other veterinary Hospitals in the State under RIDF-XVIII (NABARD) (95:5)	0.00	0.00	0.00	0.00	64.00	64.00	0.00	150.71	150.71	0.00	48.23	48.23	48.23
	CSS- other Scheme													
AH-01	Assistance to States for control of Animal diseases -Creation of disease free zone (60:40) (VSAH)	0.00	0.00	0.00	96.56	35.38	131.94	183.94	122.63	306.57	90.37	31.26	121.63	115.28
AH-03	Professional Efficiency Development through Strengthening of Punjab Veterinary Council (50:50) (VSAH)	0.00	0.00	0.00	0.16	0.16	0.32	0.74	0.74	1.48	0.24	0.24	0.48	0.00

				_	cheme-wise									(₹Lac)
Scheme	Sub-head/Scheme		CSP 2017-18			CSP 2018-19			ates of Expen			SCSP 2		
Code			al Expenditu	ure		ated Expen	diture		0 (Eligible P	ortion)		of SCSP Exp	penditure	Capital Content out of Col.14
		CS	SS	Total	CS	SS	Total	CS	SS	Total	CS	SS	Total	OUT OF COI. 14
1	2	3	4	5	6	7	8	9	10	11	12	13	14	15
CS(AH)- 06	National Project on Rinderpest Eradication (100% CS) (VSAH)	0.00	0.00	0.00	1.92	0.00	1.92	14.33	0.00	14.33	4.59	0.00	4.59	0.00
CS(AH)- 10	Foot and Mouth Disease Control Programme (60:40) (VSAH)	180.88	119.38	300.26	115.20	76.80	192.00	482.64	321.76	804.40	154.44	102.96	257.40	0.00
CS(AH)- 13	National Control Programme on Brucellosis (60:40) (VSAH)	7.87	5.24	13.11	7.87	5.25	13.12	0.00	0.00	0.00	0.00	0.00	0.00	0.00
CS-(AH) - 19	Peste des Petits Ruminants Control Programme (60:40) (PPR-CD) (VSAH)	9.14	5.36	14.50	2.70	1.80	4.50	26.76	17.84	44.60	8.56	5.71	14.27	0.00
CS(AH)- 21	National Livestock Mission (60:40) NLM	0.00	0.00	0.00	96.00	64.00	160.00	289.48	192.98	482.46	98.08	65.38	163.46	163.46
CS(AH)- 22	National Mission on Micro Bovine Productivity	0.00	0.00	0.00	32.00	21.34	53.34	90.54	60.35	150.89	28.97	19.31	48.28	0.00
	Total	197.89	129.98	327.87	352.41	359.23	711.64	1088.43	882.97	1971.40	385.25	283.19	668.44	337.07
	DAIRY DEVELOPMENT													
DD-02	Provision of essential staff for remaining districts.	0.00	4.48	4.48	0.00	23.75	23.75	0.00	97.00	97.00	0.00	25.00	25.00	0.00
DD-03	Strengthening of Punjab Dairy Development Board	0.00	0.00	0.00	0.00	8.00	8.00	0.00	25.00	25.00	0.00	8.00	8.00	0.00
DD-05	Promotion of Dairy farming as livelihood for SC beneficiaries	0.00	0.00	0.00	0.00	50.00	50.00	0.00	100.00	100.00	0.00	100.00	100.00	0.00
DD-06	Dairy Extension Training and Awareness	0.00	0.00	0.00	0.00	5.00	5.00	0.00	50.00	50.00	0.00	12.50	12.50	0.00
	Total	0.00	4.48	4.48	0.00	86.75	86.75	0.00	272.00	272.00	0.00	145.50	145.50	0.00
	RURAL DEVELOPMENT													
A	Special Programme for Rural Development													
	CSS-Flagship Schemes													
	State Level Scheme													
RDS(S)- 01	Strengthening/ Administration of DRDAs/Zila Parishads (60:40)	215.96	284.71	500.67	225.00	150.00	375.00	2904.00	1936.00	4840.00	726.00	484.00	1210.00	0.00
RDO(S)- 2	Shyama Prasad Mukherji Rurban Mission (60:40)	0.00	0.00	0.00	1080.00	576.00	1656.00	5760.00	3840.00	9600.00	2304.00	1536.00	3840.00	3840.00

Scheme	Sub-head/Scheme	S	CSP 2017-18	8	S	CSP 2018-1	9	Estima	ates of Expen	diture		SCSP 2	2019-20	
Code		Actu	al Expendit	ure	Anticip	ated Expen	diture		0 (Eligible Po		Estimates	of SCSP Ex	penditure	Capital Content
		CS	SS	Total	cs	SS	Total	CS	SS	Total	CS	SS	Total	out of Col.14
1	2	3	4	5	6	7	8	9	10	11	12	13	14	15
	District Level Schemes													
	CSS-Flagship Schemes													
RDS(D)- 07/RDS( D)-02(i)	Integrated Watershed Management Programme (IWMP) (90:10) now Pradhan Mantri Krishi Sinchai Yojana (PMKSY) (60:40)	103.69	69.13	172.82	1263.00	676.67	1939.67	3452.68	2301.78	5754.46	997.82	665.22	1663.04	0.00
RDS(D)- 08	National Rural Livelihood Mission (NRLM) (60:40)	173.25	115.50	288.75	797.00	552.00	1349.00	1753.00	1169.00	2922.00	876.50	584.50	1461.00	0.00
	Sub-Total (A)	492.90	469.34	962.24	3365.00	1954.67	5319.67	13869.68	9246.78	23116.46	4904.32	3269.72	8174.04	3840.00
В	Rural Employment													
	State Level Scheme													
	CSS-Flagship Scheme													
RDE(S)- 01/RDE (S)-02	Mahatama Gandhi National Rural Employment Guarantee Scheme (90:10)	8766.18	2505.60	11271.78	19500.00	6500.00	26000.00	37500.00	12500.00	50000.00	30000.00	10000.00	40000.00	0.00
	Sub-Total (B)	8766.18	2505.60	11271.78	19500.00	6500.00	26000.00	37500.00	12500.00	50000.00	30000.00	10000.00	40000.00	0.00
С	Other Rural Development Programme													
RDO(S)- 18	Construction of Cremation Ground in the villages	0.00	0.00	0.00	0.00	0.00	0.00	0.00	500.00	500.00	0.00	200.00	200.00	200.00
RDO(S)- 30	Mahatma Gandhi Sarbat Vikas Yojna (MGSVY) (Pendu Sarvjan Hitkari)	0.00	0.00	0.00	0.00	31.70	31.70	0.00	250.00	250.00	0.00	85.00	85.00	85.00
RDO(S)- 28	Liquid Waste Management in rural areas.	0.00	0.00	0.00	0.00	0.00	0.00	0.00	5000.00	5000.00	0.00	1600.00	1600.00	1600.00
RDO(S)- 29	Solid Waste Management in rural areas.	0.00	0.00	0.00	0.00	0.00	0.00	0.00	300.00	300.00	0.00	96.00	96.00	96.00
	New Schemes													
CS (RDO- 07)	Rashtriya Gram Swaraj Abhiyan	0.00	0.00	0.00	336.97	0.00	336.97	5561.00	4411.00	9972.00	1776.18	1408.87	3185.05	0.00
	State Funded Schemes													
RDO(S)- 31	Smart Village Campaign	0.00	0.00	0.00	0.00	0.00	0.00	0.00	50000.00	50000.00	0.00	20000.00	20000.00	20000.00
RDO(S)- 32	Restoration of Ecology of Village Pond	0.00	0.00	0.00	0.00	0.00	0.00	0.00	500.00	500.00	0.00	200.00	200.00	200.00
	Sub-Total (C)	0.00	0.00	0.00	336.97	31.70	368.67	5561.00	60961.00	66522.00	1776.18	23589.87	25366.05	22181.00
	Total (A+B+C)	9259.08	2974.94	12234.02	23201.97	8486.37	31688.34	56930.68	82707.78	139638.46	36680.50	36859.59	73540.09	26021.00

Scheme	Sub-head/Scheme		SP 2017-1	-	-	CSP 2018-1	-		ates of Expen		E. C		2019-20	Capital Content
Code			al Expendit			pated Expen		ſ	0 (Eligible P	-		of SCSP Ex		out of Col.14
		CS	SS	Total	CS	SS	Total	CS	SS	Total	CS	SS	Total	
1	2	3	4	5	6	7	8	9	10	11	12	13	14	15
	Rural Housing													
	District Level Scheme													
	CSS-Flagship Scheme													
RDE(S)-	Pardhan Mantri Awaas Yojana(G)													
01	(60:40) Earlier: Indira Awaas	2422.50	0.00	2422.50	6308.37	2640.00	8948.37	7488.00	4992.00	12480.00	5990.40	3993.60	9984.00	0.00
	Yojana													
	Total	2422.50	0.00	2422.50	6308.37	2640.00	8948.37	7488.00	4992.00	12480.00	5990.40	3993.60	9984.00	0.00
	NRI Affairs													
NRI-01	Provision of Matching Share for													
	providing Basic Infrastructure for													
	Community Development in the	0.00	0.00	0.00	0.00	40.00	40.00	0.00	100.00	100.00	0.00	40.00	40.00	40.00
	Rural/Urban Areas through NRI's													
	participation (State:NRI)(50:50)													
	Total	0.00	0.00	0.00	0.00	40.00	40.00	0.00	100.00	100.00	0.00	40.00	40.00	40.00
	Water Resources													
Α	Major and Medium Irrigation													
IR-15	Cleaning & upgradation of Canals	0.00	0.00	0.00	0.00	4.44	4.44	0.00	0.00	0.00	0.00	0.00	0.00	0.00
	(OTACA-2013-14)	0.00	0.00	0.00	0.00	4.44	4.44	0.00	0.00	0.00	0.00	0.00	0.00	0.00
	CSS-Flagship Schemes													
IR -01	Extension of Phase-II of Kandi													
	Canal-from Hoshiarpur to	0.00	38.84	38.84	0.00	0.00	0.00	0.00	1024.00	1024.00	0.00	0.00	0.00	0.00
	Balachaur (AIBP) (25:75) RIDF-	0.00	30.04	30.04	0.00	0.00	0.00	0.00	1024.00	1024.00	0.00	0.00	0.00	0.00
	XVIII (95:5)													
IR -02	Construction of Shahpur Kandi Dam	0.00	0.00	0.00	276.65	45.20	321.85	13526.00	7208.00	20734.00	676.30	110.45	786.75	786.75
	(AIBP)(60:40)	0.00	0.00	0.00	270.05	45.20	521.05	13520.00	7208.00	20734.00	070.30	110.45	780.75	700.75
IR -03/IR -	Rehabilitation of Channel of First													
04	Patiala Feeder and Kotla Branch	0.00	0.00	0.00	39.90	8.10	48.00	0.31	0.75	1.06	0.06	0.00	0.06	0.06
	(AIBP) (25:75)													
IR-	Rehabilitation of Bist Doab Canal													
07(i)/IR-	System (AIBP) (25:75) (RIDF-XIX)	0.00	24.78	24.78	0.00	300.00	300.00	0.00	4000.00	4000.00	0.00	0.00	0.00	0.00
10 (i)	(95:5)													
IR-11	Project for relining of Sirhind Feeder													
	from RD 119700-447927 (AIBP)	0.00	0.00	0.00	30.00	30.00	60.00	3517.50	3482.50	7000.00	352.00	348.50	700.50	700.50
	(75:25) ACA(Top-Up) (RIDF -	0.00	0.00	0.00	30.00	30.00	00.00	3517.50	3402.50	7000.00	352.00	340.50	700.50	700.50
	XVIII)(95:5)													
		T		T		T	T				Т			
15	Feeder from RD 179000-496000	0.00	0.00	0.00	156.00	104.00	260.00	8001.00	18.77	8019.77	801.00	17.77	818.77	818.77
	(AIBP) (75:25)(GoI:Rajasthan)													

														(₹Lac)
Scheme	Sub-head/Scheme		CSP 2017-1		-	CSP 2018-1	-		ates of Exper				2019-20	
Code			al Expendit			ated Expen	diture		0 (Eligible P	,		of SCSP Ex	penditure	Capital Content out of Col.14
		CS	SS	Total	CS	SS	Total	CS	SS	Total	CS	SS	Total	out of Col. 14
1	2	3	4	5	6	7	8	9	10	11	12	13	14	15
IR-17	Rehabilitation with concrete lining of Bist Doab Canal System (Minors)(RIDF XXII)	0.00	0.00	0.00	0.00	17.00	17.00	0.00	1.00	1.00	0.00	0.00	0.00	0.00
IR-18	Renovation and Modernization of Regulators Structures in the State of Punjab.(RIDF XXII)	0.00	0.00	0.00	0.00	1113.00	1113.00	0.00	3300.00	3300.00	0.00	3300.00	3300.00	3300.00
	Sub Total (A)	0.00	63.62	63.62	502.55	1621.74	2124.29	25044.81	19035.02	44079.83	1829.36	3776.72	5606.08	5606.08
В	Minor Irrigation													
MI-01	Converting Banur canal from Non Perennial to Perennial-RIDF-XXI (95:5) Construction of Banur weir and lining of Banur Canal System- RIDF-XXIII.	0.00	0.00	0.00	0.00	108.00	108.00	0.00	13.75	13.75	0.00	12.50	12.50	12.50
MI-13	Repair and re-construction of distributaries/minors	0.00	33.22	33.22	0.00	186.00	186.00	0.00	2500.00	2500.00	0.00	150.00	150.00	150.00
	New Schemes													
MI-24	Concrete Linng of Arnauli Disty System	0.00	0.00	0.00	0.00	0.00	0.00	0.00	500.00	500.00	0.00	30.00	30.00	30.00
MI-25	Concrete Linng of Bhawanigarh Disty System	0.00	0.00	0.00	0.00	0.00	0.00	0.00	500.00	500.00	0.00	30.00	30.00	30.00
MI-26	Concrete Linng of Nadampur Disty System	0.00	0.00	0.00	0.00	0.00	0.00	0.00	500.00	500.00	0.00	30.00	30.00	30.00
	Sub Total (B)	0.00	33.22	33.22	0.00	294.00	294.00	0.00	4013.75	4013.75	0.00	252.50	252.50	252.50
С	Command Area Development and Water Management Programme													
CAD-06	Lining of water courses of Abohar branch(U) Canal system in (RIDF- XV) (95:5)													
	(i) Faridkot District	0.00	0.00	0.00	0.00	0.00	0.00	0.00	0.00	0.00	0.00	0.00	0.00	0.00
	(ii) Other Districts	0.00	0.00	0.00	0.00	45.00	45.00	0.00	1.00	1.00	0.00	0.00	0.00	0.00
CAD-07	Lining of water courses on Bhakra Main Branch (BMB) canal system RIDF-XVI (95:5)	0.00	0.00	0.00	0.00	30.24	30.24	0.00	2.00	2.00	0.00	0.00	0.00	0.00

Scheme	Sub-head/Scheme	SC	CSP 2017-18	3	S	CSP 2018-1	9	Estima	tes of Exper	nditure		SCSP	2019-20	(₹Lac)
Code		Actua	al Expendit	ure	Anticip	ated Expen	diture		0 (Eligible P		Estimates	of SCSP Ex	penditure	Capital Content
		CS	SS	Total	CS	SS	Total	CS	SS	Total	CS	SS	Total	out of Col.14
1	2	3	4	5	6	7	8	9	10	11	12	13	14	15
CAD-09	Construction of field Channels on Bhatinda Branch Part-II Canal System (RIDF XIX) (95:5) {Lining of watercourses on Bathinda Branch Part-II (Above CADWM Norms) RIDF-XIX}	0.00	0.00	0.00	0.00	1.20	1.20	0.00	0.00	0.00	0.00	0.00	0.00	0.00
	CSS-Flagship Schemes													
CAD-01	Construction of field Channels on UBDC System (AIBP)/(50:40:10)	0.00	0.00	0.00	0.00	61.30	61.30	0.00	1.00	1.00	0.00	0.00	0.00	0.00
CAD-04	Construction of field Channels on Sirhind feeder Phase-II Canal System (AIBP) (50:40:10) (RIDF- XIV) (95:5)	0.00	0.00	0.00	0.00	140.10	140.10	1.00	6.45	7.45	0.00	0.00	0.00	0.00
CAD-05	Construction of field Channels on Bhatinda Branch Phase-II Canal System (AIBP) (RIDF-XIII) (50:40:10)	0.00	0.00	0.00	0.00	16.07	16.07	0.00	160.65	160.65	0.00	0.00	0.00	0.00
CAD-10:	Construction of field channels on Kotla Branch Phase-II system (AIBP) (60:40) (RIDF-XIX) (95:5)	0.00	0.00	0.00	0.00	193.64	193.64	0.00	1.00	1.00	0.00	0.00	0.00	0.00
CAD-12	laying of underground RCC pipeline on Bist Doab Canal on matching grant basis (50:50) RIDF-XXII {Construction of Field Channel on Bist Doab Canal System (PMKSY) (60:40)}	0.00	0.00	0.00	0.00	7.60	7.60	0.00	1.00	1.00	0.00	0.00	0.00	0.00
CAD-15	Construction of field channel on Ghagger branch distt Mansa(PMKSY)(50:50)	0.00	0.00	0.00	0.00	85.70	85.70	0.00	1.00	1.00	0.00	0.00	0.00	0.00
CAD-19	Rejuvenation/ upgradation/ reconstruction of main branches of various water courses of Sirhind Feeder Command and district Shri Mukatsar Sahib (RIDF-XXII)	0.00	0.00	0.00	0.00	181.96	181.96	0.00	0.00	0.00	0.00	0.00	0.00	0.00
	Sub Total (C)	0.00	0.00	0.00	0.00	762.81	762.81	1.00	174.10	175.10	0.00	0.00	0.00	0.00

Scheme	Sub-head/Scheme	S	CSP 2017-1	8	S	CSP 2018-1	9	Estim	ates of Exper	diture		SCSP	2019-20	(₹Lac)
Code		-	al Expendit	-	-	ated Expen	-		0 (Eligible P		Estimates	of SCSP Ex		Capital Content
		CS	SS	Total	CS	SS	Total	CS	SS	Total	CS	SS	Total	out of Col.14
1	2	3	4	5	6	7	8	9	10	11	12	13	14	15
D	Flood Control and Anti- waterlogging													
FC-01/ FC-02	Const. of Embankments and Widening of River Ghaggar from Khanauri to Karail in District Sangrur (RIDF-XII) (95:5)	0.00	0.00	0.00	0.00	0.12	0.12	0.00	12000.00	12000.00	0.00	720.00	720.00	720.00
FC-16	Measures to tackle water logging and floods in Punjab state RIDF- XIX (95:5)	0.00	0.00	0.00	0.00	12.00	12.00	0.00	128.74	128.74	0.00	127.80	127.80	127.80
	Block Grants													
BG- 12(FC- 18)	Integrated Project to address water logging problem in South-Western Districts of Punjab-ACA for Drainage (75:25)	0.00	0.00	0.00	30.00	0.00	30.00	10915.68	1084.32	12000.00	24.84	695.16	720.00	720.00
	CSS-Flagship Schemes													
FC-06	Canalization of Sakki/Kiran Nallah (CSS) (60:40)-(FMP) (AIBP)	0.00	0.00	0.00	0.06	0.06	0.12	1.00	85.00	86.00	0.06	5.10	5.16	5.16
FC-07	Investment Clearance for Flood Protection works in the State (FMP) (60:40) (AIBP)	0.00	0.00	0.00	0.00	0.06	0.06	1.00	1.06	2.06	0.00	0.06	0.06	0.06
FC-12	Construction of Flood Protection Works along left side and right sides of River Beas in District Gurdaspur, Hoshiarpur and Kapurthala (50:50) (AIBP) RIDF- XXIV	0.00	0.00	0.00	0.00	0.00	0.00	450.00	450.00	900.00	27.00	27.00	54.00	54.00
FC-13	Consolidated Project Proposal for flood protection works to be executed along Indo Pak Border on River Ravi and it's tributaries ujh, to check erosion of culturable land, village abadies & defence installation. 100% RMABA	0.00	0.00	0.00	48.78	0.00	48.78	747.00	0.00	747.00	44.82	0.00	44.82	44.82

							-							(₹Lac)
Scheme	Sub-head/Scheme		CSP 2017-18		-	CSP 2018-1	-		ates of Exper		E d'an at a a		2019-20	Capital Content
Code			al Expenditu			pated Expen			0 (Eligible P	,		of SCSP Exp		out of Col.14
		CS	SS	Total	CS	SS	Total	CS	SS	Total	CS	SS	Total	
1	2	3	4	5	6	7	8	9	10	11	12	13	14	15
FC 20	Tackling Water Logging by constructing lift schemes in low laying areas, village ponds and other allied works in South Western districts of Punjab (RIDF -XXII)	0.00	0.00	0.00	0.00	6.00	6.00	0.00	1.00	1.00	0.00	0.00	0.00	0.00
	CSS-Optional etc.													
CS(FC)- 03	Counter Protective measures on left side of River Ravi (100%)	0.00	0.00	0.00	0.06	0.00	0.06	1.00	0.00	1.00	0.00	0.00	0.00	0.00
FC-21	Swan River Flood Management and Integrated Land Development Project starting from Punjab Boundary (D/S of Santokhgarh Bridge) to its confluence point with River Satluj at U/S Thana Bridge Near Shri Anandpur Sahib including D/S Flood protection works in District Roop Nagar Punjab) (50:50)	0.00	0.00	0.00	0.06	0.06	0.12	1.00	1.00	2.00	0.00	0.00	0.00	0.00
	Sub Total (D)	0.00	0.00	0.00	78.96	18.30	97.26	12116.68	13751.12	25867.80	96.72	1575.12	1671.84	1671.84
	Total (A+B+C+D)	0.00	96.84	96.84	581.51	2696.85	3278.36	37162.49		74136.48	1926.08	5604.34	7530.42	
	NON-CONVENTIONAL SOURCES OF ENERGY													
RE-03/ NC-03	Supply/Installation and commissioning of LEDs based SPV street lights under Solar Photovoltaic Demonstration Programme in Punjab (CS:SS:benf) (30:30:40) (Earlier-Solar Photovoltaic Demonstration Programme in Punjab (30:30:40) (CS:SS:Benf) (Direct release)	0.00	0.00	0.00	0.00	76.80	76.80	0.00	240.00	240.00	0.00	72.00	72.00	72.00
RE-09/ NC-09	SPV Water Pumping Programme under Jawaharlal Nehru Solar Mission.(CS:SS:Benf) (22:58:20) (Direct Release)	0.00	0.00	0.00	0.00	1600.00	1600.00	0.00	10500.00	10500.00	0.00	1050.00	1050.00	1050.00

Scheme	Sub-head/Scheme	S	CSP 2017-18	3	S	CSP 2018-19		Estimat	tes of Expen	diture		SCSP	2019-20	(₹Lac)
Code			al Expendit			pated Expend			(Eligible Po		Estimates	of SCSP Ex		Capital Content
		CS	SS	Total	CS	SS	Total	CS	SS	Total	CS	SS	Total	out of Col.14
1	2	3	4	5	6	7	8	9	10	11	12	13	14	15
RE-13/ NC-13	Solar Cooker Programme for women in the State under Jawaharlal Nehru National Solar Mission (CS:SS:Benf) (30:40:30) (Direct Release)	0.00	0.00	0.00	0.00	6.40	6.40	0.00	40.00	40.00	0.00	12.00	12.00	0.00
	Total	0.00	0.00	0.00	0.00	1683.20	1683.20	0.00	10780.00	10780.00	0.00	1134.00	1134.00	1122.00
	INDUSTRY AND MINERALS													
VSI-19	Financial Assistance to Start-ups	0.00	0.00	0.00	0.00	6.40	6.40	0.00	500.00	500.00	0.00	160.00	160.00	0.00
VSI-21	State Scheme for Make in India Zero defect & Zero effect of MSME	0.00	0.00	0.00	0.00	18.24	18.24	0.00	75.00	75.00	0.00	24.00	24.00	0.00
VSI-22	State Scheme to promote Women entrepreneurship under standup India (WISH)	0.00	0.00	0.00	0.00	0.00	0.00	0.00	50.00	50.00	0.00	16.00	16.00	0.00
VSI-23	State scheme for awareness and Entrepreneurship Development to promote SC/STs under Stand up India Project	0.00	0.00	0.00	0.00	25.00	25.00	0.00	50.00	50.00	0.00	50.00	50.00	0.00
VSI-26	Scheme for development of logistic hub between Amritsar & Attari	0.00	0.00	0.00	0.00	0.32	0.32	0.00	1.00	1.00	0.00	0.32	0.32	0.32
VSI-28	Exhibition cum convention center at ludhiana	0.00	0.00	0.00	0.00	32.00	32.00	0.00	25.00	25.00	0.00	8.00	8.00	8.00
	Total	0.00	0.00	0.00	0.00	81.96	81.96	0.00	701.00	701.00	0.00	258.32	258.32	8.32
	ROADS AND BRIDGES													
RB-01	World Bank Scheme for Road Infrastructure (World Bank -State 85:15)	0.00	0.00	0.00	0.00	800.00	800.00	0.00	4200.00	4200.00	0.00	400.00	400.00	400.00
RB-02	NABARD assisted projects Construction/widening of roads and construction of bridges and infrastructure RIDF-(XII-XIX) (80:20) (outlay Rs. 230 cr.)													
RB-02(M)	Project for Rural Roads and Bridges in Punjab (XXI) {Project for 57 Rural Roads and 7 Bridges in Punjab (XXI)}	0.00	0.00	0.00	0.00	200.00	200.00	0.00	1000.00	1000.00	0.00	0.00	0.00	0.00

CS         SS         Total         CS							e Estimate								(₹Lac)
CS         Visit         CS         Visit         CS         Visit         CS         Visit         CS         Visit	Scheme	Sub-head/Scheme	S	CSP 2017-1	8	S	CSP 2018-1	9	Estima	ates of Exper	nditure		SCSP 2	2019-20	
Image: Constraint of the	Code		Actu	al Expendit	ture	Antici	pated Exper	diture	2019-2	0 (Eligible P	ortion)	Estimates	of SCSP Ex	penditure	Capital Content
RB-02(N)         Rural read project RUDFEXX State component         0.00         0			CS	SS	Total	CS	SS	Total	CS	SS	Total	CS	SS	Total	out of Col.14
share for (PMGSY) (New 0.00         0.00         0.00         0.00         0.00         4000.00         4000.00         0.00         200.00	1	2	3	4	5	6	7	8	9	10	11	12	13	14	15
Repair of roads abd Bridges         0.00         0.00         0.00         0.00         330.00         0.00         27400.00         27400.00         0.00         2900.00         2000.00         2000.00	RB-02(N)	share for (PMGSY) (New	0.00	0.00	0.00	0.00	0.00	0.00	0.00	4000.00	4000.00	0.00	200.00	200.00	200.00
BG-06 (RB-03)         Central Road Fund (CRF)         0.00         0.00         0.00         2000.00         0.00         2000.00         35000.00         0.00         2500.00         30	RB-10	Repair of roads abd Bridges (Special Repair of Plan Roads)	0.00	0.00	0.00	0.00	330.00	330.00	0.00	27400.00	27400.00	0.00	2900.00	2900.00	2900.00
(RB-03)         (CS-Flagship Schemes)         (CS-Flags		Block Grants													
CS(RB)         Produan Manti Gramin Sadak         0.00         0.00         1235.00         4105.00         5736.00         9841.00         0.00         300.00		Central Road Fund (CRF)	0.00	0.00	0.00	2000.00	0.00	2000.00	35000.00	0.00	35000.00	2500.00	0.00	2500.00	2500.00
11 (i)       Yojana (PMGSY-1) (100%) (revised 60:40)       0.00       0.00       0.00       1235.00       0.00       5736.00       9841.00       0.00       300.00 <td></td> <td>CSS-Flagship Schemes</td> <td></td>		CSS-Flagship Schemes													
SCIENCE, TECHNOLOGY AND ENVIRONMENT         Image: Constraint of the science City in the scien		Yojana (PMGSY-I) (100%) (revised	0.00	0.00	0.00	1235.00	0.00	1235.00	4105.00	5736.00	9841.00	0.00	300.00	300.00	300.00
$\begin{array}{ c c c c c c c c c c c c c c c c c c c$		Total	0.00	0.00	0.00	3235.00	1330.00	4565.00	39105.00	42336.00	81441.00	2500.00	3800.00	6300.00	6300.00
Schools visiting the Science City         0.00         0.00         0.00         0.00         0.00         0.00         1.00         1.00         0.00															
ECOLOGY & ENVIRONMENTCS(EE)- 01Installation of Common Effluent Treatment Plant (CETP) of Capacity 50 Million Litre per day (MLD) for treatment of effluent from dying industries of Tajpur road and Rahon Road Cluster of Ludhiana. (CS:SS:SPV) (50:25:25)0.000.000.000.3248.0048.321.001.002.000.000.000.000.00CS(EE)- 02Installation of Common Effluent Treatment Plant (CETP) of Capacity 40 Million Litre per day (MLD) for treatment of effluent from dying industries of Focal Point Phase-1 to Phase VIII Cluster of Ludhiana. (CS:SS:SPV) (50:25:25)0.000.000.0092.1646.08138.24288.00148.08436.0892.1646.08138.24138.2	SR-07		0.00	0.00	0.00	0.00	0.50	0.50	0.00	1.00	1.00	0.00	0.50	0.50	0.00
ECOLOGY & ENVIRONMENTCS(EE)- 01Installation of Common Effluent Treatment Plant (CETP) of Capacity 50 Million Litre per day (MLD) for treatment of effluent from dying industries of Tajpur road and Rahon Road Cluster of Ludhiana. (CS:SS:SPV) (50:25:25)0.000.000.000.3248.0048.321.001.002.000.000.000.000.00CS(EE)- 02Installation of Common Effluent Treatment Plant (CETP) of Capacity 40 Million Litre per day (MLD) for treatment of effluent from dying industries of Focal Point Phase-1 to Phase VIII Cluster of Ludhiana. (CS:SS:SPV) (50:25:25)0.000.000.0092.1646.08138.24288.00148.08436.0892.1646.08138.24138.2															
CS(EE)- 01Installation of Common Effluent Treatment Plant (CETP) of Capacity 50 Million Litre per day (MLD) for treatment of effluent from dying industries of Tajpur road and Rahon Road Cluster of Ludhiana. (CS:SS:SPV) (50:25:25)0.000.000.000.0248.0048.321.001.002.000.000.000.000.00CS(EE)- 02Installation of Common Effluent Treatment Plant (CETP) of Capacity 40 Million Litre per day (MLD) for treatment of effluent from dying industries of Focal Point Phase-I to Phase VIII Cluster of Ludhiana. (CS:SS:SPV) (50:25:25)0.000.000.0092.1646.08138.24288.00148.08436.0892.1646.08138.24138.2			0.00	0.00	0.00	0.00	0.50	0.50	0.00	1.00	1.00	0.00	0.50	0.50	0.00
01Treatment Plant (CETP) of Capacity 50 Million Litre per day (MLD) for treatment of effluent from dying industries of Tajpur road and Rahon Road Cluster of Ludhiana. (CS:SS:SPV) (50:25:25)0.000.000.000.0248.0048.321.001.002.000.000.000.000.00CS(EE) 02Installation of Common Effluent Treatment Plant (CETP) of Capacity 40 Million Litre per day (MLD) for treatment of effluent from dying industries of Focal Point Phase-1 to Phase VIII Cluster of Ludhiana. (CS:SS:SPV) (50:25:25)0.000.000.0092.1646.08138.24288.00148.08436.0892.1646.08138.24138.24															
02Treatment Plant (CETP) of Capacity 40 Million Litre per day (MLD) for treatment of effluent from dying industries of Focal Point Phase-I to Phase VIII Cluster of Ludhiana. (CS:SS:SPV) (50:25:25)0.000.0092.1646.08138.24288.00148.08436.0892.1646.08138.24138.24		Treatment Plant (CETP) of Capacity 50 Million Litre per day (MLD) for treatment of effluent from dying industries of Tajpur road and Rahon Road Cluster of Ludhiana.	0.00	0.00	0.00	0.32	48.00	48.32	1.00	1.00	2.00	0.00	0.00	0.00	0.00
Total 0.00 0.00 92.48 94.08 186.56 289.00 149.08 438.08 92.16 46.08 138.24 138.2		Treatment Plant (CETP) of Capacity 40 Million Litre per day (MLD) for treatment of effluent from dying industries of Focal Point Phase-I to Phase VIII Cluster of Ludhiana.	0.00	0.00	0.00	92.16	46.08	138.24	288.00	148.08	436.08	92.16	46.08	138.24	138.24
		Total	0.00	0.00	0.00	92.48	94.08	186.56	289.00	149.08	438.08	92.16	46.08	138.24	138.24

Scheme	Sub-head/Scheme	50	CSP 2017-18	2	SI	CSP 2018-19		Estima	ates of Exper	diture		SUSP	2019-20	(₹Lac)
Code	Sub-neau/Scheme		al Expendit		-	ated Expend			0 (Eligible P		Estimates	of SCSP Ex		Capital Content
oouc	-	CS	SS	Total	CS	SS	Total	CS	SS	Total	CS	SS	Total	out of Col.14
1	2	3	4	5	6	7	8	9	10	11	12	13	14	15
	SECRETARIAT ECONOMIC SERVICES													
	State Level Schemes													
PM-06	Assistance to NGOs	0.00	167.91	167.91	0.00	320.00	320.00	0.00	1320.00	1320.00	0.00	320.00	320.00	0.00
PM-10	State Level Initiatives (Punjab Nirman Programme)	0.00	0.00	0.00	0.00	0.00	0.00	0.00	5000.00	5000.00	0.00	1600.00	1600.00	1600.00
PM-13	Engagement of Young Professionals for Punjab State Planning Board	0.00	1.75	1.75	0.00	2.65	2.65	0.00	13.00	13.00	0.00	3.00	3.00	0.00
PM-14	Border Area Infrastructure Development Programme (Special Package for Border Area)	0.00	0.00	0.00	0.00	640.00	640.00	0.00	10000.01	10000.01	0.00	3200.00	3200.00	3200.00
	New Scheme													
PM-16	Kandi Area Development Board	0.00	0.00	0.00	0.00	0.00	0.00	0.00	2500.00	2500.00	0.00	800.00	800.00	800.00
	CSS-other scheme													
CS(PM)- 19	Border Area Development Programme (BADP) ACA	838.97	0.00	838.97	1177.00	1613.00	2790.00	3560.00	2373.92	5933.92	1139.60	759.25	1898.85	1642.85
	Total (State Level)	838.97	169.66	1008.63	1177.00	2575.65	3752.65	3560.00	21206.93	24766.93	1139.60	6682.25	7821.85	7242.85
	District Level Schemes													
PM-3	Untied Funds of CM/FM	0.00	472.80	472.80	0.00	480.00	480.00	0.00	2000.00	2000.00	0.00	640.00	640.00	640.00
PM-5	Untied Funds of DPCs	0.00	0.00	0.00	0.00	0.00	0.00	0.00	500.00	500.00	0.00	160.00	160.00	160.00
	Total (District Level)	0.00	472.80	472.80	0.00	480.00	480.00	0.00	2500.00	2500.00	0.00	800.00	800.00	800.00
	Total(State + District)	838.97	642.46	1481.43	1177.00	3055.65	4232.65	3560.00	23706.93	27266.93	1139.60	7482.25	8621.85	8042.85
	CENSUS SURVEY & STATISTICS													
CSST- 02/4	Engagement of Young Professionals for Economic & Statistical Organisation	0.00	19.08	19.08	0.00	19.40	19.40	0.00	93.87	93.87	0.00	20.37	20.37	0.00
	Total	0.00	19.08	19.08	0.00	19.40	19.40	0.00	93.87	93.87	0.00	20.37	20.37	0.00
	CIVIL SUPPLIES													
	State Level Schemes													
CS-05	New Atta Dal Scheme	0.00	3900.00	3900.00	0.00	0.00	0.00	0.00	0.00	0.00	0.00	0.00	0.00	0.00
CS-12	Smart Ration Card Scheme (Annapurna)	0.00	0.00	0.00	0.00	2800.00	2800.00	0.00	4000.00	4000.00	0.00	2800.00	2800.00	0.00
	New Scheme													
CS-13	Gram Smridhi Yojana (World Bank Aided Programme)	0.00	0.00	0.00	0.00	0.00	0.00	9600.00	2400.00	12000.00	2400.00	600.00	3000.00	3000.00
	Total	0.00	3900.00	3900.00	0.00	2800.00	2800.00	9600.00	6400.00	16000.00	2400.00	3400.00	5800.00	3000.00

						se Estimate	•							(₹Lac)
Scheme	Sub-head/Scheme	S	CSP 2017-1	8	S	SCSP 2018-1	9		ates of Expe				2019-20	
Code			ual Expendi	ture	Antici	pated Exper	nditure	2019-2	0 (Eligible P	ortion)	Estimates	of SCSP Ex	penditure	Capital Content
		CS	SS	Total	CS	SS	Total	CS	SS	Total	CS	SS	Total	out of Col.14
1	2	3	4	5	6	7	8	9	10	11	12	13	14	15
	GENERAL EDUCATION													
Α	Elementary Education													
EDE-04/ EDE-05	Implementation of EDUSAT project in the State (Now renamed as Grant in aid to EDUSAT Society)	0.00	16.00	16.00	0.00	123.50	123.50	0.00	95.00	95.00	0.00	12.50	12.50	0.50
EDE-08/ EDE- 1.2(i)	Provision for Deficit Budget to meet the enhanced honorarium of special trainers under SSA programme (salary), Not Covered under development Budget from 2019-20	0.00	1045.35	1045.35	0.00	968.03	968.03	0.00	0.00	0.00	0.00	0.00	0.00	0.00
EDE-12	Providing furniture to Government Primary, Middle, High and Sr. Sec. Schools (Now renamed as providing furniture to Govt. Primary Schools)	0.00	0.00	0.00	0.00	500.00	500.00	0.00	1500.00	1500.00	0.00	750.00	750.00	0.00
EDE-13	Providing computers in Government Primary Schools	0.00	0.00	0.00	0.00	0.00	0.00	0.00	1500.00	1500.00	0.00	930.00	930.00	0.00
	CSS-Flagship Schemes													
EDE-03/ EDE-2	Mid Day Meal Scheme (MDM) (60:40)	7839.59	7440.00	15279.59	12595.91	10313.99	22909.90	16014.00	13086.00	29100.00	9928.68	8113.32	18042.00	0.00
EDE-01	Sarv Sikhsha Abhiyan including Education Guarantee Scheme (EGS), National Program for Education of Girls at Elementary Level (NPEGEL) & Kasturba Gandhi Balika Vidyalaya (KGBV) (60:40), Now Covered under Samagra Scheme	18829.37	11813.36	30642.73	27878.10	32049.83	59927.93	0.15	0.20	0.35	0.15	0.10	0.25	0.00
	New Scheme													
EDE-17	Samagra Shiksha Abhiyan (Elementary) (60:40)	0.00	0.00	0.00	0.00	0.00	0.00	45000.00	35775.51	80775.51	27900.00	20669.73	48569.73	0.00
В	Secondary Education													
EDS-04/ EDS-18	Improvement of Laboratory Infrastructure by providing Science material in 351 schools upgraded under NABARD-RIDF-XVI (85:15)	0.00	2.57	2.57	0.00	16.00	16.00	0.00	0.00	0.00	0.00	0.00	0.00	0.00

							-							(₹Lac)
Scheme	Sub-head/Scheme	-	CSP 2017-1	-	-	SCSP 2018-1	-		ates of Exper				2019-20	
Code			ual Expendit		Antici	pated Exper	nditure	2019-2	0 (Eligible P	ortion)		of SCSP Ex	penditure	Capital Content out of Col.14
		CS	SS	Total	CS	SS	Total	CS	SS	Total	CS	SS	Total	out of Col.14
1	2	3	4	5	6	7	8	9	10	11	12	13	14	15
EDS-07	Grant in Aid Information and Communication Technology (ICT) Project (Salary)	0.00	10091.65	10091.65	0.00	23939.26	23939.26	0.00	47878.52	47878.52	0.00	23939.26	23939.26	0.00
EDS-22	Dr. Hargobind Khurana scholarship for brilliant students	0.00	0.00	0.00	0.00	335.00	335.00	0.00	500.00	500.00	0.00	160.00	160.00	0.00
EDS-28	Infrastructural Development in government schools & Opening/running of Adarsh and Meritorious Schools through Education Cess in Punjab	0.00	1669.00	1669.00	0.00	5760.00	5760.00	0.00	13961.80	13961.80	0.00	4421.78	4421.78	0.01
EDS-29	Strengthening of 162 Senior Secondary Girls Schools and Opening of 2 new Meritorious Schools (RIDF-XXI) (85:15)	0.00	0.00	0.00	0.00	1713.41	1713.41	0.00	0.00	0.00	0.00	0.00	0.00	0.00
EDS-32	Provision of Salary for Lab attendants appointed under RMSA, Not covered under Development Budget from 2019-20	0.00	0.00	0.00	0.00	50.00	50.00	0.00	0.00	0.00	0.00	0.00	0.00	0.00
EDS-37	Padho Punjab Padhao Punjab	0.00	0.00	0.00	0.00	32.00	32.00	0.00	1.00	1.00	0.00	0.50	0.50	0.00
EDS-38	Free Books to general category students of 9th and 10th class & all students of 11th and 12th class	0.00	0.00	0.00	0.00	400.00	400.00	0.00	1000.00	1000.00	0.00	200.00	200.00	0.00
EDS-39	Additional Classrooms for rural area schools in the state RIDF-XXIII (85:15)	0.00	0.00	0.00	0.00	2662.36	2662.36	0.00	0.00	0.00	0.00	0.00	0.00	0.00
EDS-40	Drinking Water RO system for rural high and senior secondary schools in the state RIDF-XXIII (85:15)	0.00	0.00	0.00	0.00	76.00	76.00	0.00	900.00	900.00	0.00	288.00	288.00	0.00
	CSS-other schemes													
EDS-01	Information and Communication Technology (ICT) in Punjab Schools (60:40)	77.25	1.50	78.75	300.00	200.00	500.00	120.00	80.00	200.00	62.40	41.60	104.00	0.00

Scheme	Sub-head/Scheme	s	CSP 2017-1	8		CSP 2018-1	٩	Fstima	tes of Exper	oditure		SCSP	2019-20	(₹Lac)
Code	Sub-nead/Scheme	-	ual Expendit	-	-	pated Exper	-		0 (Eligible P		Estimates	of SCSP Ex		Capital Content
oouc	-	CS	SS	Total	CS	SS	Total	CS	SS	Total	CS	SS	Total	out of Col.14
1	2	3	4	5	6	7	8	9	10	11	12	13	14	15
EDS-02	Rashtriya Madhyamik Shiksha	3	4	5	0	'	0	9	10	11	12	15	14	15
ED3-02	Abhiyan (RMSA) for Universalization of Secondary Education (60:40), Now covered under Samagra Scheme	2668.73	1778.84	4447.57	4847.83	3231.76	8079.59	0.00	0.01	0.01	0.00	0.01	0.01	0.00
EDS-26	Vocationalisation of Education (60:40), Now covered under Samagra Scheme	0.00	140.33	140.33	542.00	687.82	1229.82	0.00	0.00	0.00	0.00	0.00	0.00	0.00
CS-12/ CS-18	Assistance for appointment of Urdu teachers (60:40) (Now State Level 100%)	4.65	70.35	75.00	0.00	0.00	0.00	0.00	0.00	0.00	0.00	0.00	0.00	0.00
EDS-19	Teacher education establishment of District Institutes of Education and Training (DIETS) (60:40)	5.53	2.54	8.07	337.76	247.83	585.59	2400.00	1600.00	4000.00	260.40	173.60	434.00	0.00
EDS-05	Setting up of model schools at block level in educationally backward blocks (scheme delinked by Gol wef 2015-16)	0.00	0.00	0.00	0.00	80.85	80.85	0.00	1250.00	1250.00	0.00	150.00	150.00	0.00
	New Scheme													
EDS-47	Samagra Shiksha Abhiyan (Secondary) (60:40)	0.00	0.00	0.00	0.00	0.00	0.00	12300.00	70845.00	83145.00	6600.00	25697.00	32297.00	0.00
С	Higher Education													
HE-06	Establishment of Rajiv Gandhi National University of Law Punjab	0.00	0.00	0.00	0.00	14.00	14.00	0.00	1098.88	1098.88	0.00	65.00	65.00	65.00
	CSS-Other scheme													
HE-17	Rashtriya Ucchtar Sikhsha Abhiyan (RUSA)(60:40)	0.00	0.00	0.00	1830.00	1220.00	3050.00	6504.00	4336.00	10840.00	1626.00	1084.00	2710.00	1500.00
D	Languages													
LA-01	Development of Punjabi, Hindi, Urdu, Sanskrit languages and celebration of Punjabi week	0.00	0.00	0.00	0.00	48.00	48.00	0.00	150.00	150.00	0.00	48.00	48.00	0.00
LA-02	Publication of Books	0.00	0.00	0.00	0.00	32.00	32.00	0.00	200.00	200.00	0.00	64.00	64.00	0.00
LA-07	Computerisation of all District Language Offices in Punjab, Chandigarh, Delhi to impart computer training.	0.00	0.00	0.00	0.00	15.00	15.00	0.00	30.00	30.00	0.00	15.00	15.00	
	Total	29425.12	34071.49	63496.61	48331.60	84716.64	133048.24	82338.15	195787.92	278126.07	46377.63	86823.40	133201.03	1565.51

Scheme	Sub-head/Scheme	S	CSP 2017-1	8	S	CSP 2018-1	9	Fstima	tes of Exper	diture		SCSP	2019-20	(₹Lac)
Code			al Expendit	-	-	bated Expen	-		) (Eligible P		Estimates	of SCSP Ex		Capital Content
	-	CS	SS	Total	CS	SS	Total	CS	SS	Total	CS	SS	Total	out of Col.14
1	2	3	4	5	6	7	8	9	10	11	12	13	14	15
	TECHNICAL EDUCATION													
TE-08	Recurring expenditure for 7 new government polytechnics set up under CSS scheme	0.00	334.35	334.35	0.00	545.00	545.00	0.00	192.00	192.00	0.00	192.00	192.00	0.00
TE-11	New and upgradation of Polytechnics at Bhatinda, Batala, Amritsar, Hoshiarpur, GTB garh (Moga & Patilala). ACA 2012-13	0.00	0.00	0.00	0.00	0.00	0.00	0.00	1.00	1.00	0.00	0.32	0.32	0.32
	New Scheme													
TE-16	Up gradation of Govt Polytechnic Colleges as Center of Excellence.	0.00	0.00	0.00	0.00	0.00	0.00	0.00	499.80	499.80	0.00	160.00	160.00	160.00
	CSS-other schemes													
CS-03	Setting up of new polytechnics in the districts where no government polytechnic exists at present (100%CS)	0.00	0.00	0.00	0.32	0.00	0.32	700.00	0.00	700.00	224.00	0.00	224.00	224.00
CS-04	Construction of women hostel in existing polytechnics (100% CS)	0.00	0.00	0.00	0.32	0.00	0.32	170.00	0.00	170.00	54.40	0.00	54.40	54.40
CS-05	Central Assistance for strengthening of existing Polytechnics(100% CS)	0.00	0.00	0.00	0.64	0.00	0.64	1123.00	0.00	1123.00	359.36	0.00	359.36	359.36
CS-06	Community Development through Polytechnics (CDTP) (100% CS)	78.34	0.00	78.34	96.00	0.00	96.00	400.00	0.00	400.00	128.00	0.00	128.00	0.00
	CSS-Optional Schemes													
TE-02	Implementation of Technical Education Quality Improvement Programme (TEQIP-II) (75:25)	636.44	24.00	660.44	0.00	0.00	0.00	0.00	0.00	0.00	0.00	0.00	0.00	0.00
	Total	714.78	358.35	1073.13	97.28	545.00	642.28	2393.00	692.80	3085.80	765.76	352.32	1118.08	798.08
	SPORTS AND YOUTH SERVICES													
Α	Youth Services													
YS-07/ YS-16	Free smart mobile phones to the youth	0.00	0.00	0.00	0.00	1600.00	1600.00	0.00	5000.00	5000.00	0.00	1600.00	1600.00	0.00
В	Sports													
SS-02	Setting up of Sports universities in PPP mode	0.00	0.00	0.00	0.00	0.00	0.00	0.00	1000.00	1000.00	0.00	320.00	320.00	320.00
	Total	0.00	0.00	0.00	0.00	1600.00	1600.00	0.00	6000.00	6000.00	0.00	1920.00	1920.00	320.00

Scheme	Sub-head/Scheme	S	CSP 2017-18	3	S	CSP 2018-1	9	Estima	ates of Exper	nditure		SCSP 2	2019-20	
Code	Ē	Actu	al Expendit	ure	Antici	pated Exper	diture		0 (Eligible P		Estimates	of SCSP Ex	penditure	Capital Content
		CS	SS	Total	CS	SS	Total	CS	SS	Total	CS	SS	Total	out of Col.14
1	2	3	4	5	6	7	8	9	10	11	12	13	14	15
	MEDICAL AND PUBLIC HEALTH													
	Research and Medical Education													
DRME-03	Grant in Aid to Baba Farid University of Health Sciences, Faridkot (Grant in aid, Non-salary)	0.00	1600.00	1600.00	0.00	0.00	0.00	0.00	1000.00	1000.00	0.00	320.00	320.00	320.00
DRME-04	Upgradation of infrastructure in Government Medical College and Hospital (Patiala)	0.00	179.92	179.92	0.00	600.00	600.00	0.00	18723.80	18723.80	0.00	2880.00	2880.00	2880.00
DRME-05	Upgradation of infrastructure in Government Medical College and Hospital (Amritsar)	0.00	109.76	109.76	0.00	512.00	512.00	0.00	5972.95	5972.95	0.00	1600.00	1600.00	1600.00
DRME-16	Opening of new medical college at SAS Nagar Mohali	0.00	0.00	0.00	864.00	576.00	1440.00	3600.00	2400.00	6000.00	1152.00	768.00	1920.00	1920.00
	Centrally Sponsored Scheme- Optional/Others													
DRME-15	Tertiary Care Cancer Centre (state share will be met under NABARD)	0.00	0.00	0.00	816.00	544.00	1360.00	3600.00	2400.00	6000.00	1080.00	720.00	1800.00	1800.00
DRME-17	Upgradation of existing State Government Medical College for increasing MBBS seats (Amritsar)	0.00	0.00	0.00	230.40	153.60	384.00	2200.20	1466.80	3667.00	704.06	469.38	1173.44	1173.44
DRME-18	Upgradation of existing State Government Medical College for increasing MBBS seats (Patiala)	0.00	0.00	0.00	912.38	608.26	1520.64	748.80	499.20	1248.00	239.62	159.74	399.36	399.36
DRME-20	Upgradation of infrastructure in Govt. Dental Colleges and Hospitals (Amritsar and Patiala)	0.00	0.00	0.00	0.00	136.96	136.96	0.00	1022.00	1022.00	0.00	327.04	327.04	327.04
DRME-21	Establishment of Guru Ravidas Ayurvedic University (Hoshiarpur)	0.00	0.00	0.00	0.00	64.00	64.00	0.00	200.00	200.00	0.00	64.00	64.00	64.00
DRME-22	Opening of new medical college at Mukerian-Pathankot axis/Malerkotla- Sangrur axis (Opening of two new medical colleges in the state).	0.00	0.00	0.00	0.00	0.00	0.00	0.00	1.00	1.00	0.00	0.32	0.32	0.32

														(₹Lac)
Scheme	Sub-head/Scheme	-	CSP 2017-1	-	_	CSP 2018-1	-		ates of Expen				2019-20	
Code			ual Expendit			pated Exper			0 (Eligible P			of SCSP Ex		Capital Content out of Col.14
		CS	SS	Total	CS	SS	Total	CS	SS	Total	CS	SS	Total	
1	2	3	4	5	6	7	8	9	10	11	12	13	14	15
DU 0.00	Director Health Services													
DHS-02	Implementation of Emergency Response Services in the State	0.00	1216.00	1216.00	0.00	1248.00	1248.00	0.00	4100.00	4100.00	0.00	1312.00	1312.00	0.00
DHS-11	Punjab Urban Health Infrastructure (DHS 10, 11, 13, 15 and 25) (Civil works + equipment) ACA 2011-12	0.00	0.00	0.00	0.00	0.00	0.00	0.00	1000.00	1000.00	0.00	320.00	320.00	320.00
DHS-12	Seed Corpus of Cancer Relief Fund	0.00	0.00	0.00	0.00	960.00	960.00	0.00	5000.00	5000.00	0.00	1600.00	1600.00	0.00
DHS 54	Seed corpus of Hepatitis-C relief fund	0.00	0.00	0.00	0.00	896.00	896.00	0.00	0.00	0.00	0.00	0.00	0.00	0.00
DHS-44	Bhagat Puran Singh Medical insurance scheme for poor people	0.00	0.00	0.00	0.00	4800.00	4800.00	0.00	1.00	1.00	0.00	0.32	0.32	0.00
DHS-45	Creation of Cancer and Drug addiction treatment infrastructure	0.00	0.00	0.00	0.00	500.00	500.00	0.00	1000.00	1000.00	0.00	320.00	320.00	0.00
DHS-61	Manpower development under national mental hospital Amritsar (60:40)	0.00	0.00	0.00	0.19	0.13	0.32	277.76	1.00	278.76	88.88	0.32	89.20	0.00
DHS-62	National health protection scheme (60:40)	0.00	0.00	0.00	0.19	0.13	0.32	0.00	6000.00	6000.00	0.00	1920.00	1920.00	0.00
DHS-63	Setting-up of health wellness centre	0.00	0.00	0.00	0.00	0.32	0.32	0.00	2250.00	2250.00	0.00	720.00	720.00	0.00
	New Scheme													
DHS-66	Sarbat Sehat Bima Yojna	0.00	0.00	0.00	0.00	0.00	0.00	15000.00	10000.00	25000.00	4800.00	3200.00	8000.00	0.00
CS 11	CSS-Flagship Schemes National Iodine Deficiency Disorder													
0511	Control Programme (60:40)	0.00	0.00	0.00	4.80	3.20	8.00	17.25	11.50	28.75	5.52	3.68	9.20	
CS 14	National Tobacco Control Programme (60:40)	1.92	3.84	5.76	8.64	5.76	14.40	31.05	20.70	51.75	9.94	6.62	16.56	0.00
CS 15	National Programme for Control of Blindness (60:40)	29.01	58.03	87.04	192.00	128.00	320.00	690.00	460.00	1150.00	220.80	147.20	368.00	0.00
CS 16	Direction and Administration (100%)	421.04	0.00	421.04	500.00	0.00	500.00	1800.00	352.05	2152.05	522.00	0.00	522.00	0.00
CS 17	Revamping of Organisational Services (100% CS)	6.37	0.00	6.37	14.40	0.00	14.40	35.00	0.00	35.00	11.20	0.00	11.20	0.00

Scheme	Sub-head/Scheme	S	CSP 2017-1	8	S	SCSP 2018-1	9	Estima	tes of Exper	diture		SCSP	2019-20	(₹Lac)
Code			ual Expendit			pated Exper			) (Eligible P	-	Estimates	of SCSP Ex		Capital Content
		CS	SS	Total	CS	SS	Total	CS	SS	Total	CS	SS	Total	out of Col.14
1	2	3	4	5	6	7	8	9	10	11	12	13	14	15
CS 18	Rural Family Welfare Services (Funding of 2858 Sub-Centres) (100%CS)	3912.62	0.00	3912.62	4205.00	0.00	4205.00	16000.00	2651.30	18651.30	4640.00	0.00	4640.00	0.00
CS 19	Urban Family Welfare Services (100%CS)	88.14	0.00	88.14	87.50	0.00	87.50	370.00	0.00	370.00	92.50	0.00	92.50	0.00
CS 20	Revamping of Organisational Services of Delivery System (100%CS)	181.52	0.00	181.52	350.00	0.00	350.00	1300.00	0.00	1300.00	377.00	0.00	377.00	0.00
CS 21	Training to MPW(F) in Training Schools at Gurdaspur, Sangrur, Nangal, Hoshiarpur, Bhatinda and Moga (100%CS)	82.19	0.00	82.19	100.00	0.00	100.00	300.00	0.00	300.00	108.00	0.00	108.00	0.00
CS 22	Strengthening of Training School buildings (100%)	38.83	0.00	38.83	41.54	0.00	41.54	140.00	0.00	140.00	45.00	0.00	45.00	0.00
CS 23	Training to MPW (Male) in Training schools at Mohali, Amritsar and Nabha (100%CS)	55.72	0.00	55.72	60.00	0.00	60.00	190.00	0.00	190.00	63.00	0.00	63.00	0.00
DHS 01	National Rural Health Mission (NRHM) (60:40)	4033.44	8066.88	12100.32	8850.30	9575.65	18425.95	28743.89	37494.69	66238.58	9198.05	11998.30	21196.35	0.00
DHS 10	National Urban Health Mission (NUHM) (60:40)	358.11	716.22	1074.33	1320.38	880.26	2200.64	4745.13	3163.42	7908.55	1518.44	1012.29	2530.73	0.00
DHS-41	National Programme of Health Care of Elderly (60:40)	3.63	7.25	10.88	192.00	128.00	320.00	690.00	460.00	1150.00	220.80	147.20	368.00	0.00
DHS-42	National Programme for Prevention and Control of Cancer Diabetes, Cardiovascular Disease and Strokes (NPCDCS) (60:40)	13.95	27.89	41.84	192.00	128.00	320.00	690.00	460.00	1150.00	220.80	147.20	368.00	0.00
	CSS-Other Schemes													
DHS 09	Matching Grant to State Blood Transfusion Council under the AIDS Control Society (50:50)	64.00	0.00	64.00	0.00	64.00	64.00	220.00	220.00	440.00	70.40	70.40	140.80	0.00
	Ayurveda													
AY-07	Strengthening of District headquarter staff in newly created Districts	0.00	55.98	55.98	0.00	64.00	64.00	0.00	230.00	230.00	0.00	67.80	67.80	

Scheme	Sub-head/Scheme	S	CSP 2017-1	8	5	SCSP 2018-1	9	Estima	tes of Exper	nditure		SCSP	2019-20	(₹Lac)
Code			al Expendi		Antici	pated Expen	diture		0 (Eligible P		Estimates	of SCSP Ex		Capital Content
		CS	SS	Total	CS	SS	Total	CS	SS	Total	CS	SS	Total	out of Col.14
1	2	3	4	5	6	7	8	9	10	11	12	13	14	15
	CSS-Other schemes													
HM 21	Grant in aid released to State Health Society (AYUSH) Homoeopathy	0.00	0.00	0.00	73.60	3.20	76.80	240.00	160.00	400.00	72.00	48.00	120.00	0.00
	Homoeopathy													
HM-05	Strengthening of existing Govt. Homoeopathic dispensaries	0.00	0.00	0.00	0.00	3.20	3.20	0.00	10.00	10.00	0.00	3.20	3.20	0.00
	Total	9290.49	12041.77	21332.26	19015.32	22582.67	41597.99	81629.08	108731.41	190360.49	25460.01	30353.01	55813.02	10804.16
	WATER SUPPLY AND SANITATION													
	Urban Water Supply													
UWS- 06/5	Amritsar Sewerage Project funded by JICA (for land acquisition) (JICA:SS) (76.72:23.28)	0.00	2883.52	2883.52	0.00	3200.00	3200.00	0.00	1.00	1.00	0.00	0.00	0.00	0.00
	CSS-Other schemes													
CS(UWS) -29		0.00	0.00	0.00	1600.00	489.96	2089.96	1.00	1.00	2.00	0.00	0.00	0.00	0.00
	Total (Urban Water Supply)	0.00	2883.52	2883.52	1600.00	3689.96	5289.96	1.00	2.00	3.00	0.00	0.00	0.00	0.00
	Rural Water Supply													
	State Level Schemes													
RWS- 09/9(i)	Provision/Augmentation of water supply and sewerage facilities in the specific towns	0.00	0.00	0.00	0.00	0.40	0.40	0.00	1.00	1.00	0.00	0.40	0.40	0.40
RWS-18	Installation of Reverse Osmosis system to provide drinking water in the heavy metals affected districts of Punjab (RIDF-XIX) (NABARD)(85:15)	0.00	224.86	224.86	0.00	60.00	60.00	0.00	700.00	700.00	0.00	280.00	280.00	280.00
RWS- 18(i)	Installation of Reverse Osmosis(RO) systems to provide drinking water in heavy metals affected districts of Punjab RIDF- XXII(NABARD)(85:15)	0.00	0.00	0.00	0.00	4.00	4.00	0.00	1990.00	1990.00	0.00	796.00	796.00	796.00

														(₹Lac)
Scheme	Sub-head/Scheme		CSP 2017-18			CSP 2018-1			ates of Exper				2019-20	
Code			al Expendit			ated Expen			0 (Eligible P	,		of SCSP Ex		Capital Content out of Col.14
		CS	SS	Total	CS	SS	Total	CS	SS	Total	CS	SS	Total	
1	2	3	4	5	6	7	8	9	10	11	12	13	14	15
RWS-19	Second Punjab Rural Water Supply and Sanitation Sector Improvement Programme - World Bank Assisted Project (70:30) (WB:SS)	0.00	8495.60	8495.60	0.00	8000.00	8000.00	0.00	50000.00	50000.00	0.00	20000.00	20000.00	20000.00
RWS-20	Provision of piped water supply in rural areas of Punjab - RIDF XXIII(85:15) (Improvement/ augumentation of Rural Piped Water Supply schemes in different districts of State under RIDF-XXIII (85:15))	0.00	0.00	0.00	0.00	80.00	80.00	0.00	5000.00	5000.00	0.00	2000.00	2000.00	2000.00
	CSS-Other Schemes													
CS (RWS)-4	Special assistance for mitigation of drinking water problems in the habitations affected with arsenic and fluoride (100% CS)	311.74	0.00	311.74	400.00	0.00	400.00	1935.00	0.00	1935.00	774.00	0.00	774.00	774.00
	CSS-Flagship schemes													
CS(RWS) 02	-Swachh Bharat Abhiyan (Gramin) (60:40)	7952.02	1800.80	9752.82	3000.00	0.00	3000.00	15000.00	0.00	15000.00	6000.00	0.00	6000.00	6000.00
2(i)	Swachh Bharat Abhiyan (Gramin) (Incentive fund)	0.00	0.00	0.00	400.00	0.00	400.00	826.00	0.00	826.00	330.40	0.00	330.40	330.40
CS(RWS) 03	National Rural Drinking Water Supply Programme (NRDWP)	2199.95	153.01	2352.96	3800.00	200.00	4000.00	20000.00	0.00	20000.00	8000.00	0.00	8000.00	8000.00
	Total(Rural Water Supply)	10463.71	10674.27	21137.98	7600.00	8344.40	15944.40	37761.00	57691.00	95452.00	15104.40	23076.40	38180.80	38180.80
	Total (UWS+RWS)	10463.71	13557.79	24021.50	9200.00	12034.36	21234.36	37762.00	57693.00	95455.00	15104.40	23076.40	38180.80	38180.80
	HOUSING													
HG-04	Houses for Houseless {Punjab Shehri Awaas Yojana (Previously: Mukh Mantri Awas Yojana (MMAY), Urban)}	0.00	0.00	0.00	0.00	0.50	0.50	0.00	1.00	1.00	0.00	0.50	0.50	0.00
	Central Sector Scheme													
CS(HG)- 1 (i)	Pradhan Mantri Awass Yojana, Housing for all (Urban) (100% CS)	0.00	0.00	0.00	1105.60	264.80	1370.40	158.40	397.20	555.60	158.40	397.20	555.60	0.00
	Total	0.00	0.00	0.00	1105.60	265.30	1370.90	158.40	398.20	556.60	158.40	397.70	556.10	0.00

				Ū			s and Expe	inantaro						(₹Lac)
Scheme	Sub-head/Scheme	S	CSP 2017-18	8	S	CSP 2018-1	9	Estima	ates of Exper	nditure		SCSP	2019-20	<b>``</b>
Code	Γ	Actu	al Expendit	ure	Anticip	ated Exper	nditure	2019-2	0 (Eligible P	ortion)	Estimates	of SCSP Ex	penditure	Capital Content
		CS	SS	Total	CS	SS	Total	CS	SS	Total	CS	SS	Total	out of Col.14
1	2	3	4	5	6	7	8	9	10	11	12	13	14	15
	URBAN DEVELOPMENT													
UD- 07/6(i)	Municipal Development Funds(MDF)	0.00	0.00	0.00	0.00	0.00	0.00	0.00	1207.00	1207.00	0.00	277.61	277.61	277.61
CS(UD)- 40	Swachh Bharat Mission (Urban) (60:40)	1120.00	0.00	1120.00	2937.28	1280.00	4217.28	5179.80	3453.20	8633.00	1191.35	794.24	1985.59	1985.59
CS(UD)- 41	Mission for Development of 100 smart cities (50:50)	0.00	0.00	0.00	7040.00	8000.00	15040.00	14800.00	14800.00	29600.00	2484.00	2484.00	4968.00	4968.00
CS(UD)- 42	Atal Mission for rejuvenation and urban transformation {AMRUT} (50:50)	535.00	0.00	535.00	8000.00	0.00	8000.00	25000.00	45000.00	70000.00	5750.00	5750.00	11500.00	11500.00
	CSS-Flagship scheme													
CS(UD)- 15	Jawahar Lal Nehru National Urban Renewal Mission (JNNURM)													
i)	Urban Infrastructure and Governance (UIG) (50:20:30) (Gol: State: ULBs)	0.00	0.00	0.00	1500.00	0.00	1500.00	7400.00	0.00	7400.00	1702.00	0.00	1702.00	1702.00
	CSS-Other Schemes													
CS(UD)- 38	National Urban Livelihood Mission (NULM) (60:40)	0.00	0.00	0.00	192.00	128.00	320.00	1000.20	666.80	1667.00	230.05	153.36	383.41	153.36
	New Schemes													
CS (UD)-43	Pradhan Mantri Awaas Yojana(PMAY)100% CSS													
CS(UD)- 43(i)	PMAY - In Situ Slum Re- development(Vertical -i)(100% CS)	0.00	0.00	0.00	0.00	0.00	0.00	2000.00	0.00	2000.00	1000.00	0.00	1000.00	0.00
CS(UD)- 43(ii)	PMAY - Beneficiary Led Construction (Vertical -iv)(100% CS)	0.00	0.00	0.00	0.00	0.00	0.00	20000.00	0.00	20000.00	4600.00	0.00	4600.00	0.00
	Total	1655.00	0.00	1655.00	19669.28	9408.00	29077.28	75380.00	65127.00	140507.00	16957.40	9459.21	26416.61	20586.56
	INFORMATION AND PUBLICITY													
IP-01/IP 1 & IP 2	Purchase/Production of Films and Display Advertisement	0.00	229.48	229.48	0.00	1024.00	1024.00	0.00	3500.00	3500.00	0.00	1120.00	1120.00	0.00
IP-08 /IP 5 & IP 8	Purchase of books for library at headquarter and purchase/ production of literature	0.00	0.00	0.00	0.00	0.01	0.01	0.00	0.40	0.40	0.00	0.13	0.13	0.00
	Total	0.00	229.48	229.48	0.00	1024.01	1024.01	0.00	3500.40	3500.40	0.00	1120.13	1120.13	0.00

Scheme	Sub-head/Scheme	2	CSP 2017-18	3	9	CSP 2018-19	)	Estima	ates of Expen	diture		SCSP	2019-20	(₹Lac)
Code			al Expendit			pated Expen			0 (Eligible P		Estimates	of SCSP Ex		Capital Content
		CS	SS	Total	CS	SS	Total	CS	SS	Total	CS	SS	Total	out of Col.14
1	2	3	4	5	6	7	8	9	10	11	12	13	14	15
	SOCIAL JUSTICE & EMPOWERMENT (WELFARE OF SCs)													
14/00	State Level Schemes													
WSC- 05(i)	Attendance scholarship to SC Primary girl students	0.00	0.00	0.00	0.00	0.00	0.00	0.00	916.65	916.65	0.00	916.65	916.65	0.00
WSC-07	New Courses/ Vocational Training in ITIs for SC Students (Staff expenditure, scholarship to SC students etc.)	0.00	0.00	0.00	0.00	325.92	325.92	0.00	500.00	500.00	0.00	500.00	500.00	0.00
WSC- 09(i)	Ashirwad to SC Girls/Widows/ Divorcees and the Daughters of Widows at the time of their marriages	0.00	7858.89	7858.89	0.00	8500.00	8500.00	0.00	10000.00	10000.00	0.00	10000.00	10000.00	0.00
WSC-12	Construction of Building for the Welfare Department at the State Head Quarter (Now 50:50)	0.00	0.00	0.00	0.00	0.00	0.00	0.01	0.01	0.02	0.01	0.01	0.02	0.02
WSC-50	Loan waiver scheme for PSCFC	0.00	1766.00	1766.00	0.00	2774.80	2774.80	0.00	1.00	1.00	0.00	1.00	1.00	0.00
	CSS-Other schemes													
CS(WSC) 05/01-34-	Scholarship for Post Matric	11573.05	403.13	11976.18	32739.00	6079.00	38818.00	73921.00	6079.00	80000.00	73921.00	6079.00	80000.00	0.00
CS(WSC) 02	Babu Jagjivan Ram Chhatrawas Yojana-Construction of Hostels for SC Girls in Schools/Colleges (100% Gol)	251.34	0.00	251.34	1.00	0.00	1.00	1.00	0.00	1.00	1.00	0.00	1.00	1.00
05/03-33	Babu Jagjivan Ram Chhatrawas Hostels for SC Boys & Girls in Schools & Colleges. (50:50) (Gol:GoP) (Shifted from Non Plan)	0.00	0.00	0.00	1.00	0.00	1.00	0.00	1.00	1.00	0.00	1.00	1.00	1.00
CS(WSC) 06/10-50	Implementation of Protection of Civil Rights Act -1955 and the Scheduled Caste & the Scheduled Tribes (Prevention of Atrocities Act 1989) (Shifted from Non Plan) (50:50)	0.00	0.00	0.00	365.00	365.00	730.00	500.00	500.00	1000.00	500.00	500.00	1000.00	0.00

Scheme	Sub-head/Scheme	S	CSP 2017-1	8	5	SCSP 2018-1	9	Estima	ates of Exper	nditure		SCSP	2019-20	(₹Lac)
Code		-	ual Expendi	-		pated Exper	-		0 (Eligible P		Estimates	of SCSP Ex		Capital Content
		CS	SS	Total	CS	SS	Total	CS	SS	Total	CS	SS	Total	out of Col.14
1	2	3	4	5	6	7	8	9	10	11	12	13	14	15
WSC-01	Share Capital Contribution to PSCFC (State Share 51% & Gol 49%)	164.06	296.73	460.79	1347.00	542.00	1889.00	1347.00	542.00	1889.00	1347.00	542.00	1889.00	0.00
CS(WSC) 04	Pre-Matric Scholarship for Scheduled Caste Students Studying in Class ixth and xth (100% GOI)	0.00	0.00	0.00	1843.00	4641.44	6484.44	1843.00	4641.44	6484.44	1843.00	4641.44	6484.44	0.00
CS(WSC) 53	Pradhan Mantri Adarsh Gram Yojana (PMAGY) in SC Villages (50:50)	132.00	132.00	264.00	1610.00	1050.00	2660.00	3000.00	0.00	3000.00	3000.00	0.00	3000.00	3000.00
	Total (State Level)	12120.45	10456.75	22577.20	37906.00	24278.16	62184.16	80612.01	23181.10	103793.11	80612.01	23181.10	103793.11	3002.02
	District Level Schemes													
WSC(D)- 01	Construction of Dr. B.R. Ambedkar Bhawans and their operation	0.00	0.00	0.00	0.00	15.00	15.00	0.00	26.00	26.00	0.00	26.00	26.00	1.00
WSC(D)- 02	Award to SC Sports Students (6-12 classes)	0.00		0.00	0.00	25.00	25.00	0.00	25.00	25.00	0.00	25.00		
	Total (District Level)	0.00	0.00	0.00	0.00	40.00	40.00	0.00	51.00	51.00	0.00	51.00	51.00	1.00
	Total (State + District)	12120.45	10456.75	22577.20	37906.00	24318.16	62224.16	80612.01	23232.10	103844.11	80612.01	23232.10	103844.11	3003.02
	SOCIAL SECURITY & WELFARE													
	State Level Schemes													
SSW-03	Old Age Pension (Social Security Fund)	0.00	34587.77	34587.77	0.00	89610.00	89610.00	0.00	175000.00	175000.00	0.00	87523.50	87523.50	0.00
SSW-04	Financial Assistance to Disabled Persons (Social Security Fund)	0.00	4343.75	4343.75	0.00	0.00	0.00	0.00	0.00	0.00	0.00	0.00	0.00	0.00
SSW-06	Awareness against Drug abuse	0.00	0.00	0.00	0.00	34.51	34.51	0.00	0.00	0.00	0.00	0.00	0.00	0.00
SSW-10	State Award to handicapped (Clubbed scheme with SSW-09 Celebration of World Disabled day State Award to handicapped )	0.00	3.20	3.20	0.00	0.00	0.00	0.00	0.00	0.00	0.00	0.00	0.00	0.00
SSW-12	Assistance to various Homes/Institutions run by Social Security Department (Clubbed with SSW-11, 13, 14)	0.00	0.00	0.00	0.00	0.00	0.00	0.00	200.00	200.00	0.00	64.00	64.00	0.00
WCD-02	Financial Assistance to dependent children (Social Security Fund)	0.00	3531.02	3531.02	0.00	0.00	0.00	0.00	0.00	0.00	0.00	0.00	0.00	0.00

Scheme	Sub-head/Scheme	S	CSP 2017-1	8	S	SCSP 2018-1	9	Estima	tes of Exper	nditure		SCSP	2019-20	(₹Lac)
Code	Γ	Actu	al Expendit	ture	Antici	pated Exper	diture	2019-20	0 (Eligible P	ortion)	Estimates	of SCSP Ex	penditure	Capital Content
		CS	SS	Total	CS	SS	Total	CS	SS	Total	CS	SS	Total	out of Col.14
1	2	3	4	5	6	7	8	9	10	11	12	13	14	15
	Financial Assistance to Widows & Destitute Women (Social Security Fund)	0.00	9992.73	9992.73	0.00	0.00	0.00	0.00	0.00	0.00	0.00	0.00	0.00	0.00
	Mai Bhago Vidya (EDU) Scheme (Free Bicycle to all girl students studying in class 9th to 12th)	0.00	0.00	0.00	0.00	640.00	640.00	0.00	1500.00	1500.00	0.00	480.00	480.00	0.00
	Attendance scholarship to handicapped girl students in rural area	0.00	0.00	0.00	0.00	25.00	25.00	0.00	58.00	58.00	0.00	29.00	29.00	0.00
CS(WCD )-17	Universalization of Women Helpline (100%-Gol)	9.24	0.00	9.24	0.00	0.00	0.00	0.00	0.00	0.00	0.00	0.00	0.00	0.00
CS(WCD )-18	Swadhar Greh Scheme (60:40) (50:50 w.e.f. December 2017)	2.34	2.34	4.68	6.00	4.00	10.00	12.00	8.00	20.00	6.00	4.00	10.00	0.00
CS(WCD )-19	Mahila Shakti Kendra (MSK)	0.00	0.00	0.00	0.00	0.00	0.00	66.00	44.00	110.00	33.00	22.00	55.00	0.00
	New scheme													
SSW-17	Setting up of Old Age Homes	0.00	0.00	0.00	0.00	0.00	0.00	0.00	2763.00	2763.00	0.00	884.16	884.16	465.28
	CSS-Other schemes													
)-08	Establishment of State Resource Centre for Women under National Mission for Empowerment of Women (100% Gol) now (60:40)	0.40	1.60	2.00	3.00	2.00	5.00	12.00	8.00	20.00	6.00	4.00	10.00	0.00
)-02	Pradhan Mantri Matru Vandana Yojana (PMMVY) (60:40) (Previouly: Maternity Benefit Programme) (Direct Release by Gol to AD w.e.f. September 2017.)	231.86	154.57	386.43	0.00	2338.00	2338.00	572.60	2741.73	3314.33	396.90	1444.60	1841.50	0.00
	Child Protection Services (Earlier name: Integrated Child Protection Scheme (ICPS) (60:40) )	105.61	70.41	176.02	337.20	224.80	562.00	1200.00	800.00	2000.00	600.00	400.00	1000.00	175.00
	Total (State Level)	349.45	52687.39	53036.84	346.20	92878.31	93224.51	1862.60	183122.73	184985.33	1041.90	90855.26	91897.16	640.28

(₹lac)

Scheme	Sub-head/Scheme	S	CSP 2017-1	8	S	CSP 2018-1	9	Estima	tes of Expen	diture		SCSP	2019-20	(₹Lac)
Code		-	al Expendit	-	-	pated Expen	-		) (Eligible Po		Estimates	of SCSP Ex		Capital Content
		CS	SS	Total	CS	SS	Total	CS	SS	Total	CS	SS	Total	out of Col.14
1	2	3	4	5	6	7	8	9	10	11	12	13	14	15
	District Level Schemes													
	CSSFlagship schemes													
SSW(D)- 01	National Social Assistance Programme (ACA) 100% Gol													
SSW(D)- 01(i)	Indira Gandhi National Old Age Pension	458.91	0.00	458.91	0.00	0.00	0.00	5400.00	0.00	5400.00	2970.00	0.00	2970.00	0.00
01(ii)	National Family Benefit Scheme	62.40	0.00	62.40	193.70	0.00	193.70	600.00	0.00	600.00	330.00	0.00	330.00	0.00
01(iii)	Indira Gandhi National Widow Pension Scheme	155.37	0.00	155.37	0.00	0.00	0.00	750.00	0.00	750.00	412.50	0.00	412.50	0.00
SSW(D)- 01(iv)	Indira Gandhi National Disabled Pension Scheme	11.72	0.00	11.72	0.00	0.00	0.00	400.00	0.00	400.00	220.00	0.00	220.00	0.00
	Total (District level)	688.40	0.00	688.40	193.70	0.00	193.70	7150.00	0.00	7150.00	3932.50	0.00	3932.50	
	Total (State + District)	1037.85	52687.39	53725.24	539.90	92878.31	93418.21	9012.60	183122.73	192135.33	4974.40	90855.26	95829.66	640.28
	NUTRITION													
	District Level Schemes													
NT(D)-03	Nutrition (Kishori Shakti Yojana)	0.00	17.66	17.66	0.00	0.00	0.00	0.00	0.00	0.00	0.00	0.00	0.00	0.00
NT(D)-08	NABARD Aided Project for Construction of Buildings of Anganwadi Centres in the State (85:15) (NABARD:State Government)	0.00	0.00	0.00	0.00	0.70	0.70	0.00	250.00	250.00	0.00	175.00	175.00	175.00
	CSS-Flagship Schemes													
NT(D)-01	Nutrition ICDS (50% of Actual Expenditure Reimbursed by Gol) (50:50) (SNP)	1152.18	1236.74	2388.92	3800.00	3833.00	7633.00	7000.00	7000.00	14000.00	4900.00	4900.00	9800.00	0.00
NT(D)-04 (I)	Construction of Buildings of Anganwadi Centres under Re- structured ICDS Scheme (60:40)	0.00	0.00	0.00	30.71	10.24	40.95	0.60	0.40	1.00	0.42	0.28	0.70	0.70
	CSS-Other schemes													
NT(D)-02	Scheme for Adolescent Girls (SAG) (Previouly: Rajiv Gandhi Scheme for Empowerment of Adolescent Girls (RGSEAG)-SABLA (SNP 50:50) Training (60:40))	261.85	251.10	512.95	243.61	214.89	458.50	348.02	306.98	655.00	243.61	214.89	458.50	0.00

						e Estimate	•							( ₹ Lac)
Scheme	Sub-head/Scheme	S	CSP 2017-1	8	S	CSP 2018-1	9	Estima	ates of Exper	nditure		SCSP	2019-20	
Code		Actu	al Expendit	ture	Anticip	oated Expen	diture	2019-2	0 (Eligible P	ortion)	Estimates	of SCSP Ex	penditure	Capital Content
		CS	SS	Total	CS	SS	Total	CS	SS	Total	CS	SS	Total	out of Col.14
1	2	3	4	5	6	7	8	9	10	11	12	13	14	15
NT(D)-09	National Creche Scheme (Earlier name: National Creche Scheme for the Children of Working Mothers) (60:40)	6.13	3.98	10.11	33.89	22.49	56.38	106.14	70.76	176.90	74.30	49.53	123.83	0.00
	New Scheme													
NT(D)-07	POSHAN Abiyaan - National Nutrition Mission(NNM)	0.00	0.00	0.00	0.00	0.00	0.00	8529.56	2132.40	10661.96	5970.69	1492.68	7463.37	0.00
NT(D)-10	Construction of Anganwari Centre Buildings under MGNREGA in covergence with Integrated Child Development Service Scheme 60:40	0.00	0.00	0.00	0.84	0.56	1.40	0.60		1.00	0.42	0.28	0.70	0.70
	Total	1420.16	1509.48	2929.64	4109.05	4081.88	8190.93	15984.92	9760.94	25745.86	11189.44	6832.66	18022.10	176.40
	LABOUR & LABOUR WELFARE													
Α	Labour													
LW-04	Child Labour-Rehabilitation Fund	0.00	0.00	0.00	0.00	10.48	10.48	0.00	20.00	20.00	0.00	10.00	10.00	0.00
	CSS-Optional/others													
LW-01	Rehabilitation of bonded labourers (50:50) (converted into 100% CSS from 2017-18)	9.40	0.00	9.40	110.00	0.00	110.00	3.60	111.80	115.40	0.90	55.90	56.80	0.00
	Sub-Total (A)	9.40	0.00	9.40	110.00	10.48	120.48	3.60	131.80	135.40	0.90	65.90	66.80	0.00
В	Employment Generation													
EG-01	Setting up of new Department of Employment Generation and Training (Skill Development and Training)	0.00	0.00	0.00	0.00	0.25	0.25	0.00	1.00	1.00	0.00	0.25	0.25	0.00
EG-02	Centre for Training and Employment of Punjab Youth (C- PYTE)	0.00	200.00	200.00	0.00	225.00	225.00	0.00	900.00	900.00	0.00	225.00	225.00	0.00
EG-03	Grant-in-aid to Maharaja Ranjit Singh Armed Forces Services Preparatory Institute Ajitgarh (Corpus Fund)	0.00	0.00	0.00	0.00	10.00	10.00	0.00	128.34	128.34	0.00	12.84	12.84	0.00
EG-06	Grant-in-aid to Mai Bhago Armed Forces Preparatory Institute (for Girls), Mohali	0.00	0.00	0.00	0.00	30.00	30.00	0.00	300.00	300.00	0.00	30.00	30.00	0.00

Scheme	Sub-head/Scheme	S	CSP 2017-1	8	S	CSP 2018-1	9	Estima	ates of Expe	nditure		SCSP	2019-20	(₹Lac)
Code			al Expendit			ated Exper			0 (Eligible P		Estimates	of SCSP Ex		Capital Content
		CS	SS	Total	cs	SS	Total	CS	SS	Total	CS	SS	Total	out of Col.14
1	2	3	4	5	6	7	8	9	10	11	12	13	14	15
EG-07	Shaheed Bhagat Singh Employment Generation Scheme													
EG-07 (i)	Yari Enterprises	0.00	0.00	0.00	0.00	0.25	0.25	0.00	500.00	500.00	0.00	125.00	125.00	0.00
EG-07 (ii)	Aapni Gadi Aapna Rozgar Scheme	0.00	0.00	0.00	0.00	0.25	0.25	0.00	500.00	500.00	0.00	125.00	125.00	0.00
EG-07(iii)	Hara Tractor (35 to 50 HP)	0.00	0.00	0.00	0.00	0.10	0.10	0.00	1.00	1.00	0.00	0.10	0.10	0.00
EG-09	Setting up of Gen Sham Singh Attariwala Preparatory for armed forces at Amritsar	0.00	0.00	0.00	0.00	0.10	0.10	0.00	110.00	110.00	0.00	10.00	10.00	10.00
	New Scheme													
EG-14	Urban Employment programme	0.00	0.00	0.00	0.00	0.00	0.00	0.00	9000.00	9000.00	0.00	2880.00	2880.00	0.00
	CSS-optional/others													
CS(EG)- 45	Skill Development Mission-Model Career Center, Bathinda (100%)	0.00	0.00	0.00	12.91	0.00	12.91	51.62	0.00	51.62	12.91	0.00	12.91	
	Sub-Total (B)	0.00	200.00	200.00	12.91	265.95	278.86	51.62	11440.34	11491.96	12.91	3408.19	3421.10	10.00
С	Industrial Training													
ITI-01	Upgradation of Industrial Training Institutes into Centres of Excellence in Punjab (75:25)	0.00	0.00	0.00	149.25	49.75	199.00	0.00	350.00	350.00	0.00	110.39	110.39	110.39
ITI-03	Upgradation of Infrastructure, Machinery, Equipment and Construction of new Buildings for existing Government Industrial Training Institutes	0.00	314.00	314.00	0.00	0.00	0.00	0.00	1.00	1.00	0.00	0.32	0.32	0.32
ITI-05	Provision of deficit budget under the "Introduction of Hospitality Courses" with the assistance of Ministry of Tourism, Govt. of India	0.00	0.00	0.00	0.00	5.50	5.50	0.00	100.00	100.00	0.00	25.00	25.00	0.00
ITI-07	Provision of Free Text Books and Tool Kits to the Scheduled Castes	0.00	0.00	0.00	0.00	100.00	100.00	0.00	100.00	100.00	0.00	100.00	100.00	0.00
ITI-15	Upgradation of Govt. ITI Ludhiana into Model ITI (70:30) {Renamed as Upgradation of Govt. ITI into Model ITIs (70:30)}	0.00	0.00	0.00	0.64	0.64	1.28	0.00	0.00	0.00	0.00	0.00	0.00	0.00

Scheme	Sub-head/Scheme	S	CSP 2017-18	8	5	CSP 2018-1	<b>a</b>	Fstima	ites of Expen	diture		SCSP	2019-20	(₹Lac)
Code	Sub-fiead/Scheme	_	al Expendit	-	-	ated Expen	-		0 (Eligible Po		Estimates	of SCSP Ex		Capital Content
		CS	SS	Total	CS	SS	Total	CS	SS	Total	CS	SS	Total	out of Col.14
1	2	3	4	5	6	7	8	9	10	11	12	13	14	15
	New Schemes													
ITI-18	Skill acquisition and knowledge awareness for livelihood promotion (SANKALP)	0.00	0.00	0.00	0.00	0.00	0.00	712.20	474.80	1187.00	178.05	118.70	296.75	0.00
ITI-19	Opening of New ITIs in the State of Punjab	0.00	0.00	0.00	0.00	0.00	0.00	0.00	1468.00	1468.00	0.00	448.00	448.00	448.00
	CSS- other schemes													
ITI-16	Pradhan Mantri Kushal Vikas Yojana (100% CS)	0.00	0.00	0.00	0.00	0.00	0.00	1847.72	0.00	1847.72	460.00	0.00	460.00	0.00
CS(ITI)- 01	Skill Development Mission/ Initiative Scheme (100%)	0.00	0.00	0.00	270.25	0.00	270.25	1081.00	0.00	1081.00	270.25	0.00	270.25	0.00
CS-(ITI)- 02	Placement Linked Skill Development Projects under Deen Dayal Upadhyaya Grameen Kaushalya Yojana (DDU-GKY) (60:40)	554.00	185.00	739.00	179.25	207.00	386.25	1260.00	840.00	2100.00	315.00	210.00	525.00	0.00
ITI-12	New and upgradation of ITIs/Skill Development Centres at Gurdaspur, Ludhiana, Roopnagar, SAS nagar & Fatehgarh Sahib (ACA)	0.00	0.00	0.00	0.00	0.00	0.00	1560.00	0.00	1560.00	390.00	0.00	390.00	390.00
	New Scheme													
ITI-20	Skills Strengthening for Industrial Value Enhancements (STRIVE)	0.00	0.00	0.00	0.00	0.00	0.00	2000.00	0.00	2000.00	500.00	0.00	500.00	475.00
	Sub-Total (C)	554.00	499.00	1053.00	599.39	362.89	962.28	8460.92	3333.80	11794.72	2113.30	1012.41	3125.71	1423.71
	Total (A+B+C)	563.40	699.00	1262.40	722.30	639.32	1361.62	8516.14	14905.94	23422.08	2127.11	4486.50	6613.61	1433.71
	DEFENCE SERVICES WELFARE													
DSW-02	Training scheme for the wards of ex- servicemen and others for entry to Technical/Non-Technical Trades of Defence/Para military forces	0.00	33.44	33.44	0.00	40.00	40.00	0.00	170.67	170.67	0.00	42.67	42.67	0.00
	Total	0.00	33.44	33.44	0.00	40.00	40.00	0.00	170.67	170.67	0.00	42.67	42.67	0.00

Scheme	Sub-head/Scheme	S	CSP 2017-1	8	ŝ	SCSP 2018-1	9	Estima	ates of Exper	nditure		SCSP	2019-20	
Code		Actı	ual Expendi	ture	Antici	pated Exper	nditure	2019-2	20 (Eligible P	Portion)	Estimates	of SCSP Ex	penditure	Capital Content
		CS	SS	Total	CS	SS	Total	CS	SS	Total	CS	SS	Total	out of Col.14
1	2	3	4	5	6	7	8	9	10	11	12	13	14	15
	HOME AFFAIRS AND JUSTICE													
	Training to unemployed youth at Police Security Training Institute(PSTI), Jahankhelan for service in security sector through Punjab Police Security Corporation(PPSC) Ltd.	0.00	0.00	0.00	0.00	0.00	0.00	0.00	50.00	50.00	0.00	12.50	12.50	0.00
	Total	0.00	0.00	0.00	0.00	0.00	0.00	0.00	50.00	50.00	0.00	12.50	12.50	0.00
	Grand Total	82105.66	136441.20	218546.86	181756.19	315282.03	497038.22	575889.30	1203057.33	1778946.63	261111.90	364882.66	625994.56	130114.42

## SCHEDULED CASTES SUB PLAN 2019-20

			SCSP	SCSP 2018-19		SCSP 2019-20
Scheme code	Sub-head/Scheme/Item	Unit	2017-18 Achievements	Target	Anticipated Achievements	2019-20 Target
1	2	3	4	5	6	7
	DAIRY DEVELOPMENT					
DD-05	Promotion of dairy farming as livelihood for SC beneficiaries.	Trainees	-	1,200	600	1,200
	INDUSTRY AND MINERAL					
VSI-23	State scheme for awareness and enterpreneurship development to promote SCs under Stand Up India Project.	Trainees	-	15,000	7,500	15,000
	RURAL DEVELOPMENT					
RDE(S)-01	Pardhan Mantri Awaas Yojana(G) (60:40) Earlier: Indira Awaas Yojana	Houses (Construction/ upgradation)	Ist instalment (Rs. 1371.30 lac) paid to 4571 beneficiaries, 2nd instalment (Rs. 1043.28 lac) paid to 1449 beneficiaries, 3rd instalment (Rs. 7.92 lac) paid to 44 beneficiaries.	13,300	7,200	8,000
RDE(S)-02	Punjab Pendu Aawas Yozana {Mukh Mantri Awaas Yojana (Gramin/Rural)}	Houses (Construction/ upgradation)	-	-		
	SPORTS AND YOUTH SERVICES					
YS-07/YS-16	Free smart mobile phones to the youth	Nos.	-	6,400	32,000	32,000

## SCHEDULED CASTES SUB PLAN 2019-20

<b>.</b>			SCSP	SCS	SCSP 2019-20	
Scheme code	Sub-head/Scheme/Item	Unit	2017-18 Achievements	Target	Anticipated Achievements	2019-20 Target
1	2	3	4	5	6	7
	SOCIAL JUSTICE & EMPOWERMENT (WELFARE OF SCs)					
CS(WSC) 05/01-34	Scholarship for Post Matric Students for Scheduled Castes. (100% Gol)(Shifted from Non Plan).	No.	3,96,112	3,41,000	3,41,000	2,60,000
WSC-01	Share Capital Contribution to PSCFC (State Share 51% & Gol 49%) (direct release by Gol).	Beneficiaries	342	1,400	1,400	1,400
WSC(D)-02	Award to SC Sports Students (6-12 classes)	No.	-	3,300	3,300	3,300
WSC-05(i)	Attendance scholarship to SC Primary girl students.	No.	-	1,83,330	1,83,330	1,83,000
WSC-09(i)	Ashirwad to SC girls/widows/Divorcees and the daughters of widows at the time of their marriage	No.	45,449	47,619	40,476	47,619
WSC-07	New courses/vocational training in ITIs for SC students (staff expenditure, scholarship to SC students etc.)	No.	Nil	Nil	6,110	6,110
CS(WSC)-53	Pardhan Mantri Adarsh Gram Yojna (50:50)	Villages	12	266	100	100
WSC-50	Loan waiver scheme for PSCFC	Beneficiaries	8,661	9,116	5,598	
	SOCIAL SECURITY					
WCD-05	Mai Bhago Vidya (Edu.) Scheme (Free bicycle to all girl students studying in class 9th to 12th)	No.	-	21,300	22,226	16,670
SSW-04	Financial Assistance to Disabled Persons (Social Security Fund)	No.	73,590	78,900	82,200	83,300
WCD-03	Financial Assistance to Widows & Destitute Women (Social Security Fund)	No.	1,60,603	1,23,300	1,88,244	1,55,300
SSW-03	Old Age Pension (Social Security Fund)	No.	5,72,093	6,44,000	9,95,700	9,72,000
WCD-02	Financial Assistance to dependent children(Social Security Fund)	No.	56,390	61,100	65,000	66,670

## SCHEDULED CASTES SUB PLAN 2019-20

			SCSP	SCSP 2018-19		SCSP 2019-20
Scheme code	Sub-head/Scheme/Item	Unit	2017-18 Achievements	Target	Anticipated Achievements	2019-20 Target
1	2	3	4	5	6	7
SSW(D)-01	National Social Assistance Programme (ACA)					
(i)	Indira Gandhi National Old Age Pension	No.	70,252	99,000	99,000	99,000
(ii)	National Family Benefit Programme	No.	658	1,650	968	1,650
(iii)	Indira Gandhi National Widow Pension Scheme	No.	9,844	11,000	11,000	11,000
(iv)	Indira Gandhi National Disabled Pension Scheme	No.	2,884	5,500	5,500	5,500
	NUTRITION					
NT(D)-01	Nutriton (ICDS)	No.	5,14,238	9,10,780	9,10,780	12,10,500
NT(D)-02	Scheme for adolescent girls (Earlier Rajiv Gandhi Scheme for empowerment of adolescent girls- "Sabla")	No.	1,38,028	50,329	50,329	50,329
	HOUSING					
CS(HG)-1 (i)	Pradhan Mantri Awass Yojana, Housing for all (Urban) (100% CS)	Houses (Construction/ upgradation)	-	8,800	8,800	8,800
HG-04	Houses for houselss (Punjab Shehri Awaas Yojana) (Previously: Mukh Mantri Awas Yojana (MMAY), Urban)	Houses (Construction/ upgradation)	-	115	N.A	N.A
	DEFENCE SERVICES WELFARE					
DSW-02	Training scheme for the wards of ex-servicemen and others for entry to Technical/Non-Technical Trades of Defence/Para military forces.	No.	900	900	900	900
	EMPLOYMENT GENERATION					
EG-02	Centre for Training and Employment of Punjab Youth (C-PYTE)	Trainees	1,901	1,500	1,500	1,500

### SCHEDULED CASTES SUB PLAN 2019-20

		Unit	SCSP	SCS	SCSP	
Scheme code	Sub-head/Scheme/Item	Unit	2017-18 Achievements	Target	Anticipated Achievements	2019-20 Target
1	2	3	4	5	6	7
EG-07	Shaheed Bhagat Singh Yari Enterprises	Beneficiaries	-	1,00,000	-	10,000
EG-08	Shaheed Bhagat Singh Apni Gaddi Apna Rozgar	Beneficiaries	-	1,00,000	-	125
EG-09	Shaheed Bhagat Singh Hara Tractor (35 to 50 HP)	Beneficiaries	-	25,000	-	-
	INDUSTRIAL TRAINING					
ITI-07	Provision of Free Text Books and Tool Kits to the Scheduled Castes	Beneficiaries	-	3,500	3,500	3,500

### STATEMENT - IV

### SCHEDULED CASTES SUB PLAN 2019-20 SPECIAL CENTRAL ASSISTANCE PROGRAMME Subhead-wise Allocation, Expenditure and Physical Targets and Achievements

Sr.	Subhead/Scheme	2017-18		2018-19			2019-20
No.		Expenditure	Approved Outlay	Anticipated Expenditure	Anticipated Physical Achievement	Approved Outlay	Physical Targets (Nos.)
1	2	3	4	5	6	7	8
I	SOCIAL JUSTICE & EMPOWERMENT (WELFARE OF SCs)						
A	Directorate of Social Justice, Empowerment and Minorities	110.00	1441.11	1278.21	12015	1386.20	13250
В	Directorate of Scheduled Castes Sub Plan	358.92	2491.39	2015.68	19656	1985.80	19276
	Sub Total I (A+B)	468.92	3932.50	3293.89	31671	3372.00	32526
II	Animal Husbandry	9.00	141.00	141.00	1500	141.00	1500
III	Dairy Development	0.00	68.00	68.00	972 camps	68.00	1000 camps
IV	Industries (Punjab Infotech)	75.41	258.50	231.00	3300	319.00	4400
V	New and Renewable Sources of Energy (PEDA)	0.00	100.00	100.00	38 villages	100.00	50 villages
	Grand Total (I-V)	553.33	4500.00	3833.89	36471 Bens, 972 camps, 38 Villages	4000.00	38426 Bens, 1000 camps, 50 Villages

### STATEMENT - V

### SCHEDULED CASTES SUB PLAN 2019-20 SPECIAL CENTRAL ASSISTANCE PROGRAMME Scheme -wise Allocation and Expenditure

Code No.	Subhead/Scheme	2017-18	201	18-19	2019-20
		Expenditure	Approved Outlay	Anticipated Expenditure	Approved Outlay
1	2	3	4	5	6
Ι	SOCIAL JUSTICE & EMPOWERMENT (WELFARE OF SCs)				
Α	DIRECTORATE OF SOCIAL JUSTICE, EMPOWERMENT AND MINORITIES				
SCA(SC)-1	Setting up of Institutes for training in typing and Stenography to below poverty line SCs	110.00	148.61	138.93	123.70
SCA(SC)-3	Providing of equipment and raw material in 24 Training-cum- production centres of Welfare Department	0.00	10.00	7.28	10.00
SCA(SC)-4	Strengthening of 108 community centres-Providing of equipment and raw material.	0.00	31.50	31.50	31.50
SCA(SC)-10	Creation of infrastructure facilities in villages having 50% or more SC population.	0.00	700.00	500.00	700.00
SCA(SC)-12	Capital subsidy to PSCFC under bank tie-up loaning programme	0.00	500.00	500.00	500.00
SCA(SC)-18	Backend subsidy incentive for loaning schemes of PSCFC	0.00	51.00	100.50	21.00
	Sub-Total (A)	110.00	1441.11	1278.21	1386.20
В	DIRECTORATE OF SCHEDULED CASTES SUB PLAN				
SCA(SCSP)- 1	Formulation/ Monitoring/ Review and Implementation of S.C.S.P.				
(i)	Computerization of Directorate of SCSP	7.37	13.50	13.50	14.40
(ii)	Strengthening of data base - Study tours and training etc.	0.00	1.00	1.00	1.00

### STATEMENT - V

### SCHEDULED CASTES SUB PLAN 2019-20 SPECIAL CENTRAL ASSISTANCE PROGRAMME Scheme -wise Allocation and Expenditure

Code No.	Subhead/Scheme	2017-18	201	18-19	2019-20
		Expenditure	Approved Outlay	Anticipated Expenditure	Approved Outlay
1	2	3	4	5	6
SCA(SCSP)- 2	Placing of SCA funds at the disposal of District Authorities (Mother Scheme)				
(i)	Deputy Commissioners	279.39	2441.29	1965.58	1927.63
(ii)	District Welfare Officers	47.91	0.00	0.00	0.00
SCA(SCSP)- 4	Setting up of a Monitoring cell in the Directorate of SCSP for the purpose of survey/studies and evaluation.	24.25	35.60	35.60	42.77
	Sub-Total (B)	358.92	2491.39	2015.68	1985.80
	Total-I (A+B)	468.92	3932.50	3293.89	3372.00
II	ANIMAL HUSBANDRY				
SCA(AH)-1	Scheme for female buffalo calf rearing	4.50	51.00	51.00	51.00
SCA(AH)-2	Setting up of Goat/Sheep rearing units	4.50	50.00	50.00	50.00
SCA(AH)-4	Setting up of Turkey Units for BPL SCs.	0.00	0.00	0.00	0.00
SCA(AH)-6	Supply of hand driven chaff-cutter (Toka Machine) to landless/ marginal Scheduled Castes families.	0.00	40.00	40.00	40.00
	Total-II	9.00	141.00	141.00	141.00
	DAIRY DEVELOPMENT				
SCA(DD)-3	Capacity Building Programme for Scheduled castes Milk Producers (New Scheme)	0.00	68.00	68.00	68.00
	Total-III	0.00	68.00	68.00	68.00

## STATEMENT - V

## SCHEDULED CASTES SUB PLAN 2019-20 SPECIAL CENTRAL ASSISTANCE PROGRAMME Scheme -wise Allocation and Expenditure

( ₹ Lac)

Code No.	Subhead/Scheme	2017-18	201	8-19	2019-20
Coue No.	Subheau/Scheme				
		Expenditure	Approved	Anticipated	Approved
			Outlay	Expenditure	Outlay
1	2	3	4	5	6
IV	INDUSTRIES (PUNJAB INFOTECH)				
SCA(INFO)-	Computer training to 10th & 12th pass BPL SC boys/girls	75.41	0.00	0.00	0.00
1	through CAL-C.				
SCA(INFO)-	Advanced diploma in Computer Application, Accounting	0.00	198.00	176.00	0.00
2	and Publishing.				
SCA(INFO)-	Certificate course in Office Automation (Level-3)	0.00	60.50	55.00	0.00
3					
SCA(INFO)-	Certification course in Data Entry and Office Automation	0.00	0.00	0.00	198.00
4	(Level IV)				
SCA(INFO)-	Certified Graphic Designer (Level V)	0.00	0.00	0.00	121.00
5					
	Total-IV	75.41	258.50	231.00	319.00
V	NEW AND RENEWABLE SOURCES OF ENERGY (PEDA)				
SCA(PEDA)-	Providing LED based solar-photovoltaic street lights in	0.00	100.00	100.00	100.00
`1	villages having 50% or more SC population.				
	Total-V	0.00	100.00	100.00	100.00
	Grand Total (I-V)	553.33	4500.00	3833.89	4000.00

# SCHEDULED CASTES SUB PLAN 2019-20 SPECIAL CENTRAL ASSISTANCE PROGRAMME

## Physical Targets and Achievements

Code No.	Subhead/Scheme	Unit	2017-18	20	)18-19	2019-20
			Achievement	Targets	Anticipated Achievement	Targets
1	2	3	4	5	6	7
I	SOCIAL JUSTICE & EMPOWERMENT (WELFARE OF SCs)					
Α	DIRECTORATE OF SOCIAL JUSTICE, EMPOWERMENT AND MINORITIES					
SCA(SC)-1	Setting up of Institutes for training in typing and Stenography to below poverty line SCs	Trainees	136	180	150	180
SCA(SC)-3	Providing of equipment and raw material in 24 Training-cum- production centres of Welfare Department	Trainees	0	113	100	100
SCA(SC)-4	Strengthening of 108 community centres-Providing of equipment and raw material.	Trainees	0	1050	760	760
SCA(SC)-10	Creation of infrastructure facilities in villages having 50% or more SC population.	Beneficiaries	0	7000	5000	7000
SCA(SC)-12	Capital subsidy to PSCFC under bank tie-up loaning programme	Beneficiaries	0	5000	5000	5000
SCA(SC)-18	Backend subsidy incentive for loaning schemes of PSCFC	Beneficiaries	0	510	1005	210
	Sub-Total (A)		136	13853	12015	13250
В	DIRECTORATE OF SCHEDULED CASTES SUB PLAN					
SCA(SCSP)-2	Placing of SCA funds at the disposal of District Authorities (Mother Scheme)					
(i)	Deputy Commissioners	Beneficiaries/	3927	24413	19656	19276
(ii)	District Welfare Officers	Trainees	450	0	0	0
	Sub-Total (B)		4377	24413	19656	19276
	Total-I (A+B)		4513	38266	31671	32526

# SCHEDULED CASTES SUB PLAN 2019-20 SPECIAL CENTRAL ASSISTANCE PROGRAMME

## Physical Targets and Achievements

Code No.	Subhead/Scheme	Unit	2017-18	20	18-19	2019-20
			Achievement	Targets	Anticipated Achievement	Targets
1	2	3	4	5	6	7
II	ANIMAL HUSBANDRY					
SCA(AH)-1	Scheme for female buffalo calf rearing	Beneficiaries	45	500	500	500
SCA(AH)-2	Setting up of Goat/Sheep rearing units	Beneficiaries	45	500	500	500
SCA(AH)-6	Supply of hand driven chaff-cutter (Toka Machine) to landless/ marginal Scheduled Castes families.	Beneficiaries	0	500	500	500
	Total-II		90	1500	1500	1500
111	DAIRY DEVELOPMENT					
SCA(DD)-3	Capacity Building Programme for Scheduled castes Milk Producers (New Scheme)	Camps	0	972	972	1000
	Total-III		0	972	972	1000
IV	INDUSTRIES (PUNJAB INFOTECH)					
SCA(INFO)-1	Computer training to 10th & 12th pass BPL SC boys/girls through CAL-C.	Trainees	2392	0	0	0
SCA(INFO)-2	Advanced diploma in Computer Application, Accounting and Publishing.	Trainees	0	2200	2200	0
SCA(INFO)-3	Certificate course in Office Automation (Level-3)	Trainees	0	1100	1100	0
SCA(INFO)-4	Certification course in Data Entry and Office Automation (Level IV)	Trainees	0	0	0	2200
SCA(INFO)-5	Certified Graphic Designer (Level V)	Trainees	0	0	0	2200
	Total-IV		2392	3300	3300	4400
V	NEW AND RENEWABLE SOURCES OF ENERGY (PEDA)					
SCA(PEDA)-1		Villages	0	50	38	50
	having 50% or more SC population.					
	Total-V		6995	50	38	50
	Grand Total (I-V)			43066 Bens, 972 camps, 50 Villages	36471 Bens, 972 camps, 38 Villages	38426 Bens, 1000 camps, 50 Villages

#### SCHEDULED CASTES SUB PLAN 2019-20 SPECIAL CENTRAL ASSISTANCE PROGRAMME 20 Point Programme (SC Families Assisted)

Code No.	Sub-head/Scheme				SCS	P 2018-19					SCSP 2	2019-20	
		Арр	proved Ou	ıtlay	Targets	Anticip	ated Expe	enditure	Anti. Physical	Estima	tes of SCS	SP Exp.	Targets
		CS	SS	Total	(Bens.)	CS	SS	Total	Achievement (Bens.)	CS	SS	Total	(Bens.)
1	2	3	4	5	6	7	8	9	10	11	12	13	14
1	SUB PARAMETER (i)												
	SOCIAL JUSTICE & EMPOWERMENT (WELFARE OF SCs)												
	DIRECTORATE OF SOCIAL JUSTICE, EMPOWERMENT AND MINORITIES												
	students	73921.00		80000.00	341000	32739.00	6079.00	38818.00	341000	73921.00	6079.00	80000.00	260000
	Total - 1	73921.00	6079.00	80000.00	341000	32739.00	6079.00	38818.00	341000	73921.00	6079.00	80000.00	260000
2	SUB PARAMETER (ii)												
(a)	SCA to SCSP Schemes												
I	ANIMAL HUSBANDRY												
SCA(AH)-1	Scheme for female buffalo calf rearing	51.00	0.00	51.00	500	51.00	0.00	51.00	500	51.00	0.00	51.00	500
SCA(AH)-2	Setting up of Goat/Sheep rearing units	50.00	0.00	50.00	500	50.00	0.00	50.00	500	50.00	0.00	50.00	500
SCA(AH)-6	Supply of hand driven chaff-cutter (Toka Machine) to landless/ marginal Scheduled Castes families	40.00	0.00	40.00	500	40.00	0.00	40.00	500	40.00	0.00	40.00	500
	Total - 2a(I)	141.00	0.00	141.00	1500	141.00	0.00	141.00	1500	141.00	0.00	141.00	1500
II	INDUSTRIES (PUNJAB INFOTECH)												
SCA(INFO)· 2	Advanced diploma in Computer Application, Accounting and Publishing.	198.00	0.00	198.00	2200	176.00	0.00	176.00	2200	0.00	0.00	0.00	0
SCA(INFO)- 3	Certificate course in Office Automation (Level-3)	60.50	0.00	60.50	1100	55.00	0.00	55.00	1100	0.00	0.00	0.00	0

#### SCHEDULED CASTES SUB PLAN 2019-20 SPECIAL CENTRAL ASSISTANCE PROGRAMME 20 Point Programme (SC Families Assisted)

Code No.	Sub-head/Scheme				SCS	P 2018-19					SCSP	2019-20	<u> </u>
		Арр	proved Ou	utlay	Targets	Anticip	ated Exp	enditure	Anti. Physical	Estima	tes of SC	SP Exp.	Targets
		CS	SS	Total	(Bens.)	CS	SS	Total	Achievement (Bens.)	CS	SS	Total	(Bens.)
1	2	3	4	5	6	7	8	9	10	11	12	13	14
SCA (INFO)-4	Certification course in Data Entry and Office Automation (Level-4)	0.00	0.00	0.00	0	0.00	0.00	0.00	0	198.00	0.00	198.00	2200
SCA (INFO)-5	Certified Graphic Designer (Level-5)	0.00	0.00	0.00	0	0.00	0.00	0.00	0	121.00	0.00	121.00	2200
	Total - 2a(II)	258.50	0.00	258.50	3300	231.00	0.00	231.00	3300	319.00	0.00	319.00	4400
III	SOCIAL JUSTICE & EMPOWERMENT (WELFARE OF SCs)												
(i)	DIRECTORATE OF SOCIAL JUSTICE, EMPOWERMENT AND MINORITIES												
SCA(SC)-1	Setting up of Institutes for training in typing and Stenography to below poverty line SCs	148.61	0.00	148.61	180	138.93	0.00	138.93	150	123.70	0.00	123.70	180
SCA(SC)-3	Providing of equipment and raw material in 24 Training–cum- production centres of Welfare Department.	10.00	0.00	10.00	113	7.28	0.00	7.28	100	10.00	0.00	10.00	100
SCA(SC)-4	Strengthening of 108 community centres-Providing of equipment and raw material.	31.50	0.00	31.50	1050	31.50	0.00	31.50	760	31.50	0.00	31.50	760
SCA(SC)- 10	Creation of infrastructure facilities in villages having 50% or more SC population.	700.00	0.00	700.00	7000	500.00	0.00	500.00	5000	700.00	0.00	700.00	7000
SCA(SC)- 12	Capital subsidy to PSCFC under bank tie-up loaning programme.	500.00	0.00	500.00	5000	500.00	0.00	500.00	5000	500.00	0.00	500.00	5000
SCA(SC)- 18	Backend subsidy incentive for loaning schemes of PSCFC	51.00	0.00	51.00	510	100.50	0.00	100.50	1005	21.00	0.00	21.00	210
	Total - 2a(III)(i)	1441.11	0.00	1441.11	13853	1278.21	0.00	1278.21	12015	1386.20	0.00	1386.20	13250

#### SCHEDULED CASTES SUB PLAN 2019-20 SPECIAL CENTRAL ASSISTANCE PROGRAMME 20 Point Programme (SC Families Assisted)

Code No.	Sub-head/Scheme				SCS	P 2018-19					CS         SS         Total         (F           11         12         13		
		Арр	proved Ou	ıtlay	Targets	Anticip	oated Exp	enditure	Anti. Physical	Estima	tes of SCS	SP Exp.	Targets
		CS	SS	Total	(Bens.)	CS	SS	Total	Achievement (Bens.)	CS	SS	Total	(Bens.)
1	2	3	4	5	6	7	8	9	10	11	12	13	14
(ii)	DIRECTORATE OF SCHEDULED CASTES SUB PLAN												
SCA (SCSP) -2	Placing of SCA funds at the disposal of District Authorities (Mother Scheme)												
(i)	Deputy Commissioners	2441.29	0.00	2441.29	24413	1965.58	0.00	1965.58	19656	1927.63	0.00	1927.63	19276
	Total - 2a(III)(ii)	2441.29	0.00	2441.29	24413	1965.58	0.00	1965.58	19656	1927.63	0.00	1927.63	19276
	Total - 2a(III)	3882.40	0.00	3882.40	38266	3243.79	0.00	3243.79	31671	3313.83	0.00	3313.83	32526
	Total - 2a	4281.90	0.00	4281.90	43066	3615.79	0.00	3615.79	36471	3773.83	0.00	3773.83	38426
(b)	NSFDC Concessional Loans Scheme												
	SOCIAL JUSTICE & EMPOWERMENT (WELFARE OF SCs)												
	PUNJAB SCHEDULED CASTES LAND DEVELOPMENT & FINANCE CORPORATION												
	Loan Scheme in collaboration with NSFDC	750.00	0.00	750.00	500	750.00	0.00	750.00	500	750.00	0.00	750.00	500
	Total - 2b	750.00	0.00	750.00	500	750.00	0.00	750.00	500	750.00	0.00	750.00	500
	Total - 2 (2a+2b)	5031.90	0.00	5031.90	43566	4365.79	0.00	4365.79	36971	4523.83	0.00	4523.83	38926
	Total (1+2)	78952.90	6079.00	85031.90	384566	37104.79	6079.00	43183.79	377971	78444.83	6079.00	84523.83	298926

Scheme	Sub-head/Scheme	Women	SCSP 2017-18	SCSP 2018-19	SCSP 2	(₹ Lac)
code	Sub-nead/Scheme	Share				
code		Share	Actual Expenditure vis-à-vis WC	Anticipated Expenditure vis-à-vis WC	Estimates of SCSP Expenditure	Women Component (WC)
1	2	3	4	5	6	7
	SOCIAL SECURITY & WELFARE					
SSW-03	Old Age Pension (Social Security Fund)	50%	17293.89	44805.00	87523.50	43761.75
SSW-04	Financial Assistance to Disabled Persons (Social Security Fund)	50%	2171.88	0.00	0.00	0.00
WCD-02	Financial Assistance to dependent children (Social Security Fund)	50%	1765.51	0.00	0.00	0.00
WCD-03	Financial Assistance to Widows & Destitute Women (Social Security Fund)	100%	9992.73	0.00	0.00	0.00
WCD-05	Mai Bhago Vidya (EDU) Scheme (Free Bicycle to all girl students studying in class 9th to 12th)	100%	0.00	640.00	480.00	480.00
WCD-06	Attendance scholarship to handicapped girl students in rural area	100%	0.00	25.00	29.00	29.00
CS(WCD)- 17	Universalization of Women Helpline (100%-Gol)	100%	9.24	0.00	0.00	0.00
CS(WCD)- 19	Mahila Shakti Kendra (MSK)	100%	0.00	0.00	55.00	55.00
	CSS-Other schemes					
CS(WCD)- 08	Establishment of State Resource Centre for Women under National Mission for Empowerment of Women (100% Gol) now (60:40)	100%	2.00	5.00	10.00	10.00
CS(WCD)- 02	Pradhan Mantri Matru Vandana Yojana (PMMVY) (60:40) (Previouly: Maternity Benefit Programme) (Direct Release by Gol to AD w.e.f. September 2017.)	100%	386.43	2338.00	1841.50	1841.50
	District Level Schemes					
	CSSFlagship schemes					
SSW(D)- 01	National Social Assistance Programme (ACA) 100% Gol					
SSW(D)- 01(i)	Indira Gandhi National Old Age Pension	45%	206.51	0.00	2970.00	1336.50
SSW(D)- 01(ii)	National Family Benefit Scheme	44%	27.46	85.23	330.00	145.20
SSW(D)- 01(iii)	Indira Gandhi National Widow Pension Scheme	100%	155.37	0.00	412.50	412.50
SSW(D)- 01(iv)	Indira Gandhi National Disabled Pension Scheme	45%	5.27	0.00	220.00	99.00
μ	Total (I)		32016.29	47898.23	93871.50	48170.45
<b>II</b> NT(D)-03	NUTRITION Nutrition (Kishori Shakti Yojana)	100%	17.66	0.00	0.00	0.00
···( <i>D)</i> -03	CSS-Flagship Schemes	10070	17.00	0.00	0.00	0.00
CS-NT(D)- 16 NT(D)- 01	Integrated Child Development Service (ICDS)					
NT(D)-01	Nutrition ICDS (50% of Actual Expenditure Reimbursed by Gol) (50:50) (SNP)	50%	1194.46	3816.50	9800.00	4900.00

						(₹ Lac)
Scheme	Sub-head/Scheme	Women	SCSP 2017-18	SCSP 2018-19	SCSP 2	2019-20
code		Share	Actual Expenditure vis-à-vis WC	Anticipated Expenditure vis-à-vis WC	Estimates of SCSP Expenditure	Women Component (WC)
1	2	3	4	5	6	7
NT(D)-02	Scheme for Adolescent Girls (SAG) (Previouly: Rajiv Gandhi Scheme for Empowerment of Adolescent Girls (RGSEAG)-SABLA (SNP 50:50) Training (60:40)	100%	512.95	458.50	458.50	458.50
NT(D)-07	POSHAN Abiyaan - National Nutrition Mission(NNM)	50%	-	-	7463.37	3731.69
NT(D)-09	National Creche Scheme for the Children of Working Mothers (60:40)	100%	10.11	56.38	123.83	123.83
NT(D)-10	Construction of Anganwari Centre Buildings under MGNREGA in covergence with Integrated Child Development Service Scheme 60:40	50%	0.00	0.70	0.70	0.35
	Total (II)		1735.18	4332.08	17846.40	9214.37
III	SOCIAL JUSTICE & EMPOWERMENT (WELFARE OF SCs)					
WSC-05(i)	Attendance scholarship to SC Primary girl students	100%	0.00	0.00	916.65	916.65
WSC-07	New Courses/ Vocational Training in ITIs for SC Students (Staff expenditure, scholarship to SC students etc.)	45%	0.00	146.66	500.00	225.00
WSC-09(i)	Ashirwad to SC Girls/Widows/ Divorcees and the Daughters of Widows at the time of their marriages	100%	7858.89	8500.00	10000.00	10000.00
WSC(D)- 02	Award to SC Sports Students (6-12 classes)	50%	0.00	12.50	25.00	12.50
	CSS-Other schemes					
WSC-01	Share Capital Contribution to PSCFC (State Share 51% & Gol 49%)	26%	119.81	491.14	1889.00	491.14
	Total (III)		7978.70	9150.30	13330.65	11645.29
IV	MEDICAL AND PUBLIC HEALTH					
DHS-44	Bhagat Puran Singh Medical insurance scheme for poor people	47%	0.00	2256.00	0.32	0.15
DHS-66	Sarbat Sehat Bima Yojna	50%	-	-	8000.00	4000.00
DHS 01	CSS-Flagship Schemes National Rural Health Mission (NRHM) (60:40)	50%	6050.16	9212.98	21196.35	10598.18
	Total (IV)		6050.16	11468.98	29196.67	14598.33
V	EDUCATION					
A EDE-13	Elementary Education Providing computers in Government Primary Schools	50%	0.00	0.00	930.00	465.00
EDE-12	Providing Furniture to Government Primary, Middle, High and Senior Secondary Schools	50%	0.00	250.00	750.00	375.00
EDE-03/ EDE-2	CSS-Flagship Schemes Mid Day Meal Scheme (MDM) (60:40)	50%	7639.80	11454.95	18042.00	9021.00

Scheme	Sub-head/Scheme	Women	SCSP 2017-18	SCSP 2018-19	SCSP 2	(₹ Lac) 2019-20
code		Share	Actual Expenditure vis-à-vis WC	Anticipated Expenditure vis-à-vis WC	Estimates of SCSP Expenditure	Women Component (WC)
1	2	3	4	5	6	7
EDE-01	Sarv Sikhsha Abhiyan including Education Guarantee Scheme (EGS), National Program for Education of Girls at Elementary Level (NPEGEL) & Kasturba Gandhi Balika Vidyalaya (KGBV) (60:40)	50%	15321.37	29963.97	0.25	0.13
EDE-17	Samagra Shiksha Abhiyan (Elementary) (60:40)	50%	-	-	48569.73	24284.87
В	Secondary Education					
EDS-22	Dr. Hargobind Khurana scholarship for brilliant poor students	50%	0.00	167.50	160.00	80.00
EDS-29	Strengthening of 162 Senior Secondary Girls Schools and Opening of 2 new Meritorious Schools (RIDF-XXI) (85:15)	100%	0.00	1713.41	0.00	0.00
EDS-38	Free Books to general category students of 9th and 10th class & all students of 11th and 12th class	50%	0.00	200.00	200.00	100.00
EDS-02	<b>CSS-other schemes</b> Rashtriya Madhyamik Shiksha Abhiyan (RMSA) for Universalization of Secondary Education (60:40)	50%	2223.79	4039.80	0.01	0.01
EDS-47	Samagra Shiksha Abhiyan (Secondary) (60:40)	50%	-	-	32297.00	16148.50
	Total (V)		25184.96	47789.63	100948.99	50474.50
VI	INDUSTRY AND MINERALS					
VSI-22	State Scheme to promote Women entrepreneurship under standup India (WISH)	100%	0.00	18.24	24.00	24.00
	Total (VI)		0.00	18.24	24.00	24.00
VII	SCIENCE, TECHNOLOGY AND ENVIRONMENT					
SR-07	Subsidy to students of Government Schools visiting the Science City	50%	0.00	0.25	0.50	0.25
	Total (VII)		0.00	0.25	0.50	0.25
VIII	RURAL DEVELOPMENT					
RDE(S)- 01/RDE (S)-02	Mahatama Gandhi National Rural Employment Guarantee Scheme (90:10)	50%	5635.89	13000.00	40000.00	20000.00
	CSS-Flagship Schemes					
RDS(S)- 01	Strengthening/ Administration of DRDAs/Zila Parishads (60:40)	50%	250.34	187.50	1210.00	605.00
CS (RDO- 07)	Rashtriya Gram Swaraj Abhiyan	50%	-	168.49	3185.05	1592.53
RDS(D)- 08	National Rural Livelihood Mission (NRLM) (60:40)	50%	144.38	674.50	1461.00	730.50
RDE(S)-01	Pardhan Mantri Awaas Yojana(G) (60:40) Earlier: Indira Awaas Yojana	50%	1211.25	4474.19	9984.00	4992.00
	Total (VIII)		7241.86	18504.68	55840.05	27920.03

		-	•	•		(₹ Lac)
Scheme	Sub-head/Scheme	Women	SCSP 2017-18	SCSP 2018-19	SCSP 2	2019-20
code		Share	Actual Expenditure vis-à-vis WC	Anticipated Expenditure vis-à-vis WC	Estimates of SCSP Expenditure	Women Component (WC)
1	2	3	4	5	6	7
IX	URBAN DEVELOPMENT					
CS(UD)- 38	National Urban Livelihood Mission (NULM) (60:40)	37%	0.00	118.40	383.41	141.86
	Total (IX)		0.00	118.40	383.41	141.86
Х	LABOUR & LABOUR WELFARE					
	Employment Generation					
EG-06	Grant-in-aid to Mai Bhago Armed Forces Preparatory Institute (for Girls), Mohali	100%	0.00	30.00	30.00	30.00
EG-14	Urban Employment programme	30%	-	-	2880.00	864.00
	Industrial Training					
ITI-07	Provision of Free Text Books and Tool Kits to the Scheduled Castes	35%	0.00	35.00	100.00	35.00
	Total (X)		0.00	65.00	3010.00	929.00
	Grand Total (I-X)		80207.15	139345.79	314452.17	163118.08

### SCHEDULED CASTES SUB PLAN 2019-20

# Scheme-wise Estimates and Expenditure (Schemes having SCSP component from 50% to less than 100%)

Scheme Code	Sub-head/Scheme	SCSP 2017-18	SCSP 2018-19	Estimates of	SCSP 201	9-20
		Actual Expenditure	Anticipated Expenditure	Expenditure 2019-20 (Eligible Portion)	Estimates of Expenditure	-
1	2	3	4	5	6	7
	ANIMAL HUSBANDRY					
AH-01	Assistance to States for control of Animal diseases - Creation of disease free zone (60:40) (VSAH)	<50% scheme	131.94	<50% scheme	<50% scheme	-
AH-07	Upgradation of Veterinary institutions in the State under RIDF-XVII(NABARD) (95:5)	<50% scheme	<50% scheme	13.96	9.46	68
	Total	-	131.94	13.96	9.46	68
	RURAL DEVELOPMENT					
	Special Programme for Rural Development					
	CSS-Flagship Scheme					
RDS(D)-08	National Rural Livelihood Mission (NRLM) (60:40)	288.75	1349.00	2922.00	1461.00	50
	Rural Housing					
	District Level Scheme					
	CSS-Flagship Scheme					
RDE(S)-01	Pardhan Mantri Awaas Yojana(G) (60:40) Earlier: Indira Awaas Yojana	2422.50	8948.37	12480.00	9984.00	80
	Rural Employment					
	State Level Scheme					
	CSS-Flagship Scheme					
RDE(S)- 01/RDF (S)-02	Mahatama Gandhi National Rural Employment Guarantee Scheme (90:10)	11271.78	26000.00	50000.00	40000.00	80
	Total	13983.03	36297.37	65402.00	51445.00	79

### SCHEDULED CASTES SUB PLAN 2019-20

Scheme-wise Estimates and Expenditure (Schemes having SCSP component from 50% to less than 100%)

Scheme Code	Sub-head/Scheme	SCSP 2017-18	SCSP 2018-19	Estimates of	SCSP 201	9-20
		Actual Expenditure	Anticipated Expenditure	Expenditure 2019-20 (Eligible Portion)	Estimates of Expenditure	%age of col. 6 to col. 5
1	2	3	4	5	6	7
	SCIENCE, TECHNOLOGY AND ENVIRONMENT					
SR-07	Subsidy to students of Government Schools visiting the Science City	0.00	0.50	1.00	0.50	50
	Total	0.00	0.50	1.00	0.50	50
	CIVIL SUPPLIES					
CS-05	New Atta Dal Scheme	3900.00	0.00	0.00	0.00	-
CS-12	Smart Ration Card Scheme (Annapurna)	0.00	2800.00	4000.00	2800.00	70
	Total	3900.00	2800.00	4000.00	2800.00	70
	GENERAL EDUCATION					
Α	Elementary Education					
EDE-12	Providing Furniture to Government Primary, Middle, High and Senior Secondary Schools	0.00	500.00	1500.00	750.00	50
EDE-13	Providing computers in Government Primary Schools	0.00	0.00	1500.00	930.00	62
	CSS-Flagship Schemes					
EDE-03/EDE-2	Mid Day Meal Scheme (MDM) (60:40)	15279.59	22909.90	29100.00	18042.00	62
EDE-01	Sarv Sikhsha Abhiyan including Education Guarantee Scheme (EGS), National Program for Education of Girls at Elementary Level (NPEGEL) & Kasturba Gandhi Balika Vidyalaya (KGBV) (60:40)	30642.73	59927.93	0.35	0.25	71
EDE-17	Samagra Shiksha Abhiyan (Elementary) (60:40)	-	-	80775.51	48569.73	60

### SCHEDULED CASTES SUB PLAN 2019-20

# Scheme-wise Estimates and Expenditure (Schemes having SCSP component from 50% to less than 100%)

Scheme Code	Sub-head/Scheme	SCSP 2017-18	SCSP 2018-19	Estimates of	SCSP 201	9-20
		Actual	Anticipated	Expenditure	Estimates of	%age of
		Expenditure	Expenditure	2019-20	Expenditure	col. 6 to
				(Eligible Portion)		col. 5
1	2	3	4	5	6	7
В	Secondary Education					
	CSS-other schemes					
EDS-01	Information and Communication Technology (ICT) in Punjab Schools (60:40)	78.75	500.00	200.00	104.00	52
EDS-02	Rashtriya Madhyamik Shiksha Abhiyan (RMSA) for Universalization of Secondary Education (60:40)		8079.59	0.01	0.01	100
EDS-07	Grant in Aid Information and Communication Technology (ICT) Project	<50% scheme	<50% scheme	47878.52	23939.26	50
EDS-26	Vocationalisation of Education (60:40)	140.33	1229.82	0.00	0.00	-
EDS-37	Padho Punjab Padhao Punjab	<50% scheme	<50% scheme	1.00	0.50	50
С	Languages					
LA-07	Computerisation of all District Language Offices in Punjab, Chandigarh, Delhi to impart computer training.	<50% scheme	<50% scheme	30.00	15.00	50
	Total	50588.97	93147.24	160985.39	92350.75	57
	URBAN DEVELOPMENT					
CS(UD)-43(i)	PMAY - In Situ Slum Re-development(Vertical - i)(100% CS)	<50% scheme	<50% scheme	1.00	0.50	50
	Total	-	-	1.00	0.50	50

### SCHEDULED CASTES SUB PLAN 2019-20

Scheme-wise Estimates and Expenditure (Schemes having SCSP component from 50% to less than 100%)

Scheme Code	Sub-head/Scheme	SCSP 2017-18	SCSP 2018-19	Estimates of	SCSP 201	9-20
		Actual Anticipate Expenditure Expenditu		Expenditure 2019-20 (Eligible Portion)	Estimates of Expenditure	%age of col. 6 to col. 5
1	2	3	4	5	6	7
	HOUSING					
HG-04	Houses for Houseless {Punjab Shehri Awaas Yojana (Previously: Mukh Mantri Awas Yojana (MMAY), Urban)}		-	1.00	0.50	50
	Total	-	-	1.00	0.50	50
	SOCIAL SECURITY & WELFARE					
	State Level Schemes					
SSW-03	Old Age Pension (Social Security Fund)	34587.77	89610.00	175000.00	87523.50	50
SSW-04	Financial Assistance to Disabled Persons (Social Security Fund)	4343.75	0.00	0.00	0.00	-
WCD-02	Financial Assistance to dependent children (Social Security Fund)	3531.02	0.00	0.00	0.00	-
WCD-03	Financial Assistance to Widows & Destitute Women (Social Security Fund)	9992.73	0.00	0.00	0.00	-
WCD-06	Attendance scholarship to handicapped girl students in rural area	0.00	25.00	58.00	29.00	50
CS(WCD)-18	Swadhar Greh Scheme (60:40) (50:50 w.e.f. December 2017)	<50% scheme	<50% scheme	20.00	10.00	50
CS(WCD)-19	Mahila Shakti Kendra (MSK)	0.00	0.00	110.00	55.00	50

### SCHEDULED CASTES SUB PLAN 2019-20

# Scheme-wise Estimates and Expenditure (Schemes having SCSP component from 50% to less than 100%)

Scheme Code	Sub-head/Scheme	SCSP 2017-18	SCSP 2018-19	Estimates of	SCSP 201	9-20
		Actual Expenditure	Anticipated Expenditure	Expenditure 2019-20	Estimates of Expenditure	%age of col. 6 to
		-	-	(Eligible Portion)	-	col. 5
1	2	3	4	5	6	7
	CSS-Other schemes					
CS(WCD)-08	Establishment of State Resource Centre for Women under National Mission for Empowerment of Women (100% Gol) now (60:40)	2.00	5.00	20.00	10.00	50
CS(WCD)-02	Pradhan Mantri Matru Vandana Yojana (PMMVY) (60:40) (Previouly: Maternity Benefit Programme) (Direct Release by Gol to AD w.e.f. september 2017.)	386.43	2338.00	3314.33	1841.50	56
WCD-01	Integrated Child Protection Scheme (ICPS)	176.02	562.00	2000.00	1000.00	50
	Total (State Level)	53019.72	92540.00	180522.33	90469.00	50
	District Level Schemes					
	CSSFlagship schemes					
SSW(D)-01	National Social Assistance Programme (ACA) 100% Gol					
SSW(D)-01(i)	Indira Gandhi National Old Age Pension	458.91	0.00	5400.00	2970.00	55
SSW(D)-01(ii)	National Family Benefit Scheme	62.40	193.70	600.00	330.00	55
SSW(D)-01(iii)	Indira Gandhi National Widow Pension Scheme	155.37	0.00	750.00	412.50	55
SSW(D)-01(iv)	Indira Gandhi National Disabled Pension Scheme	11.72	0.00	400.00	220.00	55
	Total (District level)	688.40	193.70	7150.00	3932.50	55
	Total (State + District)	53708.12	92733.70	187672.33	94401.50	50

### SCHEDULED CASTES SUB PLAN 2019-20

Scheme-wise Estimates and Expenditure (Schemes having SCSP component from 50% to less than 100%)

Scheme Code	Sub-head/Scheme	SCSP 2017-18	SCSP 2018-19	Estimates of	SCSP 201	9-20
		Actual Expenditure	Anticipated Expenditure	Expenditure 2019-20 (Eligible Portion)	Estimates of Expenditure	-
1	2	3	4	5	6	7
	NUTRITION					
	District Level Scheme					
NT(D)-03	Nutrition (Kishori Shakti Yojana)	17.66	0.00	0.00	0.00	-
NT(D)-08	NABARD Aided Project for Construction of Buildings of Anganwadi Centres in the State (85:15) (NABARD:State Government)	0.00	0.70	250.00	175.00	70
	CSS-Flagship Schemes					
	Integrated Child Development Services					
NT(D)-01	Nutrition ICDS (50% of Actual Expenditure Reimbursed by GoI) (50:50) (SNP)	2388.92	7633.00	14000.00	9800.00	70
NT(D)-04 (I)	Construction of Buildings of Anganwadi Centres under Re-structured ICDS Scheme (60:40)	0.00	40.95	1.00	0.70	70
	CSS-Other scheme					
NT(D)-02	Scheme for Adolescent Girls (SAG) (Previouly: Rajiv Gandhi Scheme for Empowerment of Adolescent Girls (RGSEAG)-SABLA (SNP 50:50) Training (60:40))		458.50	655.00	458.50	70
NT(D)-09	National Creche Scheme for the Children of Working Mothers (60:40)	<50% scheme	56.38	176.90	123.83	70
NT(D)-10	Construction of Anganwari Centre Buildings under MGNREGA in covergence Integrated Child Development Scheme 60:40	0.00	1.40	1.00	0.70	70
	Total	2919.53	8190.93	15083.90	10558.73	70

### SCHEDULED CASTES SUB PLAN 2019-20

# Scheme-wise Estimates and Expenditure (Schemes having SCSP component from 50% to less than 100%)

Scheme Code	Sub-head/Scheme	SCSP 2017-18	SCSP 2018-19	Estimates of	SCSP 201	9-20
		Actual	Anticipated	Expenditure	Estimates of	%age of
		Expenditure	Expenditure	2019-20	Expenditure	col. 6 to
			-	(Eligible Portion)	_	col. 5
1	2	3	4	5	6	7
	LABOUR & LABOUR WELFARE					
	Labour					
LW-01	Rehabilitation of bonded labourers (50:50)	9.40	110.00	<50% scheme	<50% scheme	-
	(converted into 100% CSS from 2017-18)					
LW-04	Child Labour-Rehabilitation Fund	0.00	10.48	20.00	10.00	50
	Total	9.40	120.48	20.00	10.00	50
	Grand Total	125109.05	233422.16	433180.58	251576.94	58

#### STATEMENT - X SCHEDULED CASTES SUB PLAN 2019-20 Scheme-wise Estimates and Expenditure Exclusive Schemes for the Benefit of Scheduled Castes

								-		(₹Lac)
Scheme	Sub-head/Scheme		SCSP 2018-19		tes of Expe				2019-20	Capital
Code		Actual	Anticipated		0 (Eligible F	Portion)		Estimates of SCSP Expenditure		
		Expenditure	Expenditure	CS	SS	Total	CS	SS	Total	Content out of Col. 10
1	2	3	4	5	6	7	8	9	10	11
I	DAIRY DEVELOPMENT									
DD-05	Promotion of Dairy farming as livelihood for SC beneficiaries	0.00	50.00	0.00	100.00	100.00	0.00	100.00	100.00	0.00
	Total (I)	0.00	50.00	0.00	100.00	100.00	0.00	100.00	100.00	0.00
II	INDUSTRY AND MINERALS									
	New scheme									
VSI-23	State scheme for awarness and Entrepreneurship Development to promote SC/STs under Stand up India Project		25.00	0.00	50.00	50.00	0.00	50.00	50.00	0.00
	Total (II)	0.00	25.00	0.00	50.00	50.00	0.00	50.00	50.00	0.00
III	SOCIAL JUSTICE & EMPOWERMENT (WELFARE OF SCs)									
	State Level Schemes									
WSC-05(i)	Attendance scholarship to SC Primary girl students	0.00	0.00	0.00	916.65	916.65	0.00	916.65	916.65	0.00
WSC-07	New Courses/Vocational Training in ITIs for SC Students (Staff expenditure, scholarship to SC students etc.)		325.92	0.00	500.00	500.00	0.00	500.00	500.00	0.00
WSC-09(i)	Ashirwad to SC Girls/Widows/ Divorcees and the Daughters of Widows at the time of their marriages	7858.89	8500.00	0.00	10000.00	10000.00	0.00	10000.00	10000.00	0.00
WSC-12	Construction of Building for the Welfare Department at the State Head Quarter (Now 50:50)		0.00	0.01	0.01	0.02	0.01	0.01	0.02	0.02
WSC-50	Loan waiver scheme for PSCFC	1766.00	2774.80	0.00	1.00	1.00	0.00	1.00	1.00	0.00
	CSS-Other schemes									
CS(WSC)- 05/01-34-	Scholarship for Post Matric Students for Scheduled Castes (100% Gol, over and above committed liability of State Government) (Shifted from Non Plan)	11076 19	38818.00	73921.00	6079.00	80000.00	73921.00	6079.00	80000.00	0.00
CS(WSC)- 02	Babu Jagjivan Ram Chhatrawas Yojana- Construction of Hostels for SC Girls in Schools/Colleges (100% Gol)		1.00	1.00	0.00	1.00	1.00	0.00	1.00	1.00

#### STATEMENT - X SCHEDULED CASTES SUB PLAN 2019-20 Scheme-wise Estimates and Expenditure Exclusive Schemes for the Benefit of Scheduled Castes

Scheme	Sub-head/Scheme	SCSP 2017-18	SCSP 2018-19	Estima	tes of Exp	enditure		SCSP	2019-20	
Code		Actual	Anticipated	2019-20	) (Eligible	Portion)	Estimates	s of SCSP E	xpenditure	Capital
		Expenditure	Expenditure	CS	SS	Total	CS	SS	Total	Content out of Col. 10
1	2	3	4	5	6	7	8	9	10	11
CS(WSC)- 05/03-33	Babu Jagjivan Ram Chhatrawas Hostels for SC Boys & Girls in Schools & Colleges. (50:50) (Gol:GoP) (Shifted from Non Plan)		1.00	0.00	1.00	1.00	0.00	1.00	1.00	1.00
CS(WSC)- 06/10-50	Implementation of Protection of Civil Rights Act - 1955 and the Scheduled Caste & the Scheduled Tribes (Prevention of Atrocities Act 1989) (Shifted from Non Plan) (50:50)	0.00	730.00	500.00	0.00 500.00 1000.00		500.00	500.00	1000.00	0.00
WSC-01	Share Capital Contribution to PSCFC (State Share 51% & Gol 49%)	460.79	1889.00	1347.00	542.00	1889.00	1347.00	542.00	1889.00	0.00
CS(WSC)- 04	Pre-Matric Scholarship for Scheduled Caste Students Studying in Class ixth and xth (100% GOI)		6484.44	1843.00	4641.44	6484.44	1843.00	4641.44	6484.44	0.00
CS(WSC)- 53	Pradhan Mantri Adarsh Gram Yojana (PMAGY) in SC Villages (50:50)	264.00	2660.00	3000.00	0.00	3000.00	3000.00	0.00	3000.00	3000.00
	Total (State Level)	22577.20	62184.16	80612.01	23181.10	103793.11	80612.01	23181.10	103793.11	3002.02
	District Level Schemes									
WSC(D)-01	Construction of Dr. B.R. Ambedkar Bhawans and their operation	0.00	15.00	0.00	26.00	26.00	0.00	26.00	26.00	1.00
WSC(D)-02	Award to SC Sports Students (6-12 classes)	0.00	25.00	0.00	25.00	25.00	0.00	25.00	25.00	0.00
	Total (District Level)	0.00	40.00	0.00	51.00	51.00	0.00	51.00	51.00	1.00
	Total (III)(State + District)	22577.20	62224.16	80612.01	23232.10	103844.11	80612.01	23232.10	103844.11	3003.02
IV	LABOUR & LABOUR WELFARE									
	Industrial Training									
ITI-07	Provision of Free Text Books and Tool Kits to the Scheduled Castes	0.00	100.00	0.00	100.00	100.00	0.00	100.00	100.00	0.00
	Total (IV)	0.00	100.00	0.00	100.00	100.00	0.00	100.00	100.00	0.00
	Grand Total (I to IV)	22577.20	62399.16	80612.01	23482.10	104094.11	80612.01	23482.10	104094.11	3003.02

# PART-III

# BASIC DATA FOR SCs IN PUNJAB

#### Table –1

#### LIST OF SCHEDULED CASTES IN PUNJAB

In Punjab, 38 castes have been listed in the Scheduled Castes and Scheduled Tribe Amendment Act, 1976 (No.108, Dated 18<sup>th</sup> September, 1976) of the Ministry of Home Affairs, New Delhi. Now vide notification Amendment Act 31 of 2007 –(w.e.f. 29-8-2007) issued by the Ministry of Law and Justice, Mahatam, Rai Sikh has been inserted as 39<sup>th</sup> caste in Scheduled Castes list of Punjab. No Tribe has been scheduled in the State under the Presidential Orders. Following Castes are Scheduled Castes in the State of Punjab: -

S.No.	Castes	S.No.	Castes
1	Ad-dharmi	30	Gagra
2	Od	31	Khatik
3	Pasi	32	Kori-Koli
4	Parna	33	Marija,Marecha
5	Pherera	34	Mazhabi, Mazhabi Sikh.
6	Sanhai	35	Megh
7	Sansi, Bhedkut, Manesh	36	Nat
8	Sansoi	37	Sanhal
9	Sapala	38	Mochi
10	Sarera	39	Mahatam, Rai Sikh
11	Sikligar		
12	Ganadhila, Gadeil		
13	Kabirpanthi, Julaha		
14	Sirkiband		
15	Balmiki, Chura, Bhangi		
16	Bangali		
17	Barar, Burar or Berar		
18	Batwal		
19	Bauria, Bewaria		
20	Bazigar		
21	Bhanjara		
22	Chamar, Jatia Chamar,		
	Rehgar, Raigar, Ramdasi ,		
	Ravidasi, Ramdasia,		
	Ramdasia Sikh, Ravidasia,		
	Ravidasia Sikh,		
23	Chanal		
24	Dagi		
25	Darain		
26	Deha,Dhaya,Dhea		
27	Dhanak		
28	Dhogri,Dhangri,Siggi		
29	Dumna,Mahasha,Doom		

# Table –2

## POPULATION AND DECENNIAL GROWTH IN PUNJAB / INDIA FROM 1981 TO 2011

Particulars	1981	1991	2001	2011
1	2	3	4	
Punjab				
Total Population	1,67,83,915	2,02,81,969	2,43,58,999	2,77,43,338
Scheduled Castes Population	45,11,703	57,42,528	70,28,723	88,60,179
Percentage of Scheduled Castes Population to total Population	26.90	28.31	28.85	31.94
India				
Total Population	66,52,87,849	84,63,82,688	1,02,86,10,328	1,21.05,69,573
Scheduled Castes Population	10,47,54,623	13,82,23,277	166635700	20,13,78,086
Percentage of Scheduled Castes Population to total Population	15.73	16.32	16.20	16.60
Decennial Growth Rate of Punjab (in %age)				
Total Population	23.89	20.80	20.10	13.89
Scheduled Castes Population	34.74	27.28	22.39	26.06
Decennial Growth Rate of India (in %age)				
Total Population	25.00	23.85	21.53	17.70
Scheduled Castes Population	30.95	31.99	20.55	20.85

# Table-3

# RURAL AND URBAN SC VIS-À-VIS TOTAL POPULATION

(in Lac)

Sr. No.	ltem	Total	SC	%age of col. 4 to col.3
1	2	3	4	5
1.	Rural	173.44	64.97	37.45
		(62.52%)	(73.33%)	
2	Urban	103.99	23.63	22.72
		(37.48%)	(26.67%)	
	Total	277.43	88.60	31.94

# Table-4

# DISTRICT WISE DETAIL OF TOTAL POPULATION AND SC POPULATION

Sr.	District	Total	SC	Percentage
No.		Population	Population	( col.4 to col.3)
1	2	3	4	5
1	Amritsar	2490656	770864	30.95
2	Barnala	595527	192001	32.24
3	Bathinda	1388525	450473	32.44
4	Faridkot	617508	240328	38.92
5	Fatehgarh Sahib	600163	192493	32.07
6	Firozpur	2029074	855726	42.17
7	Gurdaspur	2298323	580576	25.26
8	Hoshiarpur	1586625	557504	35.14
9	Jalandhar	2193590	854444	38.95
10	Kapurthala	815168	276707	33.94
11	Ludhiana	3498739	923358	26.39
12	Mansa	769751	258878	33.63
13	Moga	995746	363417	36.50
14	Sri Muktsar Sahib	901896	381554	42.31
15	SBS Nagar	612310	260284	42.51
16	Patiala	1895686	465359	24.54
17	Rupnagar	684627	180905	26.42
18	S.A.S. Nagar	994628	216231	21.73
19	Sangrur	1655169	461609	27.87
20	Taran Tarn	1119627	377468	33.71
	Total	27743338	8860179	31.94

## Table -5

## DISTRICT-WISE RURAL AND URBAN POPULATION OF SCHEDULED CASTES

Sr.	Sr. District Scheduled Caste Population						ion		%age of
No.			Rural			Urban	•	Total	SC
		Total	Male	Female	Total	Male	Female	Populati on	Population to Total
									Population
1	2	3	4	5	6	7	8	9	10
1	Amritsar	464984	244254	220730	305880	161723	144157	770864	30.95
2	Barnala	133435	70636	62799	58566	30933	27633	192001	32.24
3	Bathinda	321533	169244	152289	128940	67692	61248	450473	32.44
4	Faridkot	171199	90303	80896	69129	36264	32865	240328	38.92
5	Fatehgarh Sahib	154570	81690	72880	37923	20192	17731	192493	32.07
6	Firozpur	709922	369036	340886	145804	76425	69379	855726	42.17
7	Gurdaspur	435930	228541	207389	144646	76353	68293	580576	25.26
8	Hoshiarpur	465037	236295	228742	92467	48027	44440	557504	35.14
9	Jalandhar	515342	264466	250876	339102	177658	161444	854444	38.95
10	Kapurthala	212013	110167	101846	64694	33734	30960	276707	33.94
11	Ludhiana	559471	294159	265312	363887	193680	170207	923358	26.39
12	Mansa	217553	114644	102909	41325	21667	19658	258878	33.63
13	Moga	307098	162624	144474	56319	29794	26525	363417	36.50
14	Sri Muktsar Sahib	295179	155136	140043	86375	45337	41031	381554	42.31
15	SBS Nagar	212889	108494	104395	47395	24541	22854	260284	42.51

Sr.	District		Scheduled Caste Population						%age of
No.		Rural				Urban	Total	SC	
		Total	Male	Female	Total	Male	Female	Populati on	Population to
									Total Population
1	2	3	4	5	6	7	8	9	10
16	Patiala	348587	183424	165163	116772	61079	55693	465359	24.54
17	Rupnagar	138597	72349	66248	42308	21985	20323	180905	26.42
18	S.A.S. Nagar	132713	70327	62386	83518	44056	39462	216231	21.73
19	Sangrur	361376	191723	169653	100233	52508	47725	461609	27.88
20	Taran Tarn	339558	178817	160741	37910	19898	18012	377468	33.71
	Total	6496986 (73.33%)		3100657	2363193 (26.67%)	1243546	1119647	8860179	31.94

Figures in the brackets represents the %age with total SC population

## Table -6

# SC Households vis-à-vis total households in Punjab State

				(No.)	
Area	House Condition	Total Households	SC households	%age of Col. 4 to Col. 3	
1	2	3	4	5	
	Total	54,09,699	18,66,878	34.51	
Total	Good	26,98,009	6,24,392	23.14	
TOLAI	Livable	23,52,081	10,29,335	43.76	
	Dilapidated	3,59,609	2,13,151	59.27	
	Total	33,15,632	13,02,197	39.27	
Rural	Good	14,97,764	3,92,070	26.18	
Kurai	Livable	15,68,078	7,51,795	47.94	
	Dilapidated	2,49,790	1,58,332	63.39	
	Total	20,94,067	5,64,681	26.97	
Urbon	Good	12,00,245	2,32,322	19.36	
Urban	Livable	7,84,003	2,77,540	35.40	
	Dilapidated	1,09,819	54,819	49.92	

## Table -6-A

# SC Households in Punjab vis-à-vis total SC households in India

				(No.)
Area	Condition of houses	SC households in India	SC households in Punjab	%age of Col. 4 to Col. 3
1	2	3	4	5
	Total	4,42,26,917	18,66,878	4.22
Total	Good	1,90,13,387	6,24,392	3.28
Total	Livable	2,16,49,238	10,29,335	4.75
	Dilapidated	35,64,292	2,13,151	5.98
	Total	3,29,19,665	13,02,197	3.96
Rural	Good	1,26,50,937	3,92,070	3.10
Kurai	Livable	1,73,09,458	7,51,795	4.34
	Dilapidated	29,59,270	1,58,332	5.35
	Total	1,13,07,252	5,64,681	4.99
llubau	Good	63,62,450	2,32,322	3.65
Urban	Livable	43,39,780	2,77,540	6.40
	Dilapidated	6,05,022	54,819	9.06

## Table -7

# GENERAL VIZ-A-VIZ SC FAMILIES (RURAL AND URBAN) BELOW THE POVERTY LINE IN PUNJAB

Sr. No	Families		Total families E (in lac) *			v Poverty amilies ( (in lac)	% age of BPL families to the total families	
		Rural	Urban	Total	Rural Urban Total			(Col. 8 to Col. 5)
1	2	3	4	5	6	7	8	9
I	Non SC families	19.24	11.70	30.94	1.10	0.92	2.02	6.53
	SC families	9.49 3.05 12.54		2.34	0.87	3.21	25.60	
	Total	28.73	14.75	43.48	3.44	1.79	5.23	12.03

Source : Census 2001, @ Rural Development Deptt. (2002) and SUDA (2004), Punjab

Table -8
NUMBER AND AREA OF OPERATIONAL HOLDINGS WITH
SCHEDULED CASTES

Sr.	Size clas	s	No. of		onal hold			ea opera	ted (in ha	Area operated (in hac)			
No.	(In hac)		individual	joint	Instit- utional	Total	individual	joint	Instit- utional	Total			
1	2		3	4	5	6	7	8	9	10			
1	Below 0.5	М	13533	0	0	13533	4260.15	0.00	0.00	4260.15			
		F	289	0	0	289	87.38	0.00	0.00	87.38			
		Т	13822	0	0	13822	4347.53	0.00	0.00	4347.53			
2		Μ	12019	15	0	12034	8855.61	10.99	0.00	8866.60			
	(0.5-1.0)	F	189	0	0	189	148.69	0.00	0.00	148.69			
		Т	12208	15	0	12223	9004.30	10.99	0.00	9015.29			
	lorginal	Μ	25552	15	0	25567	13115.76	10.99	0.00	13126.75			
IV	larginal	F	478	0	0	478	236.07	0.00	0.00	236.07			
		Т	26030	15	0	26045	13351.83	10.99	0.00	13362.82			
3	(1.0-2.0)	Μ	14065	15	0	14080	18870.57	20.10	0.00	18890.67			
		F	160	0	0	160	222.66	0.00	0.00	222.66			
		Т	14225	15	0	14240	19093.23	20.10	0.00	19113.33			
	Small	Μ	14065	15	0	14080	18870.57	20.10	0.00	18890.67			
	Small	F	160	0	0	160	222.66	0.00	0.00	222.66			
		Т	14225	15	0	14240	19093.23	20.10	0.00	19113.33			
4		Μ	10547	30	0	10577	23750.69	66.64	0.00	23817.33			
	(2.0-3.0)	F	178	0	0	178	397.49	0.00	0.00	397.49			
		Т	10725	30	0	10755	24148.18	66.64	0.00	24214.82			
5		Μ	3232	5	0	3237	10858.73	18.20	0.00	10876.93			
	(3.0-4.0)	F	25	0	0	25	84.62	0.00	0.00	84.62			
		Т	3257	5	0	3262	10943.35	18.20	0.00	10961.55			
Com		М	13779	35	0	13814	34609.42	84.84	0.00	34694.26			
Sen	ni Medium	F	203	0	0	203	482.11	0.00	0.00	482.11			
		Т	13982	35	0	14017	35091.53	84.84	0.00	35176.37			
6		М	3625	0	0	3625	15527.99	0.00	0.00	15527.99			
	(4.0-5.0)	F	34	0	0	34	140.71	0.00	0.00	140.71			
		Т	3659	0	0	3659	15668.70	0.00	0.00	15668.70			
7		М	3426	10	0	3436	20949.15	63.18	0.00	21012.33			
	(5.0-7.5)	F	43	0	0	43	252.37	0.00	0.00	252.37			
		Т	3469	10	0	3479	21201.52	63.18	0.00	21264.70			
8		М	986	0	0	986	8270.01	0.00	0.00	8270.01			
	(7.5-10)	F	15	0	0	15	120.53	0.00	0.00	120.53			
		Т	1001	0	0	1001	8390.54	0.00	0.00	8390.54			

			No. of	Operati	onal Hold	ings	Ar	ea Operat	ted (in h	ac)
Sr. No.	Size cla (In hac		individual	joint	Institut -ional	Total	individual	joint	instit ution al	Total
1	2		3	4	5	6	7	8	9	10
	Vledium	М	8037	10	0	8047	44747.15	63.18	0.00	44810.33
	wealum	F	92	0	0	92	513.61	0.00	0.00	513.61
		Т	8129	10	0	8139	45260.76	63.18	0.00	45323.94
9	(10-20)	М	895	5	0	900	10742.38	70.80	0.00	10813.18
		F	15	0	0	15	200.88	0.00	0.00	200.88
		Т	910	5	0	915	10943.26	70.80	0.00	11014.06
10	(20.0 &	М	124	0	0	124	2975.46	0.00	0.00	2975.46
10	Above)	F	0	0	0	0	0.00	0.00	0.00	0.00
	,,	Т	124	0	0	124	2975.46	0.00	0.00	2975.46
		Μ	1019	5	0	1024	13717.84	70.80	0.00	13788.64
	Large	F	15	0	0	15	200.88	0.00	0.00	200.88
	Т		1034	5	0	1039	13918.72	70.80	0.00	13989.52
All Classes		М	62452	80	0	62532	125060.74	249.91	0.00	125310.65
	I Classes	F	948	0	0	948	1655.33	0.00	0.00	1655.33
		Т	63400	80	0	63480	126716.07	249.91	0.00	126965.98

Source : Agricultural Census, 2010-11

## Table-9

# COMPARATIVE STATISTICS OF LITERACY RATE (1971-2011)

	Particulars	1971	1981	1991	2001	2011
	1	2	3	4	5	6
	LITERACY RATE					
1.	Punjab					
A	Total	33.67	49.12	58.51	69.65	75.84
	Male	40.40	55.52	65.66	75.24	80.44
	Female	25.90	39.64	50.41	63.36	70.73
В	Scheduled Castes	16.00	23.86	41.09	56.20	64.81
	Male	22.95	33.86.	49.82	63.40	70.66
	Female	8.10	16.67	31.03	48.20	58.39
II	India :					
A	Total	29.45	36.17	52.21	64.83.	73.00
	Male	39.45	46.74	64.13	75.26	80.90
	Female	18.69	24.88	39.29	53.67	64.60
В	Scheduled Caste	12.77	21.38	37.41	54.68	66.10
	Male	20.04	31.12	49.91	66.64	75.20
	Female	5.06	10.93	23.76	41.90	56.46

# Table-10

## DETAIL OF TOTAL vis-à-vis SC WORKERS IN PUNJAB

Sr.	Туре		Tot	al			S	C	
No		Male	Female	Total ( 3+4)	%age to total worke rs	Male	Female	Total (7+8)	%age to total SC worke rs
1	2	3	4	5	6	7	8	9	10
I	Main Workers	5							
i.	Cultivator	1691777	112083	1803860	18.23	107715	17829	125544	3.95
ii.	Agricultural labourer	1013979	154042	1168021	11.80	698261	106312	804573	25.30
iii.	House Hold Industry	215971	84689	300660	3.04	51514	25468	76982	2.43
iv.	Others	4342904	835491	5178395	52.32	1270190	240880	1511070	47.52
	Total-I	7264631	1186305	8450936	85.39	2127680	390489	2518169	79.20
II	Marginal Wor	kers							
i.	Cultivator	61582	69069	130651	1.32	10414	13187	23601	0.74
ii.	Agricultural labourer	225466	194968	420434	4.25	152186	143266	295452	9.29
iii.	House Hold Industry	33323	51977	85300	0.86	11777	16669	28446	0.89
iv.	Others	489155	320886	810041	8.18	201818	111952	313770	9.86
	Total-II	809526	636900	1446426	14.61	376195	285074	661269	20.80
III	Total Workers (I+II)	8074157	1823205	9897362	100	2503875	675563	3179438	100
IV.	Non- Workers	6565308	11280668	17845976		2136000	3544741	5680741	
V	Total (III+IV)	14639465	13103873	27743338		4639875	4220304	8860179	

## Table – 11

		C	CASTES POP	ULATION IN	I PUNJAB			
Sr.	District			Rura	I Populatior	1		
No		Total in habited Villages	Villages having 40% or more SC population	Villages having 50% or more SC population	Villages with 100% SC Populati on	Percen- tage (col. 4 to col 3)	Percent- age (col. 5 to col 3)	Percent age (col. 6 to 3)
1.	2.	3.	4.	5.	6.	7.	8.	9.
1.	Amritsar	703	308	146	1	43.81	20.77	0.14
2.	Barnala	127	33	10	0	25.98	7.87	0
3.	Bathinda	279	89	28	0	31.89	10.04	0
4.	Faridkot	163	96	39	0	58.89	23.93	0
5.	Fatehgarh Sahib	442	177	88	0	40.05	19.91	0
6.	Ferozpur	955	517	383	12	54.14	40.10	1.26
7.	Gurdaspur	1515	329	187	4	21.72	12.34	026
8.	Hoshiarpur	1385	597	393	5	43.10	28.38	0.36
9.	Jalandhar	922	605	439	4	65.62	47.61	0.43
10.	Kapurthala	612	248	172	11	40.52	28.10	1.80
11.	Ludhiana	885	433	238	5	48.93	26.89	0.56
12.	Mansa	238	72	26	0	30.25	10.92	0
13.	Moga	319	146	58	3	45.77	18.18	0.94
14.	Patiala	895	235	97	0	26.26	10.84	0
15.	Rupnagar	591	156	96	6	26.40	16.24	1.02
16.	S.A.S. Nagar	403	99	52	1	24.57	12.90	0.25
17.	S.B.S Nagar	458	254	178	2	55.46	38.86	0.44
18.	Sangrur	564	130	47	0	23.05	8.33	0

#### DISTRICT-WISE NUMBER OF VILLAGES HAVING 40% AND MORE SCHEDULED CASTES POPULATION IN PUNJAB

Village wise detail is available on <u>www.welfarepunjab.gov.in</u> under the link of Directorate of SCSP.

77

46

2800

1

2

57

62.66

26.93

39.43

33.05

9.60

23%

0.43

0.42

0.47%

Source: Census-2011

Sri Muktsar

Tarntaran

Total

Sahib

233

479

12168

146

129

4799

19.

20.

**Population (Numbers)** Sr. Name of Caste Person Male Female No. Total Rural Urban Total Rural Urban Total Urban Rural Ad Dharmi 2 Balmiki, Chuhra, Bhangi 3 Bangali Barar, Burar, Berar 5 Batwal, Barwala Bauria, Bawaria Bazigar Bhanjra Chamar, Jatia Chamar, Rehgar, Raigar, Ramdasi, Ravidasi, Ramdasia, Ramdasia Sikh, Ravidasia, Ravidasia Sikh 10 Chanal 11 Dagi 12 Darain 13 Deha, Dhaya, Dhea 14 Dhanak 15 Dhogri, Dhangri, Siggi 16 Dumna, Mahasha, Doom 17 Gagra 18 Gandhila, Gandil Gondola 19 Kabirpanthi, Julaha 20 Khatik 21 Kori, koli 22 Marija, Marecha 23 Mazhabi, Mazhabi Sikh 24 Megh 

 Table-12

 Caste-wise Population as per Residence and Sex with in Scheduled Caste Community in Punjab.

**Population (Numbers)** Sr. Name of Caste Person Male Female No. Total Rural Urban Total Rural Urban Total Rural Urban 25 Nat Od 27 Pasi Perna Pherera Sanhai 31 Sanhal 32 Sansi, Bhedkut, Manesh Sansoi 34 Sapela 35 Sarera 36 Sikligar Sirkiband 38 Mochi 39 Mahatam, Rai Sikh Generic Castes (Anusuchit jati etc.) TOTAL 

 Table-12

 Caste-wise Population as per Residence and Sex with in Scheduled Caste Community in Punjab.

 Table-13

 Caste-wise Literacy rate as per Residence and Sex with in Scheduled Caste Community in Punjab.

Sr.		Literacy Rate								
Sr. No.	Name of Caste	Person		Male			Female			
NO.		Total	Rural	Urban	Total	Rural	Urban	Total	Rural	Urban
1	2	3	4	5	6	7	8	9	10	11
1	Ad Dharmi	81.5	81.3	82.2	87.2	87.3	87.1	75.5	75.2	76.9
2	Balmiki, Chuhra, Bhangi	65.9	64.5	68.0	71.5	69.8	74.0	59.9	58.7	61.7
3	Bangali	35.6	25.4	38.1	39.7	32.8	41.6	31.0	16.7	34.4
4	Barar, Burar, Berar	69.1	59.4	70.8	75.4	64.1	77.4	62.2	54.2	63.5
5	Batwal, Barwala	73.1	73.5	72.6	79.3	80.4	78.1	66.2	66.0	66.4
6	Bauria, Bawaria	43.3	44.0	37.1	51.2	52.0	44.3	34.8	35.5	29.4
7	Bazigar	57.0	56.3	59.4	67.1	66.5	69.1	46.4	45.7	49.0
8	Bhanjra	76.9	74.9	79.4	81.7	81.5	82.0	71.9	68.1	76.6
9	Chamar, Jatia Chamar, Rehgar, Raigar, Ramdasi, Ravidasi, Ramdasia, Ramdasia Sikh, Ravidasia, Ravidasia Sikh	72.8	70.5	78.0	78.6	76.4	83.6	66.2	63.8	71.7
10	Chanal	86.2	82.8	87.9	95.5	91.7	96.9	76.7	76.5	76.9
11	Dagi	72.6	72.4	72.7	78.3	80.8	77.1	65.3	63.0	66.7
12	Darain	79.2	72.9	92.7	85.7	81.6	95.2	71.9	62.4	90.2
13	Deha, Dhaya, Dhea	19.6	20.7	19.5	23.2	23.3	23.2	15.8	17.9	15.7
14	Dhanak	55.0	51.0	56.6	61.7	57.1	63.6	47.4	44.2	48.7
15	Dhogri, Dhangri, Siggi	49.1	41.6	51.9	55.8	44.7	60.2	41.9	38.1	43.4
16	Dumna, Mahasha, Doom	73.4	73.5	73.4	79.3	79.8	78.4	67.0	66.6	67.8
17	Gagra	34.3	28.9	57.9	43.2	37.8	64.3	24.3	19.4	49.0
18	Gandhila, Gandil Gondola	45.1	45.7	44.0	55.1	58.4	49.7	34.4	32.2	37.9
19	Kabirpanthi, Julaha	79.8	80.6	79.4	84.1	85.4	83.5	75.1	75.5	74.9
20	Khatik	71.6	64.0	72.6	79.1	71.8	80.1	63.1	55.2	64.2
21	Kori, koli	63.2	54.4	66.4	70.5	61.2	73.8	54.4	46.7	57.3
22	Marija, Marecha	59.6	51.0	62.1	60.1	48.4	63.6	58.6	55.0	59.7
23	Mazhabi, Mazhabi Sikh	54.5	53.2	60.5	59.3	58.0	65.3	49.1	47.7	55.3
24	Megh	69.8	62.1	79.3	76.0	70.0	83.5	62.9	53.2	74.7

 Table-13

 Caste-wise Literacy rate as per Residence and Sex with in Scheduled Caste Community in Punjab.

<b>C</b>	Sr. Literacy Rate									
No.	Name of Caste	Person		Male			Female			
INO.		Total	Rural	Urban	Total	Rural	Urban	Total	Rural	Urban
25	Nat	18.6	35.0	14.1	22.5	40.1	17.8	14.4	29.7	10.1
26	Od	47.2	46.1	51.8	55.9	55.4	58.4	37.7	36.2	44.6
27	Pasi	57.4	53.6	59.4	64.9	61.6	66.5	48.1	43.9	50.3
28	Perna	63.9	66.7	62.2	65.7	66.7	65.2	61.5	66.7	57.1
29	Pherera	48.6	18.4	84.4	68.2	35.0	95.8	15.4	0.0	50.0
30	Sanhai	45.6	49.1	43.4	58.1	62.3	55.3	31.1	33.3	29.6
31	Sanhal	60.0	58.5	77.6	69.5	68.0	85.2	49.2	47.7	67.4
32	Sansi, Bhedkut, Manesh	50.3	53.7	40.9	57.8	61.4	48.0	42.5	45.7	33.5
33	Sansoi	63.3	63.8	63.1	74.4	75.5	74.0	50.6	51.9	50.0
34	Sapela	15.5	15.4	15.6	18.5	18.9	18.4	12.3	11.6	12.6
35	Sarera	84.8	85.3	82.3	89.5	90.0	86.9	80.0	80.4	77.5
36	Sikligar	34.8	31.3	36.0	39.0	34.8	40.3	30.2	27.3	31.1
37	Sirkiband	60.6	64.3	58.9	66.5	71.4	64.3	54.0	56.6	52.8
38	Mochi	50.3	53.6	50.0	57.4	59.8	57.3	42.4	46.5	42.1
39	Mahatam, Rai Sikh	55.9	55.5	66.6	65.5	65.2	73.3	45.9	45.4	58.9

Source: Census-2011

# **PART-IV**

# **GUIDELINES AND NOTIFICATIONS**

Annexure - A

#### GOVERNMENT OF PUNJAB DEPARTMENT OF WELFARE (DIRECTORATE OF SCHEDULED CASTES SUB PLAN)

#### Notification

#### the 10<sup>th</sup> February, 2014

**No. RO(SCSP)-76/2014/ 712** The Governor of Punjab is pleased to issue the following guidelines regarding implementation of Scheduled Castes Sub Plan(SCSP) in the State :-

- (i) The SCSP size will be made proportionate to the percentage of SC population of the State out of the total Annual Plan allocation including the non-budgeted allocation on the pattern of the State Annual Plan.
- (ii) The SCSP funds will not be divertible but will be lapsable on the pattern of the State Annual Plan funds. The funds booked under SCSP can only be diverted by a committee under the Chairmanship of Secretary Welfare with one representative each from the finance and the planning departments. However, no diversion of SCSP funds will be made to the general sector.
- (iii) The department of welfare will be the nodal department for formulation and monitoring of the implementation of SCSP. In case of schemes exclusively meant for SCs, the implementing departments will formulate the schemes in consultation with the welfare department. However, in case of general plan schemes, the implementing departments will consult the welfare department only regarding the SCSP components of those schemes.
- (iv) The concerned implementing departments will be fully responsible for proper implementation of SCSP schemes/ components, audit and reconciliation of accounts for these schemes/components from the

Accountant General (Audit), Punjab and replies to the Punjab Vidhan Sabha/Public Accounts Committee and any other function which is required to be performed as a head of the department for implementation of plan schemes including the SCSP schemes/ components.

- (v) The allocation under SCSP schemes/components included in the SCSP budgeted allocation will continue to be booked in the Minor Head-789-"SCP for SCs" below the major/sub-major head under the respective demand of the concerned implementing departments.
- a) In case of non beneficiary oriented schemes, a portion equal to SC population (~32%) will be booked under SCSP.
- b) In case of irrigation and agriculture departments, where SC beneficiaries are substantially less, only half of the portion equal to SC population (~16%) will be booked under SCSP.
- c) The beneficiary oriented schemes will be further put under two categories. One, where the percentage of SCSP is less than portion equal to SC population (<32%) and the other, where the percentage will be equal or more than the portion equal to SC population (≥32%).
- d) As per the guidelines of the Planning Commission, the expenditure incurred on the infrastructure created in the villages having 40% or more SC population, can be fully booked under SCSP expenditure. Therefore, under such schemes, 40% allocation will be booked under SCSP.
- e) The percentages under SCSP schemes/components will be worked out by the welfare department in consultation with the departments based on historical data and future trend within the overall SCSP component determined on the basis of resources finalised by the Planning Commission, GOI/ Finance Department, Punjab.

- (vi) The concerned administrative departments will seek the concurrence of the welfare department in accordance with the instructions issued for the clearance of plan schemes by the planning department from time to time regarding the beneficiary oriented SCSP schemes/components, wherein, the direct benefit accrues to the individual or the families belonging to the Scheduled Castes. The identification of beneficiaries oriented schemes/components will be done by the welfare department in consultation with the implementing departments. However, the approval of both the general and Special Component Plan (now SCSP) will be accorded by the Punjab State Planning Board through the usual process being followed for the approval of Five Year/Annual Plans.
- (vii) The department of welfare will prepare as many schemes as possible directly benefitting the SC population. The planning department will endeavour to include as many schemes as possible in the Annual Plan with the requisite allocation.
- (viii) The department of welfare will enhance/reduce the schemewise/component-wise SCSP allocation in consultation with the departments within the revised plan size indicated by the finance department, Punjab at the time of finalisation of revised estimates/supplementary for the Plan Budget.
- (ix) The inclusion/deletion of SCSP schemes/components will be done by the welfare department in consultation with the departments within the revised plan size indicated by the finance department, Punjab at the time of finalisation of revised estimates/supplementary for the Plan Budget.
- (x) The prior approval, if required, for any issue relating to formulation of SCSP which is within the purview of the finance department as per Allocation of Business Rules will be obtained.

(xi) The department of welfare, being the nodal department, in case faces any problem in formulation and monitoring the implementation of SCSP, will take necessary action in consultation with the department of planning and the department of finance

2. This supersedes the instructions issued vide No. 3/2/2003-SA-II/474, dated 11-3-2003 regarding implementation of Special Component Plan (Now SCSP) in the State on the basis of 'Maharashtra Model'

#### Chandigarh

the, 10<sup>th</sup> February, 2014

Anurag Agarwal, IAS Secretary to Govt. of Punjab Department of Welfare

A copy of the above is forwarded to the followings as a member of the Cabinet Sub Committee for information.

> Sd/-**Secretary Welfare**

То

1.	Sh. Sarwan Singh Phillaur, Jail, Tourism, Cultural Affairs, Archives and M and Printing & Stationery Minister.	luseums	
2.	Sh. Adaish Partap Singh Kairon, Food, Civil Supplies & Consumer Affairs, Info and Technology and Food Processing Minister		
3.	Sh. Gulzar Singh Ranike, Animal Husbandry & Fisheries, Dairy Devel SCs, & BCs Minister.	opment and	Welfare of
4.	Sh. Madan Mohan Mittal, Industries and Commerce, Technical Ed Training and Parliamentary Affairs Minister.	ucation and	Industrial
5.	Sh. Parminder Singh Dhindsa, Finance & Planning Minister.		
U.O. No. RO(	SCSP)-76/2014/713-717	Dated 10	February , 2014
Endst. No. RC	D(SCSP)-76/2014/718 A copy of the above is forwarded to the Ch		February , 2014 , Punjab for information
			Sd/- Secretary Welfare

Endst. No. RO(SCSP)-76/2014/719

Endst. No. RO(SCSP)-76/2014/720

A copy of the above is forwarded to the PSCM for the kind information of the Hon'ble Chief Minister, Punjab . Sd/-

> Dated 10 February, 2014

Dated 10

A copy of the above is forwarded to the Principal Secretary, Finance w.r.t. their I.D No. 11/97/2012-5FE6/627 dated 13.12.2013 for information and necessary action .

A copy of the above is forwarded to the Principal Secretary, General Administration, Punjab w.r.t their ID No.1/15/2014-I/Cabinet/337, dated 3-2-2014 for information.

> Sd/-**Secretary Welfare**

Endst. No. RO(SCSP)-76/2014/722

A copy of the above is forwarded to the Secretary, Planning w.r.t. their U.O No.1/10-SCSP-PSPB/RO(W)/2013/7994 dated 28.11.2013 for information and necessary action.

> Sd/-**Secretary Welfare**

Endst. No. RO(SCSP)-76/2014/723-725 Dated February, 2014 A copy of the above is forwarded to the following for information and necessary action :-

- 1. Secretary, Planning Commission, Govt. of India, New Delhi.
- 2. Secretary to Govt. of India, Ministry of Social Justice & Empowerment, Shastri Bhawan, New Delhi.
- 3. Secretary, National Commission for Scheduled Castes, Lok Nayak Bhawan, Khan Market, New Delhi.

Sd/-**Secretary Welfare** 

Endst. No. RO(SCSP)-76/2014/721

Sd/-**Secretary Welfare** 

**Secretary Welfare** 

February, 2014

Dated 10 February, 2014

Dated 10 February, 2014

A copy of the above is forwarded to all the Financial Commissioners/Principal Secretaries/Administrative Secretaries to Govt. of Punjab for information and necessary action . Sd/-

**Secretary Welfare** 

То

All the Financial Commissioners/ Principal Secretaries and Administrative Secretaries

U.O. No. RO(SCSP)-76/2014/726-801

Dated 10 February, 2014

Endst. No. RO(SCSP)-76/2014/802

Dated 10 February, 2014 A copy of the above is forwarded to the Director, National Commission for Scheduled Castes, State Office, Chandigarh for information and necessary action.

Sd/-

#### **Director (SCSP)-Cum-Joint Secretary**

Endst. No. RO(SCSP)-76/2014/803-807 Dated 10 February, 2014 A copy of the above is forwarded to all the Divisional Commissioners in the State for information and necessary action.

> Sd/-**Director (SCSP)-Cum-Joint Secretary**

Endst. No. RO(SCSP)-76/2014/808-933 Dated 10 February, 2014 A copy of the above is forwarded to all the Heads of Departments for information and necessary action.

Sd/-

## **Director (SCSP)-Cum-Joint Secretary**

Endst. No. RO(SCSP)-76/2014/934-956 Dated 10 February, 2014 A copy of the above is forwarded to all the Deputy Commissioners in the State for information and necessary action.

Sd/-

**Director (SCSP)-Cum-Joint Secretary** Dated 10 February, 2014

Endst. No. RO(SCSP)-76/2014/957 A copy along with C.D. is forwarded to the Controller. Printing & Stationerv. Punjab, Chandigarh with the request to publish this notification in the Punjab State Ordinary Gazette and 200 copies of the same may kindly be supplied to this department for record.

Sd/-

#### **Director (SCSP)-Cum-Joint Secretary**

Endst. No. RO(SCSP)-76/2014/958

Dated 10 February, 2014

A copy of the above is forwarded to the Member Secretary, Punjab State Commission for Scheduled Castes, Chandigarh for information and necessary action.

Sd/-

#### **Director (SCSP)-Cum-Joint Secretary**

Endst. No. RO(SCSP)-76/2014/959-981 Dated 10 February , 2014 A copy of the above is forwarded to all the Chairmen, District Planning Committees in the State for information and necessary action.

> Sd/-Director (SCSP)-Cum-Joint Secretary

Endst. No. RO(SCSP)-76/2014/ 982-1004

Dated 10 February , 2014

A copy of the above is forwarded to all the Additional Deputy Commissioners (Dev)-cum-Nodal Officers (SCSP) in the State for information and necessary action.

Sd/-

**Director (SCSP)-Cum-Joint Secretary** 

Endst. No. RO(SCSP)-76/2014/1005-1027

Dated 10 February , 2014

A copy of the above is forwarded to all the District Welfare Officers in the State for information and necessary action.

Sd/-Director (SCSP)-Cum-Joint Secretary

Annexure - B

#### GOVERNMENT OF PUNJAB DEPARTMENT OF WELFARE (DIRECTORATE OF SCHEDULED CASTES SUB PLAN)

#### Notification

#### the 04<sup>th</sup> January, 2017

**No. RO(SCSP)-76/2017/99** In partial modification of the notification issued vide No. RO(SCSP)-76/2014/712, dated 10-2-2014 regarding guidelines for the implementation of Scheduled Castes Sub Plan(SCSP) in the State, the Governor of Punjab is pleased to amend the para (ii) of the said notification to implement the revised guidelines for SCSP issued by the Planning Commission (Now NITI Aayog) on 18-6-2014, as under :-

(ii) (a) The SCSP funds will not be divertible. The funds booked under SCSP can only be diverted by a committee under the Chairmanship of Secretary Welfare with one representative each from the finance and the planning department. No diversion of SCSP funds will be made to the general sector.

(b) SCSP funds will be lapsable on the pattern of the State Annual Plan funds. However, the shortfall in the release of SCSP schemes/ components in any financial year shall be kept in consultation with the ADs after a gap of one financial year and this allocation will be over and above the normal allocation under such schemes/ component.

**Chandigarh** the, 02<sup>nd</sup> January, 2017 Kripa Shankar Saroj, IAS Principal Secretary to Govt. of Punjab Department of Welfare

Endst. No. RO(SCSP)-76/2017/100

Dated: 04 January, 2017

A copy of the above is forwarded to the PSCM for the kind information of the Hon'ble Chief Minister, Punjab.

**Principal Secretary Welfare** 

Endst. No. RO(SCSP)-76/2017/101

Endst. No. RO(SCSP)-76/2017/103

Dated: 04 January, 2017

A copy of the above is forwarded to the Principal Secretary, Planning w.r.t. their U.O No.1/20-SCSP-PSPB-YP(W)/2016/2342 dated 4.05.2016 for information and necessary action.

Endst. No. RO(SCSP)-76/2017/104 Dated: 04 January, 2017

A copy of the above is forwarded to the following for information and necessary action :-

- 1. Secretary, NITI Aayog, Govt. of India, New Delhi.
- 2. Secretary to Govt. of India, Ministry of Social Justice & Empowerment, Shastri Bhawan, New Delhi.
- Secretary, National Commission for Scheduled Castes, Lok Nayak Bhawan, Khan Market, New Delhi.

#### **Principal Secretary Welfare**

A copy of the above is forwarded to all the Additional Chief Secretaries/ Financial Commissioners /Principal Secretaries/ Administrative Secretaries to Govt. of Punjab for information and necessary action.

#### **Principal Secretary Welfare**

Dated: 04 January, 2017

A copy of the above is forwarded to the Chief Secretary, Punjab for information.

#### **Principal Secretary Welfare**

Endst. No. RO(SCSP)-76/2017/102 Dated: 04 January, 2017

A copy of the above is forwarded to the Additional Chief Secretary, Finance w.r.t. their I.D No. 15/126/14-5FE6/850017/1 dated 29.9.2016 for information and necessary action .

#### Principal Secretary Welfare

Principal Secretary Welfare

150

A copy along with C.D. is forwarded to the Controller, Printing & Stationery, Punjab, Chandigarh with the request to publish this notification in the Punjab State Ordinary Gazette and

Dated: 04 January, 2017

**Director (SCSP)-Cum-Joint Secretary** 

**Director (SCSP)-Cum-Joint Secretary** 

Dated: 04 January, 2017 information and necessary action.

Endst. No. RO(SCSP)-76/2017/110 A copy of the above is forwarded to all the Deputy Commissioners in the State for

Endst. No. RO(SCSP)-76/2017/107 Dated: 04 January, 2017

Scheduled Castes, State Office, Chandigarh for information and necessary action.

A copy of the above is forwarded to all the Divisional Commissioners in the State for information and necessary action.

**Director (SCSP)-Cum-Joint Secretary** 

Endst. No. RO(SCSP)-76/2017/108

Endst. No. RO(SCSP)-76/2017/109

Endst. No. RO(SCSP)-76/2017/111

necessary action.

#### A copy of the above is forwarded to the Chairman, Punjab State Commission for Scheduled Castes, Chandigarh for information and necessary action.

200 copies of the same may kindly be supplied to this department for record.

### **Director (SCSP)-Cum-Joint Secretary**

**Director (SCSP)-Cum-Joint Secretary** 

Dated: 04 January, 2017

All the Additional Chief Secretaries/ Financial Commissioners/Principal Secretaries and Administrative Secretaries

A copy of the above is forwarded to the Director, National Commission for

U.O. No. RO(SCSP)-76/2017/105	Dated: 04 January, 2017

Endst. No. RO(SCSP)-76/2017/106 Dated: 04 January, 2017

То

**Director (SCSP)-Cum-Joint Secretary** 

Dated: 04 January, 2017

A copy of the above is forwarded to all the Heads of Departments for information and

Endst. No. RO(SCSP)-76/2017/112

A copy of the above is forwarded to all the Chairmen, District Planning Committees in the State for information and necessary action.

#### **Director (SCSP)-Cum-Joint Secretary**

Endst. No. RO(SCSP)-76/2017/113 Dated: 04 January, 2017 A copy of the above is forwarded to all the Additional Deputy Commissioners (Dev)cum-Nodal Officers (SCSP) in the State for information and necessary action.

#### **Director (SCSP)-Cum-Joint Secretary**

Dated: 04 January, 2017

Endst. No. RO(SCSP)-76/2017/114

A copy of the above is forwarded to all the Deputy Economic and Statistical Advisers in the State for information and necessary action.

#### **Director (SCSP)-Cum-Joint Secretary**

Endst. No. RO(SCSP)-76/2017/115

Dated: 04 January, 2017

A copy of the above is forwarded to all the District Welfare Officers in the State for information and necessary action.

Director (SCSP)-Cum-Joint Secretary

Dated: 04 January, 2017

#### Annexure-C

#### GOVERNMENT OF PUNJAB DEPARTMENT OF WELFARE OF SCHEDULED CASTES, BACKWARD CLASSES AND MINORITIES (DIRECTORATE OF SCHEDULED CASTES SUB PLAN)

#### Notification

#### The 20<sup>th</sup> November, 2017

No. RO-1(SCSP)-27/2017/6193: In partial modification of the "State Level Standing Tripartite Committee" constituted vide Notification No. 3/45/99-WC-6/2386 dated 15.12.2009, Governor of Punjab is pleased to constitute a "State Level Vigilance and Monitoring Committee" to monitor the implementation of Scheduled Castes Sub Plan (SCSP) and Special Central Assistance (SCA) programme, the composition of this committee will be as given below:-

1	Minister Incharge, Department of Welfare of Scheduled Castes, Backward Classes and Minorities, Punjab	Chairperson
2	Principal Secretary, Department of Welfare of Scheduled Castes, Backward Classes and Minorities, Punjab	Member Secretary
3	Chairman, Punjab State Commission for Scheduled Castes	Member
4.	Special Chief Secretary/ Additional Chief Secretary/ Financial Commissioner/ Principal Secretary/Secretary, (i) Finance, (ii) Planning, (iii) Social Security, Women and Child Development, (iv) School Education, (v) Higher Education and Languages, (vi) Technical Education and Industrial Training, (vii) Employment Generation and Training, (viii) Health and Family Welfare, (ix) Food, Civil Supplies and Consumer Affairs, (x) Rural Development and Panchayats, (xi) Animal Husbandry, Fisheries and Dairy Development.	Members
5.	Director, National Commission for Scheduled Castes, Chandigarh	Member
6.	Director, Department of Welfare of Scheduled Castes, Backward Classes and Minorities, Punjab	Member
7.	Four (4) non-official Scheduled Caste members to be nominated for a period of two years, out of which atleast one shall be a woman member.	Members
8.	Director(SCSP)-cum-Joint Secretary	Member Convener
	152	

#### II. Terms of Reference of this Committee

- 1. The committee will appraise the status of implementation of guidelines of NITI Aayog/ Ministry of Finance/ Ministry of Social Justice and Empowerment, Government of India and the policy decisions of the State Government w.r.t. SCSP/SCA and make firm suggestions for removal of the difficulties being faced in their implementation.
- 2. The committee will look-after, maintain vigilance and monitor the implementation of SCSP/SCA programme.
- 3. The committee will monitor flow of funds (outlays, released amount, utilized amount and balance amount) under schemes of SCSP/SCA programme.
- 4. The committee will make necessary efforts to ensure provision of full benefits to poor Scheduled Caste people under SCSP/SCA programme.
- 5. The committee will examine the complaints regarding misutilization of funds or diversion of funds under SCSP/SCA programme and make recommendation for necessary action.
- 6. The Government will put forward the recommendations of the "District Level Vigilance and Monitoring Committees" constituted for monitoring SCSP/SCA programme, for review and suitable recommendations of this Committee, if need be.
- 7. The Committee will meet atleast once in a year.
- 8. This supersedes the Notification No. RO(SCSP)-27/2800-A dated 30<sup>th</sup> April, 2010 vide which the "State Level Review Committee" was constituted.

Sd/-

#### (R. Venkat Ratnam, IAS) Place: Chandigarh Principal Secretary to Government of Punjab, The 17<sup>th</sup> November, 2017 Department of Welfare of Scheduled Castes, Backward Classes and Minorities.

#### Endst. No. RO-1(SCSP)-27/2017/6194-6209

#### Dated: 20<sup>th</sup> November, 2017

A copy of the above is forwarded to the following for information and necessary action:-

- 1. Minister Incharge, Department of Welfare of Scheduled Castes, Backward Classes and Minorities, Punjab.
- 2. Chairman, Punjab State Commission for Scheduled Castes.
- Special Chief Secretary/ Additional Chief Secretary/ Financial Commissioner/ Principal Secretary/Secretary, Finance, Planning, Social Security, Women and Child Development, School Education, Higher Education and Languages, Technical Education and Industrial Training, Employment Generation and Training, Health and Family Welfare, Food, Civil Supplies and Consumer Affairs, Rural Development and Panchayats, Animal Husbandry, Fisheries and Dairy Development.
- 4. Director, National Commission for Scheduled Castes, Chandigarh.
- 5. Director, Department of Welfare of Scheduled Castes, Backward Classes and Minorities, Punjab.
- 6. Under Secretary, Department of Welfare of Scheduled Castes, Backward Classes and Minorities, Punjab.

Sd/-Director(SCSP)-cum-Joint Secretary

#### Annexure-D

#### Government of Punjab Department of Welfare of Scheduled Castes, Backward Classes & Minorities (Directorate of Scheduled Castes Sub Plan)

#### Notification

No. S.C.S.P.-9/2017/2610, dated 22<sup>nd</sup> May, 2017: The Governor of Punjab is pleased to constitute District Level Vigilance and Monitoring committee in each District in the State to review the implementation of the schemes under Scheduled Castes Sub Plan (SCSP) and Special Central Assistance (SCA) programmes. as under:-

1.	Chairperson, District Planning Committee of the respective district.	Chairperson
2.	Deputy Commissioner.	Vice Chairman
3.	All the members of the Punjab Vidhan Sabha of the District concerned.	Member
4.	Director (SCSP)-cum-joint Secretary, or his representative.	Member
5.	District Heads of all the departments concerned with the Scheduled Castes Sub Plan (SCSP)	Member
6.	Chairman, Zila Prishad	Member
7.	Mayor, Municipal Corporation (where Municipal Corporation)	Member
8.	All the Presidents of the Local Bodies in the district.	Member
9.	Deputy Economic & Statistical Advisor of the District concerned.	Member
10.	Concerned District Welfare Officer	Member
11.	Five non-official SC members to be nominated by the	Member
	Government, out of which at least one shall be a woman member. (The term of members will be two years)	
12.	A reputed Non Government organization working for in the Welfare of SCs to be nominated by the concerned Deputy Commissioner with the approval of Department of Welfare.	Member
13.	Additional Deputy Commissioner (Dev.)	Member Secretary

#### II. <u>Terms and conditions of District Level Vigilance Monitoring Committee.</u>

 Committee will monitor & review the Financial and Physical progress made by different implementing departments with the funds allocated to the district by implementing departments. District Level Vigilance & Monitoring Committee will send its monitoring/review report to Director(SCSP)-cum-Joint Secretary from time to time.

- 2. On the basis of review report, the committee will make firm suggestions for bringing about improvement in Implementation of schemes/programmes for the Welfare of SCs.
- 3. The Committee will formulate the development schemes related to various departments for the welfare of SCs residing in rural and urban areas of their concerned District keeping in view the felt needs of SCs and make recommendation for inclusion of these schemes in the State Plan and copy of the same will be send to Welfare Department (SCSP).
- 4. The Committee will meet four times in a year i.e. after the every quarter.
- 5. District Welfare Officer will provide Secretariat services to the member Secretary for meetings of the committee and other related work.
- 6. The headquarters of the district concerned will be the headquarters of the committee.
- 7. No TA/DA will be given to the non-official members.
- 8. The term of the Committee will depend upon satisfaction of the Government.

#### III. This will supersede the Notification bearing No. 3/45/09RC-6/174, dated 8.1.2010.

#### Chandigarh Dated:19 May, 2017

R. Venkat Ratnam, IAS, Principal Secretary to Government of Punjab, Department of Welfare of Scheduled Castes, Backward Classes and Minorities

Endst. No. S.C.S.P.-9/2017/2611

A copy is forwarded to the Private Secretary/ Minister for Welfare of Scheduled Castes, Backward Classes and Minorities, Punjab for kind information of Hon'ble Minister for Welfare of Scheduled Castes, Backward Classes and Minorities, Punjab.

#### Director (SCSP)-Cum- Joint Secretary

Endst. No. S.C.S.P.-9/2017/2612

A copy is forwarded to the Private Secretary/ Principal Secretary, Welfare of Scheduled Castes, Backward Classes and Minorities, Punjab for kind information of Hon'ble Principal Secretary, Welfare of Scheduled Castes, Backward Classes and Minorities, Punjab.

#### Director (SCSP)-Cum- Joint Secretary

Dated: 22-05-2017

Dated: 22-05-2017

#### Endst. No. S.C.S.P.-9/2017/2613-3006

#### Dated: 22-05-2017

A copy is forwarded to all the concerned for information and further action as given below:-

- 1. All the Chairpersons, District Planning Committees in the State.
- 2. All the Deputy Commissioners in the State.
- 3. All the Members of Punjab Vidhan Sabha of concerned district.
- 4. All the heads of the departments concerned with SCSP.
- 5. Chairpersons of all the Zila Prishads in the State.
- 6. Mayors of all the Municipal Corporations in the State.
- 7. Presidents of all the Local Bodies in the districts.
- 8. All the Deputy Economic & Statistical Advisors in the State.
- 9. All the District Welfare Officers in the State.
- 10. All the Additional Deputy Commissioners (Dev.) in the State.

#### **Director (SCSP)-Cum-Joint Secretary**

Copy to:

- 1. PA/Director-cum-Joint Secretary
- 2. All Deputy Director, SCSP.

#### Annexure-E

#### Government of Punjab Department of Welfare of Scheduled Castes, Backward Classes & Minorities (Directorate of Scheduled Castes Sub Plan)

#### Notification

No. S.C.S.P.-27/2017/2435, dated 16<sup>th</sup> May 2017: The Governor of Punjab is pleased to constitute Block level vigilance and Monitoring Committee in each Block to monitor and review the schemes being implemented under Scheduled Caste Sub Plan (SCSP) and Special Central Assistance (SCA) programme. The composition of the committee will be as under:-

1.	Sub Divisional Magistrate	Chairman
2.	Block Development and Panchayat Officer	Member
3.	Tehsildar Concerned	Member
4.	Deputy Superintendent of Police concerned	Member
5.	Block level S.D.O of Powercom.	Member
6.	Child Development & Project officer	Member
7.	Senior Medical Officer Concerned	Member
8.	All Members of Block Samiti	Members
9.	Five SC non official members to be nominated by the	Members
	Government out of which at least one shall be a woman	
	member. The term of these members will be two years.	
10.	Tehsil Welfare Officer	Member Secretary

#### II. Terms and conditions of the Committee

- 1. The Committee will monitor and review the schemes being implemented at Tehsil/Block level under Scheduled Castes Sub Plan (SCSP) and Special Central Assistance (SCA) programme.
- 2. On the basis of review the committee will make firm suggestions for bringing about improvement in the Implementation of schemes/ programmes for the Welfare of SCs.
- 3. The meeting of the will be held after every quarter.
- 4. No TA/DA will be given to the non-official members.
- 5. The term of the Committee will depend upon the satisfaction of the Government.

 The Committee will send the progress report on the implementation of SCSP schemes and SCA programme at the Block level to the concerned Deputy Commissioner and Director-cum-Joint Secretary, Scheduled Castes Sub Plan (SCSP).

#### III. This will supersede the Notification bearing No.SCSP-3/2013/3993, dated 9.9.2013.

#### Chandigarh R. Venkat Ratnam, IAS, Dated:12May2017 Principal Secretary to Government of Punjab, Department of Welfare of Scheduled Castes, Backward Classes and Minorities

Endst. No. S.C.S.P.-27/2017/2436-2479

Dated: 16-05-2017

A copy of the above is forwarded to followings for kind information and for necessary further action.

- 1. All the Deputy Commissioners in the State.
- 2. All the Additional Deputy Commissioners (Development) in the State.

#### **Director (SCSP)-Cum- Joint Secretary**

Endst. No. S.C.S.P.-27/2017/2480-2552

Dated: 16-05-2017

A copy is forwarded to the followings for information and further action as given

below:-

- 1. All the Sub Divisional Magistrates in the States- through Deputy Commissioners.
- 2. All the Block Development & Panchayat Officers in the State- through Director, Rural Development & Panchayat, Punjab, S.A.S Nagar.
- 3. All the Tehsildars in the State- through Deputy Commissioners.
- 4. All the DSPs in the State- through Senior Superintendent of Police.
- 5. All the Block Level Sub Divisional Engineers of PSPCL- through Chairman–Cum-Managing Director Powercom, Patiala.
- 6. All the Child Development & Project Officers (CDPO) in the State- through Director, Social Security, Women & Child Department, Punjab, Chandigarh.

- 7. All the Senior Medical Officers in the State- through Director Health Service, Punjab, Chandigarh.
- 8. All the Members of Block Samities in the State- through Director, Rural Development & Panchayat, Punjab, S.A.S Nagar.
- 9. All the Tehsil Welfare Officers in the State- through Director, Scheduled Castes, Backward Classes and Minorities, Punjab, Chandigarh.

Director (SCSP)-Cum- Joint Secretary

Copy to:

- 1. PA/Director-cum-joint Secretary
- 2. All Deputy Director, SCSP.

#### Annexure-F

#### Extract from the guidelines of Ministry of Finance sent to all Chief Secretaries of the States vide No.F.1(16)B(AC)/2011 dated 23.8.2016

#### "Earmarking of funds for Scheduled Castes Sub Plan (SCSP) and Tribal Sub Plan (TSP)

The present system of earmarking of funds for the Scheduled Castes and the Scheduled 66. Tribes viz. Tribal Sub Plan (TSP) and Scheduled Castes Sub Plan (SCSP) is done on the basis of allocation of a certain percentage of Plan allocation of Ministries/Departments. The percentage allocation by different Ministries/departments for TSP/SCSP is as per earmarking decided by the erstwhile Planning Commission and is further distributed amongst the various plan schemes implemented by the Ministry. The percentage earmarking of SCSP/TSP so allocated varies from Ministry to Ministry keeping in view the scope of their schemes and their role in such social interventions. Certain Departments, such as Department of Space, where expenditure can't be attributed to an individual were totally excluded from SC/ST provisions. With the removal of distinction between plan and non-plan, the allocation for SCSP/TSP will need to be based as a percentage of total schemes allocations, including both plan and non-plan provisions (for both Central sector and centrally sponsored schemes in the case of the Centre and similarly for both centrally sponsored schemes and state government schemes at the level of the State Governments). The present percentage allocation to different Ministries /Departments was done by the erstwhile Planning Commission in a manner that ensured earmarking in proportion to the ratio of the Scheduled Caste and Scheduled Tribe populations, while ensuring overall 22.5 percent of the plan allocation (15% for Scheduled Castes and 7.5% for Scheduled Tribes).

67. In this regard, doubts have been raised by some State Governments and Financial Advisers that with the merger of plan and non-plan allocations, the quantum of allocation for schemes will be higher in those cases where non-plan provisions also form part of a scheme or in case where separate non-plan schemes are in existence. To take care of such potential imbalance and ameliorate the problem of unrealistic earmarking of funds for SCSP/TSP, the following are suggested:-

- (i) SCSP/TSP is the key instrumentality for ensuring adequate public outlays for SCs/STs. Hence, while giving flexibility Ministries/ Departments to classify scheme outlays as Scheduled Caste Component/Tribal component, it would also be clearly mandated that the percentage share of SC/ST components of scheme allocations in the Ministry/ Department's budgetary outlay should not be lower than the level provisioned in Budget estimates of 2015-16 and 2016-17 (average of absolute level of expenditures on SC/ST to the total plan allocation at BE stage) would be considered.
- (ii) The exclusion of demands related to complete Ministry/ Department, or specific schemes, therein from such mandatory provision would be specifically spelt out by Ministry of Finance. A suggested list of such excluded Ministries/Departments based on nature of their operations and the scope of their interventions for SC and STs could be Atomic Energy, Civil Aviation, Coal, Communications & IT. Corporate Affairs, Defence, Earth Sciences, External Affairs, Finance, Heavy Industry & Public Enterprises, Information & Broadcasting, Mines, New & Renewable Energy, Personnel, Petroleum & Natural Gas, Power, Road Transport & Highways, Science & Technology, Shipping, Space, Statistics & Programme Implementation, Steel, Urban Development, Water Resources,

Railways, etc. Certain expenditures such as Establishment (earmarking taken care at recruitment stage itself), equity support, Finance Commission grants to States, etc, would also be excluded from SC/ST earmarking.

- (iii) For the existing schemes the concerned Governments may review the percentage allocation for each Ministry/Department. The percentage earmarking for the allocation for each Ministry/Department may be worked out considering the scope of each of their schemes for such earmarking. For the Centre, the existing arrangement of Ministry/Department wise SC/ST allocations along with the specific percentage allocation as well as those exempted from such mandatory earmarking will be reviewed keeping in view the trends/changes in allocations post the winding up of the Planning Commission.
- (iv) The SC/ST allocation would be essentially confined to Central sector and CSS. With the removal of distinction between Plan and Non Plan, the allocation for SCSP/TSP will need to be based as a certain % of scheme allocations in the identified Demands for Grants With non plan component inflating the denominator, the actual SC/ST earmarking would need to equal atleast average of absolute level of expenditures on SC/ST to the total Plan allocation at BE stage in those years;
- (v) After deciding the list of exclusions allocations for SC/ST components will be earmarked from the eligible provisions on central sector schemes and centrally sponsored schemes. The 2016-17 ratio of expenditure for SC/ST as % total scheme expenditure would be maintained, if not increased further on immediate basis to make it at least 22.5% of the total provisions.

State Governments will, as per their practice, be free, subject to NITI advice in para 68 below, to devise their own norms for earmarking, the fund for SC and ST components, subject to compliance with Centre's directives/allocations in case of centrally sponsored schemes."

68. NITI has further suggested to take note of the following while finalizing the guidelines on earmarking of funds for the SC/ST:

While finalizing the guidelines for earmarking of funds for the SC/ST, NITI has suggested that the following may be taken into account by both Centre and the states.

- Need to create a facilitation mechanism/ administrative structure for the identified nodal Ministry/Department which would be entrusted with the task of monitoring the SCSP and TSP;
- Either the Finance Department or the Departments dealing with the Welfare of the Scheduled Castes and Scheduled Tribes may be the nodal agency for monitoring of SCSP/TSP at the State/UT level;
- (iii) Appropriate instructions be issued to States/UTs to reflect budgetary provisions in the State budgets of various Departments with provision for collating such provisions as an aggregate;
- (iv) Instructions be issued to Central Ministries/states to follow the prescribed reporting systems and collation of such information from all sources at one single control/responsibility point. Instructions should also include following of the guidelines issued by the erstwhile Planning Commission/NITI Aayog regarding formulation and implementation of sub-plans.
- (v) An e-Governance system be in place for reporting and monitoring system (both in terms of financial expenditure and outcomes)"

#### Annexure-G

#### GOVERNMENT OF PUNJAB DEPARTMENT OF WELFARE (WELFARE CELL NON-PLAN)

#### Notification

#### Chandigarh, dated 15 May, 2015

No.3/40/15-WC2/615 The Governor of Punjab is pleased to constitute 'District Level Scrutiny Committee' in each district for scrutinising the proposals received from Non-Government Organisations for socio-economic and educational development of Scheduled Castes before sending the same to Director, Welfare of Scheduled Castes and Backward Classes and Director Scheduled Castes Sub Plan:-

1	Additional Deputy Commissioner (Dev.) of the concerned district.	Chairperson
2	District head of the concerned department.	Member
3	Mother NGO of the district/SOSVA	Member
4	NGO (whose proposal is to be considered).	Member
5	District Welfare Officer	Member Secretary

The terms and references of the committee:-

- I. District Welfare Officer of the concerned district, being Member Secretary of the committee, will present the proposals to the committee received from the Non-Government Organisations concerned with the welfare of SCs.
- II. The concerned Member Secretary (District Welfare Officer) will ensure that the committee meets four times in a year (once in each quarter).
- III. In case any spot verification is required, Chairman of the committee will constitute a Sub Committee consisting of any two members of the committee. No single member of the committee will make any verification.
- IV. The committee, after scrutinizing the proposal received from Non-Government Organisations, will recommend the proposals for the scheme implemented by Ministry of Social Justice & Empowerment, Govt. of India to Directorate of Welfare of SCs & BCs and for the proposals relating to Special Central Assistance to Directorate of Scheduled Castes Sub Plan.
- V. The term of the committee will depend upon satisfaction of the Govt.

Dated 15 May, 2015 Place: Chandigarh. Seema Jain, IAS Secretary to Govt. of Punjab Department of Welfare SCs & BCs.

163

Dated:15 May, 2015

Dated: 15 May, 2015

A copy of the above is forwarded to Director Welfare of SCs & BCs Punjab, Chandigarh for information and necessary action.

**Special Secretary, Welfare** Dated: 15 May, 2015 No.3/40/15-WC2/619 A copy of the above is forwarded to Director Scheduled Castes Sub Plan,

Punjab, Chandigarh for information and necessary action.

No.3/40/15-WC2/620 Dated: 15 May, 2015 A copy of the above is forwarded to all the District Welfare Officers of the State for information and necessary action.

No.3/40/15-WC2/620-A Dated: 15 May, 2015 A copy of the above is forwarded to all the Additional Deputy Commissioners

(Dev) of the State for information and necessary action.

Sd/-**Special Secretary, Welfare** 

Sd/-

information of Hon'ble Secretary Welfare. Sd/-Special Secretary, Welfare No.3/40/15-WC2/618

Sd/-Special Secretary, Welfare No.3/40/15-WC2/617 Dated:15 May, 2015 A copy of the above is forwarded to Private Secretary/Secretary Welfare for

#### A copy of the above is forwarded to Private Secretary/Welfare Minister for information of Hon'ble Welfare Minister.

No.3/40/15-WC2/616

Sd/-

### **Special Secretary, Welfare**

Sd/-

**Special Secretary, Welfare** 

#### Annexure-H

#### Government of Punjab Department of Welfare (Directorate of Scheduled Castes Sub Plan)

#### То

- 1. Chief Secretary, Punjab.
- 2. All Additional Chief Secretaries/Financial Commissioners/ Principal Secretaries/Administrative Secretaries to Govt. of Punjab
- 3. Commissioners of Divisions.
- 4. All Heads of Departments.
- 5. All Managing Directors/Executive Directors/Secretaries of Boards/Corporations/Organisations.
- 6. Registrar, Punjab and Haryana High Court.
- 7. All Deputy Commissioners.
- 8. All Additional Deputy Commissioners (Dev.).
- 9. All Sub Divisional Magistrates.

Memo No: DD3 (SCA)/137/ 2015/5311 Dated: 8<sup>th</sup> October, 2015

# Subject:- Revision of income limit for SC beneficiaries living below the poverty line from today- Notification of new income limits for rural/urban areas.

Please refer to the subject cited above.

2. As you are aware that Special Central Assistance (SCA) to Scheduled Castes Sub Plan (100% grant) is given to the Scheduled Castes families living below the poverty line so that they are able to cross the poverty line. At present, the SC BPL families under Special Central Assistance programme are selected out of the BPL lists prepared by the Department of Rural Development & Panchayats and State Urban Development Authority in the years 2002 and 2004, respectively. These BPL lists, prepared long time back, have almost exhausted and it has become difficult to find out SC BPL families as most of SC families included in these lists have already taken the benefit of SCA under one scheme or the other.

3. On the request of the Govt. of Gujrat, Ministry of Social Justice & Empowerment (Department of Social Justice & Empowerment), Govt. of India vide its letter No:12014-39/1999-SCD-IV dated 30.7.2015 has advised the States of Gujrat, Bihar and Jharkhand to decide the income ceiling for BPL for their bankable and non-bankable schemes as per poverty estimates revised periodically by the NITI Aayog (formerly Planning Commission).

4. On the basis of above advice, Punjab Govt. has decided to revise the income limit for SC BPL families as per the poverty estimates (per capita income) released by NITI Aayog for the State of Punjab in June, 2014. On the basis of per capita income estimates of NITI Aayog, the annual income limit for the SC BPL families living in the rural areas of Punjab works out to Rs. 67,649/- and for urban areas, it works out to Rs. 88,756/-.

5. In view of the above decision, it is requested that from today onwards, to provide the benefit of Special Central Assistance, the selection of SC BPL families may be done on the basis of the above mentioned annual income limits, decided by the State Govt. both for rural and urban areas. To say that, from today onwards, the annual limit of SC BPL families stands revised and for all the concerned schemes being run by various Departments/Organizations of Punjab Govt., this limit is prescribed in Punjab State. A self declaration may be obtained from the beneficiary as proof of his/her annual family income.

6. This issues with the approval of the Hon'ble Welfare Minister, Punjab.

#### Kirpa Shankar Saroj, IAS, Secretary Welfare

Endst. No: DD3 (SCA)/137/ 2015/5312

A copy is forwarded to Sh. B.L. Meena, IAS, Joint Secretary to Govt. of India, Ministry of Social Justice & Empowerment with reference to their letter No. 12014-39/1999-SCD-IV dated 30.7.2015 written to the Govt. of Gujrat, Bihar and Jharkhand and in continuation of this office Memo No. SCSP (SCA)/DD3-16(iv)/2015/5197 dated 26.9.2015.

sd/--

#### Secretary Welfare

Endst. No: DD3 (SCA)/137/ 2015/ 5313

Dated: 8.10.2015

Dated: 8.10.2015

A copy is forwarded to the Convener, State Level Bankers Committee (SLBC), Lead Bank (Punjab National Bank) Sector-17, Chandigarh for information and necessary action.

sd/--

#### Secretary Welfare

Endst. No: DD3 (SCA)/137/ 2015/ 5314

A copy is forwarded to the Chief General Manager, NABARD, Sector-34-A, Chandigarh for information and necessary action.

sd/--Secretary Welfare

S Joint Secret

Dated: 8.10.2015

Endst. No: DD3 (SCA)/137/ 2015/ 5315

A copy is forwarded to the Member Secretary, Punjab State Legal Services Authority, Sector-17, Chandigarh for information and necessary action.

Endst. No: DD3 (SCA)/137/ 2015/ 5316 Dated: 8.10.2015

A copy is forwarded to the Chairman, Punjab State Commission for Scheduled Castes, Punjab for information.

Endst. No: DD3 (SCA)/137/ 2015/ 5317

A copy is forwarded to Principal Secretary to Chief Minister, Punjab for the kind information of Hon'ble Chief Minister, Punjab.

sd/--**Secretary Welfare** 

Secretary Welfare

Endst. No: DD3 (SCA)/137/ 2015/ 5318

A copy is forwarded to PS/Welfare Minister, Punjab for the kind information of Hon'ble Welfare Minister, Punjab.

sd/--Secretary Welfare

sd/--

Dated: 8.10.2015

sd/--Secretary Welfare

Dated: 8.10.2015

Dated: 8.10.2015

Annexure - I

#### Government of Punjab Department of Welfare (Directorate of Scheduled Castes Sub Plan)

То

- 1. All the Heads of Department.
- 2. All Additional Deputy Commissioners (Development).
- 3. All District Welfare Officers.

Memo No: D.D.3(SCA)/137/2015/6439 Dated: 30<sup>th</sup> December, 2015

## Sub:- Regarding income limit of families of beneficiaries covered under training schemes implemented under Special Central Assistance.

Refer to this department Memo No. D.D.3(SCA)/137/2015/5311 dated 8.10.2015 on the subject cited above.

2. Vide letter under reference annual income limit of Scheduled Castes families living below the poverty line covered under Special Central Assistance schemes was revised to Rs. 67,649/- for rural areas and Rs. 88,756/- for urban areas. Now it has been decided by the Welfare Department that under the training schemes implemented with Special Central Assistance, if the beneficiaries are not available as per above income limits, admission may be given to those candidates whose annual family income is upto Rs. 2.50 lac. Therefore, after giving admission to the BPL SC candidates with new income limits on 1<sup>st</sup> preference basis under training programmes of Special Central Assistance, if the seats remain vacant then those candidates may be considered for admission whose annual family income is upto Rs. 2.50 lac. This relaxation will not be applicable on the subsidy schemes under SCA.

3. This issues with the approval of the Hon'ble Welfare Minister, Punjab.

sd/--

#### Director (SCSP)-cum-Joint Secretary

Endst. No: D.D.3(SCA)/137/2015/6440

Dated: 30<sup>th</sup> December, 2015

A copy of the above is forwarded to all the Additional Chief Secretaries/Financial Commissioners/Principal Secretaries/Administrative Secretaries for information and necessary action.

sd/--

#### **Director (SCSP)-cum-Joint Secretary**

Endst. No: D.D.3(SCA)/137/2015/6441 Dated: 30<sup>th</sup> December, 2015 A copy of the above is forwarded to PS/Welfare Minister for kind information of Hon'ble Welfare Minister, Punjab.

sd/--

#### **Director (SCSP)-cum-Joint Secretary**

Endst. No: D.D.3(SCA)/137/2015/6442 Dated: 30<sup>th</sup> December, 2015 A copy of the above is forwarded to PS/Secretary Welfare for kind information of Hon'ble Secretary Welfare.

sd/--

**Director (SCSP)-cum-Joint Secretary**